### MARITIME REPORTER ENGINEERING NEWS



The Supertanker Richard Maersk— Fifth 285,000-Dwt Vessel Delivered By Odense Steel Shipyard In 1972

(SEE PAGE 7)

**JANUARY 1, 1973** 

### "If at first you don't succeed..."

Rear Admiral Robert E. Peary is assuredly not the man who coined the phrase. "If at first you don't succeed, try, try again."

But few men ever applied the axiom with greater determination or under more frustrating circumstances.

It was in 1898 that the great explorer first set out to find the North Pole on his ship the "Windward." He was gone for four years, endured enormous hardships, but could get no closer than 390 miles of the Pole.

This was the farthest north anyone had ever gone in the Arctic but coming close was no comfort to a man of Peary's determination.

In 1905, he set out again, this time on the "Roosevelt," a ship specially built for the voyage.

Result? A new "farthest north" record, this time within 200 miles of the Pole, But once more, the elements forced him to turn back.

Then, in 1908, he set sail again on the "Roosevelt," which had proved itself to be a great ship. This time he made it. On April 6, 1909. Peary, with four Eskimos and a Negro manservant, stood on the exact location of the Pole.

But when he returned he was greeted with little enthusiasm since another American explorer, Frederick A. Cook, claimed to have reached the Pole a year earlier.

However, the Congress of the United States, after investigating Cook's claim, found it fraudulent and gave to Peary the credit he deserved.

Today. Admiral Robert E. Peary is recognized not only as the first man to reach the North Pole. but as one of America's greatest, and most important, explorers.

His achievements were many and his honors were great.



# Round-the-clock competence



McAllister Brothers, Inc. Towing and transportation. 17 Battery Place, New York, N.Y. 10004. (212) 269-3200. Serving the ports of New York, Norfolk, Philadelphia, and San Juan. McAllister =



### THREE is no crowd at LOCKHEED...

### THREE is your lucky number!

THREE drydocks to 18,000 tons. THREE quarters of a century of experience. THREE shifts with many third generation craftsmen.

We can drydock you or berth you for topside, bottom or inside repairs. Just call Bob Forbell, manager of ship repair. He will take care of you in a trice.

CONSTRUCTION COMPANY

2929 16th AVE. S.W., SEATTLE, WASH. 98134 PHONE 206-623-2072 • CABLE LOCKSHIP IN NEW YORK: LOCKHEED, 420 Chrysler Bldg., 405 Lexington Ave., N.Y., N.Y., 10017 Phone 212-697-7170

3 floating drydocks to 18,000 tons Shipways to 100 x 700 feet . Piers to 1,100 feet

### **Houston Firm Secures** Title XI Commitment For Four Barge Rigs

A 20-year, \$5 million financing commitment, subject to approval by the Maritime Administration, has been secured by Crutcher Resources Corporation, Houston, Texas, for a subsidiary, Mallard Well Services, Inc.

The financing, under Title XI of the Merchant Marine Act, is for the addition of four new barge rigs for Mallard. Three of the rigs, scheduld for completion before September of this year, will each have a workover capability of 20,000 feet.

### Spain's Shipbuilding Shows Six Percent Production Increase

The Spanish shipbuilding industry delivered a total of 637,954 gross registered tons in the first nine months of 1972, a 6 percent production increase on the same period for 1971.

But, according to the Associa-tion of Spanish Shipbuilders, the only new orders that were booked in the nine-month period were for 81 fishing vessels with a total of 28,749 gross tons and 28 merchant vessels totaling 208,000 gross tons. On October 1, 1972, the order book had shortened by 9 percent on the 1971 figure to 397 ships with a total of 2.4-million gross tons ordered by foreign buyers.

These orders should keep the Spanish shipbuilding industry busy for the next three or four years and in addition, negotiations are under way to book Russian orders under the recently signed trade agreement.

### Philadelphia Port Directory Available

The 1972-73 edition of The Philadelphia Maritime Exchange Port Directory is now available according to an announcement from the pub-

The directory contains over 1,500 listings representing the full range of facilities, services and organizations associated with the administration and operation of the Ports of Philadelphia.

Copies of the new Port Directory can be purchased directly from the office of The Philadelphia Maritime Exchange, Bourse Building, Philadelphia, Pa. 19106, at a cost of \$1.50 each. Mail orders will be filled based on a cost of \$1.90 per copy.



Looking for A Shipyard You Can Depend On?

**End Your Search At** 

### BLUDWORTH

Complete Design, Construction and Repair **Brady Island** — Cypress Street

Houston, Texas 77012

**BOX 5426** 

(713) 928-5051



REGIONAL SERVICE CENTERS: STAL-LAVAL, INC. 452 Glenmeade Court Gretna, Louisiana 70053 (504) 361-0305

Dahl-Beck Electric Co. 580 Howard Street San Francisco, Calif. 94105 (415) 392-5214

Titan offers semi-Self-Cleaning or fully automatic Self-Cleaning units.

- No Manual Cleaning
- Simplicity of
- Operation Reliable in Service · Minimum of

Maintenance

STAL-LAVAL No. 400 Executive Blvd. Elmsford, N.Y. 10523 phone: (914) 592-4710



### MARITIME ENGINEERING NEWS

Volume 35

107 EAST 31st STREET **NEW YORK, N. Y. 10016** 

MUrray Hill 9-3266, 3267, 3268, 3269

ESTABLISHED 1939

Maritime Reporter/Engineering News is published the 1st and 15th of each month by Maritime Activity Reports, Inc., with executive, advertising and editorial offices at 107 East 31st Street, New York, N.Y. 10016; publishing office at 41 First Street, Hoboken, New Jersey 07030

> Controlled Circulation postage paid at Hoboken, New Jersey 07030



**Business Publications** Audit of Circulation, Inc.

# Hongkong

Dockyards



**Getting Together** 

Two dockyards with a single purpose—to serve you better. By combining their ship repair facilities into one new company, the two major Hongkong dockyards, Taikoo Dockyard & Engineering Co. of Hongkong Ltd. and Hongkong & Whampoa Dock Co. Ltd., are in a strong position to serve you better.

Experienced management, a skilled workforce and excellent facilities are at your disposal. The only detectable differences will be an increase in efficiency, a streamlining of procedures, a greater flexibility in facilities and an even stronger determination to give you the best value for money when your ships repair with us.

You knew us before as Taikoo and Whampoa. Know us now as the company with a total of over 200 years in the ship repair business. Know us as United.

Mr R. M. Catharine Jr. Jackson Marine Corpn: 11 Broadway, New York, N. Y. 10004. Phone: 212 944-6050, 212 943-7050. Telex: 423175, 62685. Cable: Jackmarine





- LST Mooring Line
- Polypropylene
- LST Work Boat Rope
   Polyethylene
- Super-8-Braid
- Nylon
- POLY-plus
- Dacron\*
- POLY-cron
- Manila

A complete line of quality ropes for every marine application, Sizes 3/16" diameter through 15" circumference. Tensile strengths one pound to over one half million pounds.

### **WALL ROPE WORKS**

Beverly, New Jersey 08010

Leadership in Rope Research and Development

\*DuPont polyester fiber

### Lindo Shipyard In Denmark Delivers Five 285,000-Dwt Supertankers In 1972



This broadside shows the Richard Maersk at the outfitting dock at the Lindo Shipyard.

When the 285,000-dwt Richard Maersk was recently taken over by her owners, the A.P. Moller Shipping Companies in Copenhagen, it marked the fifth supertanker of this size to be delivered in 1972 by the Lindo yard of Odense Steel

Shipyard Ltd.

The Lindo yard has additional orders for seven tankers of 285,-000-dwt and 11 in the 310,000-dwt class. The Richard Maersk, second of a three-ship series for the A.P. Moller interests, has the following main characteristics: length overall, 1,139 feet 1½ inches; breadth, 170 feet; depth, 93 feet 3 inches; draft, 72 feet 11¼ inches; capacity of cargo tanks, 12,490,000 cubic feet; propulsion machinery, 32,450 shp, and speed, 15.25 knots.

The keel for this vessel was laid July 3, 1972, floating took place September 29, and delivery was made a little more than four months after keel-laying.

The Richard Maersk was named by Miss Felicity McFadzean, daughter of F.S. McFadzean, chairman of Shell Tankers and Trading Company, in ceremonies at the Lindo yard.

Among those attending were the British Ambassador to Denmark, the chairman of Danish Shell, representatives from Lloyd's and business associates of the Shell organization. The owners were represented by Maersk Mc-Kinney Moller, who is also chairman of the Odense Steel Shipyard Ltd. The yard was represented by Erik Quistgaard, managing director.

The vessel is chartered by Shell and will go the route North Europe, South of Capetown to the Persian Gulf.



Pictured during the naming ceremony are, left to right: Maersk Mc-Kinney Moller, who represented the owners and is also chairman of Odense Steel Shipyard Ltd.; Miss Felicity McFadzean, sponsor; Mrs. Maersk Mc-Kinney Moller, and F.S. McFadzean, chairman of Shell Tankers and Trading Co.

### Alabama Dry Dock To Build \$17-Million Vessel For Diamond M

The Maritime Administration has approved in principle a request by Diamond M Drilling Co., Houston, Texas, for construction loan and mortgage insurance to assist in financing the building of a semisubmersible drilling vessel.

constructed by Dry Dock & Shipbuilding Co., Mobile, Ala., at an estimated cost of about \$17 million, the vessel is to be used worldwide, except for the winter season in the North Sea and the Gulf of Alaska.

### Patton Named As First American Director On Cunard Board

Richard B. Patton, president of Cunard Line Ltd. in North America, who has been named director of commercial operations worldwide for Cunard, is the first American to serve as a director on the 132-year-old Cunard board.

Announcement has been made by The Trafalgar House Group that Mr. Patton has been appointed to both the board of directors of the Cunard Steam Ship Co. Ltd., and to the Cunard-Trafalgar Hotels

### Aeronca, Inc. Receives \$3-Million Subcontract From Litton Industries

A subcontract for approximately \$3 million has been received by Aeronca, Inc., Middletown, Ohio, from Litton Industries' Ingalls Shipbuilding Division for nonstructural bulkhead panels and doors on five U.S. Navy general purpose amphibious assault (LHA) ships. This was announced by Roy J. Benecchi, Aeronca Aerospace Group president.

Aeronca production deliveries are scheduled to begin next month and continue into early 1974. The bulkheads and doors for the LHAs will be made of bonded aluminum honeycomb sandwich panels, faced with vinyl covering of various col-

ors and patterns.

In the initial phase of the program, Aeronca honeycomb panels were subjected to comprehensive testing for critical performance and safety requirements. In addition to improved installations procedures, the Aeronca honeycomb panels provide substantial economies in maintenance manhours, and improved working and living areas aboard ship. Mr. Benecchi said the Ingalls concept for the LHAs includes color harmonized bulkheads, doors and furnishings for crew living quarters.

Aeronca's extensive experience in the design and fabrication of honeycomb sandwich structure has provided an entry into an exciting new application of those materials for shipboard use," Mr. Benecchi stated. "Bonded panels are being considered for use in several other marine programs, and we expect considerable growth of this

product line."

### OSG Orders Three Tankers From Hitachi

Overseas Shipholding Group, Inc. (OSG), New York, N.Y., has announced that it has placed orders with Hitachi Shipbuilding & Engineering Co. Ltd. of Japan for the construction of a 262,500-deadweightton tanker, and two 80,000-deadweight-ton tankers, for delivery in 1975. The 262,500-dwt tanker will be 50 percent owned by OSG.

The company also announced that it has purchased a 76,100-dwt bulk carrier built in 1967, and a 74,750dwt tanker built in 1965. Both vessels will enter service under charters upon delivery. These two acquisitions and the recent delivery of a new 25,650-dwt geared bulk carrier will raise OSG's operating fleet to 34 bulk carriers and tankers, aggregating in excess of 1.5 million deadweight tons.

By year end 1975, when the last of 15 new ships now on order is scheduled to be delivered, OSG's fleet will total 4 million deadweight tons including six 50 percent owned and two 60 percent owned vessels. Approximately half of the more than 2.4 million deadweight tons on order has already been chartered for periods of 10 years or more.

### Joseph Ingham Named General Manager Beth-Baltimore Yards



Joseph D. Ingham

The promotion of Joseph D. Ingham to general manager of Bethlehem Steel Corporation's Baltimore ship repair and conversion yards was announced in Bethlehem, Pa., by Walter F. Williams, vice president, shipbuilding.

Mr. Ingham, who has been general manager of Bethlehem's Hoboken, N.J., shipyard, succeeds Walter E. Shade, who retired at the end of November after 31 years of service at the Baltimore yards.

Mr. Ingham previously served as assistant manager of the Baltimore yards from January 1, 1969, until his transfer to Hoboken in 1970. From mid-1963 through 1968, he was assistant manager of Bethle-hem's San Pedro, Calif., yard. A native of New York City, Mr.

Ingham has been with Bethlehem since mid-1941, when he joined the Hoboken yard as a draftsman. During World War II, he served nearly four years with the United States Coast Guard and later studied at Columbia University, graduating with a bachelor's degree in general science and a master's degree in industrial engineering.

After serving in the Coast Guard, where he attained the rank of lieutenant, senior grade, he worked in various capacities at the corporation's former Brooklyn 27th Street and Brooklyn 56th Street ship-yards. In May 1963, he was trans-ferred to the San Pedro yard as assistant to manager and little more than a month later was named assistant manager of that yard.

Mr. Ingham is a member of The Society of Naval Architects and Marine Engineers, the American Society of Naval Engineers, The Propeller Club and the Sparrows Point Engineers Club.

### MarAd Approves Aid For Construction Of Offshore Drilling Rig

The Maritime Administration has approved construction loan and mortgage insurance for the West-ern Co. of North America, Fort Worth, Texas, to help finance a new semisubmersible offshore drilling vessel.

The estimated cost of the vessel is \$21,235,000, and no builder has been named as yet. The semisubmersible will be used in North Sea operations.

### Fred W. O'Green Named President Litton Industries

Fred W. O'Green has been named president and chief operating officer of Litton Industries. The announcement was made by Charles B. Thornton, chairman of the board and chief executive officer of Lit-

Mr. O'Green, who is a director of Litton, has been an executive vice president with responsibility

for navigation and control systems, communications and electronic data systems, marine engineering and production and electronic components.

He succeeds Roy L. Ash, who resigned December 9 to join the staff of President Richard Nixon as assistant to the President and director of the Office of Management and Budget.

In announcing the new Litton president, Mr. Thornton said: "Fred O'Green brings to the job a

proven record of over 20 years of broad operating management experience, more than half of which has been at Litton in division and group management positions with increasing responsibility. We plan to work closely together as a team with the other members of Litton's senior executive management to build a bigger, stronger and more profitable operating company in the coming years."

Commenting on the appointment of Mr. Ash to President Nixon's staff, Mr. Thornton said: "Roy Ash's tremendous abilities will be missed at Litton, but one of his key contributions has been his participation in the development and training of a strong management team to carry on.



Fred W. O'Green

"Roy's brilliant talents will make a major contribution to the new Administration and the President's program. We at Litton wish him every success in his new responsi-

Mr. Thornton and Mr. Ash formed Litton Industries in 1953. Since then, it has grown from a small electronics company into a major diversified industrial corporation with annual sales of \$2.5 billion and major manufacturing facilities

in 32 countries of the world.

Mr. O'Green joined Litton in 1962 as general manager of the Guidance and Control Systems Division. He became division president two years later and assumed responsibility for the division's worldwide production and sales activities. He was elected a corporate vice president in 1965 and was named a senior vice president later the same year. He has been an executive vice president of Litton since 1967 and a member of the board of directors since 1968.

Prior to joining Litton in 1962, Mr. O'Green had been technical director of space programs and assistant general manager of Lockheed's Space Division. He was graduated from Iowa State University in 1943, with a bachelor of science degree in electrical engineering. He received a master of science degree in electrical engineering from the University of Maryland in 1949.

Mr. O'Green is a member of the American Institute of Aeronautics and Astronautics, Athenaeum (California Institute of Technology), University of Southern California Board of Councilors-School of Engineering, and the Newcomen Society of North America.

### Avondale Appoints **Edward Windstein VP**

According to J. Melton Garrett, executive vice president in charge of Avondale Shipyards' divisions, Edward Windstein has been appointed a vice president, as well as retaining his position as general manager of the Steel Sales Divi-

The Steel Sales Division specializes in the sale of steel and aluminum plates and shapes, and is one of Avondale Shipyards' eight divi-





### SAFE...

- · Exceeds 75 lbs.-per-sq.-ft. load rating. · Nonflammable all-metal construction. • Safety latch connections.
- No-lap end connectors.
  "Ship ladder" tread surface.
  Complete system with hand rail, mid rail and toe board available.

### TIME SAVING...

· Greater worker confidence; increased efficiency. · Only half the weight of wood — easier to carry; faster to set up and take down.

Offset connector hooks for fast, "either-end" hookup. • No time lost in maintenance or replacements.

### DURABLE...

· Heavy gauge heat-treated extruded aluminum alloy - lasts indefinitely; virtually unbreakable. • All metal - nothing to splinter,

For Complete Purchase and Rental Information, Call Collect...or Write Scaffold Board Sales...



### HOWMET CORPORATION

A MEMBER OF THE PECHINEY GROUP SOUTHERN EXTRUSIONS DIVISION

P.O. Box 40, Magnolia, Arkansas 71753, (501) 234-4260



### Two Companies File For Subsidy To Build Two LNG Tankers

In a joint project, Amoco International Oil Co., a subsidiary of Standard Oil of Indiana, and the Natural Gas Pipeline Co. of America, a subsidiary of Peoples' Gas Co., have filed an application with the Maritime Administration for subsidy to cover the construction of two liquefied natural gas (LNG) carriers to bring fuel from Trinidad to the United States Gulf Coast.

The ships are to be equipped with the first U.S.-developed LNG containment system.

Provision is made for the Government of Trinidad to participate in the ownership of the 125,000cubic-meter vessels, an unusual feature of the planned venture.

The spherical tank cryogenic containment system is one recently developed by the Chicago Bridge and Iron Co. French and Norwegian-developed systems have been used so far in existing LNG pro-

Newport News Shipbuilding & Dry Dock Co., which has three LNG carriers for El Paso Natural Gas Co. under contract now, will build the ships for an estimated \$97 million each. That is close to \$99.2 million average for the three El Paso vessels which will be equipped with Moss-Rosenberg spherical containment systems de-

veloped in Norway.

The two LNGs will be operated by new companies-LNG Carrier Company No. 1, and LNG Carrier Co. No. 2.

The participation for the Government of Trinidad in the 400 million cubic feet a day importing system is to be at that government's option and will be limited to 20 percent of the ownership of the vessels, the application said.

The importation will be from Lisas, Trinidad, to the U.S. Gulf.

The Federal Power Commission which must approve such projects, said it had not as yet received an application for the required authority.
The applicants said they esti-

mated a construction subsidy of "slightly more than 25 percent" of the contract price of the ships would be required.

The bid for subsidy for the two new LNGs raises to 26 the backlog of applications for this type vessel.

### MarAd Approves Prudential-Grace Lines' LASH Ship Sale Plan

The Maritime Administration has approved in principle a proposal by Prudential-Grace Lines in which that company will sell its five lighter-aboard-ship (LASH) vessels and bareboat charter the vessels back for operation. Under the proposal, a new wholly owned subsidiary, Prudential Lash Lines, Inc., will be formed to sell the ships to a trust formed by Chase Manhattan Bank N.A., and Marine Midland Bank-New York.

The Government agency said the sale price of the five vessels will amount to about \$99.2 million, with the new subsidiary assuming the outstanding Title XI mortgages of approximately \$40.4 million.

After the sale, the owner-trustee formed by the two banks will assume the Title XI mortgage, with Prudential Lash serving as the guarantor, and take title, subject to the assumption by a Chase subsidiary, of a \$26.8-million second fleet mortgage held by Prudential-Grace. Prudential Lash will charter the ships for 25 years, paying \$4.6 million in the first installment for all five vessels semiannually. The second payment will total \$6.4 million per year semiannually, be-ginning 5½ years after closing, the total charter figure coming to \$11 million per year.

### **New Exploration** Consulting Firm Formed In Houston

Exploration Associates International, a new firm which will offer management of exploration programs and consulting services to oil companies and independent of erators, has established offices in Houston, Texas.

Two seismic data processors and two geophysical consultants comprise the four principals in the new company.

# epair costs you below the

Haulouts cost money. Downtime costs money.

If your boat business takes you where there's often trouble below, you need a prop that can take it.

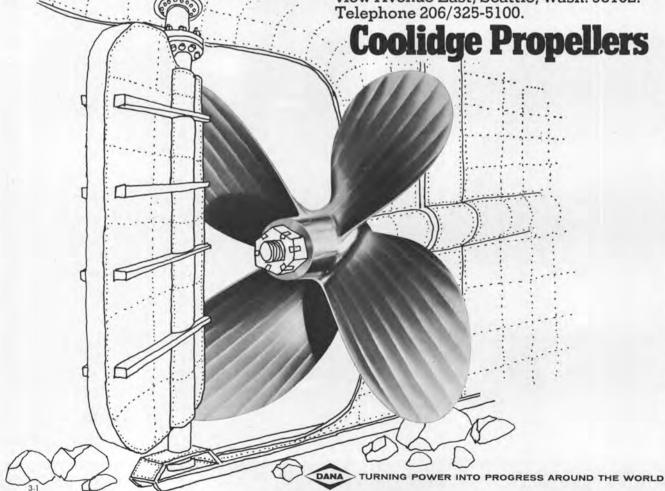
You need a Coolidge stainless steel prop. Because there's stainless — and there's Coolidge stainless. We use all electric furnaces to get a cleaner, stronger alloy. A steel that can really take it under water. Plus our 60-some years of know-how in the


business, to make you a better prop in every way. Custom-designed for your boat, your engine, your horsepower, the job you've got to do.

We make our stainless steel props in diameters up to 14-ft. In 3-, 4- and 5-blade models. (Cast steel or bronze also available through 13-ft. diameter.)

And we make them to last. No matter what kind of trouble you get them into.

Coolidge Propeller Company, 1608 Fairview Avenue East, Seattle, Wash. 98102. Telephone 206/325-5100.





Moran Towing & Transportation Co., Inc., One World Trade Center, Suite 5335, New York, N.Y. 10048

### Robert J. Blackwell Predicts Bright Future For U.S. Shipbuilding

Speaking at a recent Shipbuilders Council of America board of directors luncheon, Assistant Secretary of Commerce for Maritime Affairs Robert J. Blackwell predicted that "American Shipyards will have available through 1980 the largest, most sustained shipbuilding marketing opportunity since World War II."

Particularly, he sees increasing demand for bulk carriers, liquefied natural gas (LNG) ships, and very large crude carriers (VLCC) to handle U.S. energy and dry bulk

imports.

He said, in part: "In terms of oil tankers, we would require (by 1985) 112 vessels in the 80,000 deadweight ton range, plus 284 very large crude carriers (VLCC) in the 250,000 ton range. Additionally, 92 LNG carriers of 125,000 cubic meters capacity would be needed. To handle our dry bulk imports, 75 vessels of 120,000 deadweight tons also would be necessary.

"Whatever policies and programs that may emerge from the President's initiatives, I believe that large volumes of imported energy will be needed to augment domestic supplies well into the 1980s. Even if substantial increases of domestic energy supplies are brought on line over the next 10 or 15 years, their impact will be blunted by the fact that domestic consumption will have doubled within that same time frame. Accordingly, we see nearterm opportunities to build at least 30 LNG ships with a contract value of \$2.5 billion by 1980—and this may prove to be an overly conservative figure. . . .

"Within the next six months, we believe that another five LNG ships and two large OBOs will be contracted for under the (Nixon Maritime) program, and that our fleet of modern bulk carriers will continue to expand in the years ahead."

With regard to research and development, Secretary Blackwell had this to say: "As you know, President Nixon's maritime program called for an expansion and restructuring of MarAd's research and development program to put primary emphasis on the development of near-term technological advancements with high benefit to cost ratios. As compared to the \$3.5 million per year average expenditures by MarAd for non-nuclear R&D prior to the 1970 Act, we have allocated \$30 million for such purposes during the current year.

"Among the projects under way are several to improve shipbuilding productivity which are being conducted under cost-shared contracts

with major shipyards.

"Within the past two years, Mar-Ad has allocated \$8 million to such projects, and the shipyards have contributed, or earmarked, an additional \$4 million to these endeavors.

"A number of important projects, which hold the promise of particularly significant gains in shipyard productivity, are well under way in conjunction with member yards of the Shipbuilders Council.

"They are centered on a wide range of shipbuilding operations which account for a major share of the cost of constructing a ship. These projects involve the development of improved welding equipment and procedures, more efficient methods for the surface preparation and coating of steel plates and structures, adaptation of optical laser technology to shipyard erection methods, and other activities.

"We are gratified by the progress that is being made in carrying forward these projects. Within the next six months we expect to have much of the hardware and prototype equipment developed by these projects under test and evaluation.

"The improved productivity and

attendant cost savings that can evolve from these efforts is conservatively estimated to be in the tens of millions of dollars annually. And these are not one-time dividends, but should accrue for many years." Mr. Blackwell also mentioned that at least five ship-yards have adopted the Autokon computer system, developed in Norway, "that automates countless ship design and construction procedures."

# 9 out of 10 new U.S. ships are

Why this nearly unanimous reliance on ITT Mackay Marine? Our goal has been to furnish quality equipment priced within reach of all our traditional customers. And to provide service and installation in all major seaports. We have consistently met those goals.

The most advanced and versatile VHF/FM Radiotele-

The most advanced and versatile VHF/FM Radiotelephone System, Type 222, provides digital frequency control of all 55 international



Marine Radiotelephone VHF/FM Type 222

trol of all 55 international maritime VHF channels, including both simplex and duplex capability, and dual watch as standard equipment. Remote control from one to four locations is provided with simple installation. A practically indestructible power amplifier and current limited power supply protects the transceiver from damage due to any antenna abuses. Optional equipment includes electronic scanning of five public correspondence stations, selective ringer, auxiliary



3020A Receiver

receiver for compliance with U.S. bridge-to-bridge requirements, and more. A wide range of manufacturing accessories makes for easy installation aboard large and small ships.

Our new Synthesized Receiver Type 3020A is the world's leading digitally synthesized receiver. It equals the performance of receivers costing twice the price, and more. It is type approved as a main/reserve/SSB receiver in U.K., Germany, Norway, Holland and Canada.

KTMI Names Coleman General Manager Of New Korean Shipyard

Korea-Tacoma Marine Industries Ltd. (KTMI), an affiliate of Tacoma Boatbuilding Co. Inc., is rapidly proceeding on the con-struction of a new shipyard at Masan, Korea. The new facility is now past 35 percent completion stage and will be completed and in operation by April 30, 1973.

Joseph J. Ewing, executive committee chairman of Tacoma Boat and president of Associated Venture Capital Inc., parent firm, reported on the progress of the new Korean joint venture and also announced the election of the KTMI board of directors.

Mr. Ewing announced the appointment of John I. Coleman, recently active in business in Tokyo, Japan, as executive vice presidentgeneral manager of KTMI operations in Seoul.

Mr. Coleman was previously vice president-general manager of Recognition Equipment (Pacific) Ltd. based in Tokyo. From 1967 to 1970, he was chief financial officer for the PAC marine operations in the South Pacific-Southeast Asia area. PAC has its large new operating base in the Port of Tacoma Industrial Yard, with head office in Seattle, Wash.

Prior to joining PAC, Mr. Coleman served in management capacities for various international agencies and has a broad background in computer systems, foreign trade marketing and international finance. He speaks Japanese fluently, and has lived in the Orient for 18 years.



John I. Coleman

The following two groups of di-rectors of KTMI were elected at the Seoul meeting—AVC/Tacoma Boat directors: Joseph J. Ewing, AVC president and chairman of Tacoma Boat executive committee; Arnold J. Strom, executive vice president AVC and president of Tacoma Boat; Paul C. Vertrees, executive vice president, Tacoma Boat; John I. Coleman; Warren Shimeall, Tokyo law firm partner; Donald E. Vaughan, Tacoma Boat vice president, S.K. Kim, director of finance, Yong Chemical Co., a joint venture of Getty Oil, Skelly Oil, Swift & Co.

Korean directors are: J.N. Kim, brother of Prime Minister Kim Jong Pil; Adm. Y.K. Kim, Fourth Chief of Naval Operation, F. Adm. W. Sohn, First Chief of Naval Operations of the modern Korean Navy; Commodore K. Lee, formerly executive vice president of Korean Airlines and president of KTMI, Captain Kwan, director of shipyard operations, KTMI, and B. Hyen, director of finance, KTMI.


### Lufkin Industries Builds Record 12,000-Hp Gear For Fairbanks Morse

Lufkin Industries, Inc., Lufkin, Texas, has broken its own record for multiple engine applications with a 12,000-hp marine propulsion gear for a 28,000-dwt sugar ship that will ply the waters between Hawaii and the East and West

The Lufkin CSQ16222S marine gear was built for Fairbanks Morse Power Systems Division of Colt Industries, Inc., Beloit, Wis. It left the Lufkin manufacturing plant for delivery to Seattle, Wash.

Weighing more than 150,000 pounds, the CSQ16222S is driven by two 6,000-hp Colt-Pielstick diesel engines, with a single output of 12,000 hp. The huge unit will drive a power take-off with a demountable coupling from the starboard engine torque shaft through a stepup gear to a generator rated 450 kw AC at 1,200 rpm.

Lufkin Industries, Inc. is a manufacturer of marine and industrial gears, oil field pumping units, and truck trailers.



Omega is the first low-cost, worldwide navigation system for commercial shipping. With the Mackay Marine Omega Automatic Receiver Type 200, you will have accurate position 24 hours a day. It automatically tracks all stations being received. Synchronization is automatic, with a manual back-up system. The Type 200 is the only receiver which gives visual identification of transmitter stations for positive synchronization. This is important when the audio signal is not clearly distinguishable. Additional benefits include plug-in modules for ease of

maintenance, a built-in ship test system for rapid check-out, and the reliability of all solid-state design.

The most up-to-date Automatic Direction Finder, Type 4005A, permits bearings to be taken in less than 2 seconds, and positional fixes determined in a minute or less, with accuracy comparable to Loran over large distances.

Omega Receiver Type 200 It is an excellent method of primary navigation, or may be used as a check on Loran or other methods. No operation skills and training are necessary. The navigator clearly sets station frequency on the digital selector, and within 2 seconds a line of position is displayed on the large indicator. Advanced solid-state design permits quick servicing with most components mounted on plug-in circuit boards. All panel markings are back

**Automatic Radio Direction Finder** 4005A

lighted and a dimmer control is provided for setting light intensity to desired level. The direction finder is available with trunnion or rack mounting and can be secured to virtually any vertical or horizontal surface. For complete specifications and demonstrations, write or call: ITT Mackay Marine, 441 U.S. High-

27611. Telephone: (919) 828-4441

Mackay Marine

way 1, Elizabeth, New Jersey

Road, Raleigh, North Carolina

07202. Telephone: (201) 527-0300. Main office: 2912 Wake Forest



### Flat Membrane LNG Tanks

Plane-Surface Dual Semi-Membrane LNG Tanks Combine The Advantages Of The Membrane Tank And Pressure Vessel.

Katsuro Yamamoto\*

The basic concept for a flat membrane-type LNG tanker originated from experience gained by the Bridgestone Liquefied Gas Co., Ltd. in the construction of LPG and LEG tankers and shore tanks, under the firm's design.

The general concept of the system is shown in Figure 1. It consists of a dual-membrane tank, the inner semi-membrane being the primary tank and the outer semi-membrane forming the secondary barrier. Sandwiched between the two membranes is a buffer layer of plywood panels. The primary tank and secondary barrier are composed of flat walls, cylindrical edges and ball corners, and are enclosed in a load-bearing insulation structure.

The only point of fixation of the dual-membrane tank to the supporting structure is at the dome part of the tank. The rigid dome is supported by the ship's deck structure. There are several variations possible in this system, depending on the size and shape of the ship hold, i.e., the thickness of the membranes, radius of the cylinders and balls, type of load-bearing insulation structure, and the fabrication method of the tank.

As shown in Figure 2, if a primary tank is fabricated of 9% Ni steel plate to the same size at ambient temperature as that of the inside surface of the supporting structure and is enclosed in and supported by a load-bearing insulation structure, and when loaded with liquid at the same temperature, then all plane walls and bottom cylinders (hereinafter referred to as leaning parts) are kept in firm contact with the surface of the load-bearing in-

\*Mr. Yamamoto, senior managing director, Bridgestone Liquefied Gas Co. Ltd., Tokyo, Japan, presented the paper condensed here before the recent Third International Conference and Exhibition on Liquefied Natural Gas in Washington, D.C. sulation structure through the plywood buffer and the secondary barrier.

However, all vertical cylinders, top cylinders, and ball corners (hereinafter referred to as free parts) are freely self standing because of different radii of the primary tank, plywood buffer and secondary barrier.

When the above tank, which is sized at normal temperature, is cooled to a low temperature, it will shrink and a clearance will take place between the tank and the load-bearing insulation. If this tank is now containing a liquid at a low temperature, then the pressure of the load will distend the plane surface sides until they contact the rigid load-bearing insulation. Consequently, the free parts and the areas of the plane surface near the free parts will be subjected to bending stress as well as the normal hoop tension. Due to the fact that excess bending stress in the membrane will cause a fatigue fracture, it is most desirable to eliminate this stress.

Therefore, the primary tank is to be constructed to an over-size which is equal to the amount of thermal contraction. In this way, the thermal contraction brings the primary tank to right size at the cargo temperature and under these circumstances, the tank is subjected only to hoop tension. Thus, in this system it is possible to give known stress design to the primary tank, the order of which can be made to be far below the allowable stress limit of the material used. From this fact, it can be readily understood that the design has similar characteristics to the pressure vessel, requiring no secondary barrier.

The secondary barrier of 3-mm stainless steel is also fabricated to oversize, the shape being similar to that of the primary tank. Under loaded conditions, the leaning parts transmit cargo load to the supporting structure,

but the free parts of the secondary barrier are in no way affected by the cargo load. For this reason, the secondary barrier is not subjected to hoop stress under cargo condition.

It may not be necessary to have the plywood buffer sandwiched between the primary tank and the secondary barrier. But in order to maintain a better autonomy of the primary tank and secondary barrier, a 20-mm thick continuous plywood sheet having 2-m radius in the free parts is sandwiched between them. This plywood buffer provides a protection to the primary tank and the secondary barrier against possible damage. It also prevents the primary tank and secondary barrier from interfering with each other.

In general, any insulation structure can be accepted, should it be designed to support the cargo load and to provide the insulation effect, and also it can be closely related to the fabrication methods of the tank.

The primary tank is a completely impermeable metal tank and is enveloped in a completely impermeable metal secondary barrier. Both the primary tank and secondary barrier are independent of each other, with the only point of fixation between the two at the flange of the dome portion.

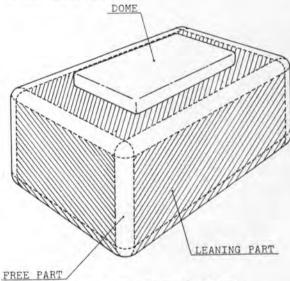


Figure 2—Isometric view of LNG tank.

Under service conditions, the primary tank is designed to come under pure hoop stress, but the secondary barrier is free from stress. Accordingly, the stress levels in each will be entirely different. Therefore, under any circumstances, there is no possibility of a damage occurring simultaneously in the primary tank and the secondary barrier.

The shape of the dual-membrane tank when there is no load is maintained by the stiffness of the cylinders and ball corners of each individual component, primary tank, plywood buffer, and secondary barrier, because of their respective degree of rigidity. But at the same time, they are sufficiently flexible to accommodate the deformation caused by pre-compression. In other words, the primary tank, plywood buffer, and secondary barrier are all individually self supporting.

Some sagging of the top plate, because of its own weight, when there is no gas pressure inside, may be considered relative to the size of the dome. For this, a top hanger extending from the dome toward the cylinders may be

In general, the construction of LNG ships is said to involve a tremendous amount of expensive materials, much time and labor, thus incurring a high cost. However, such problems can be overcome to a great extent by the use of the plane-surface dual semi-membrane system.

This system has combined all advantages of the membrane tank and the pressure vessel with respect to the safety requirements, thus making this system far more practical.

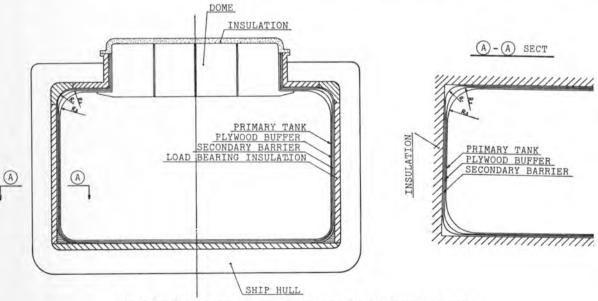


Figure 1—General concept of the Bridgestone flat-membrane LNG tank.

# increase your marine sales in the OFFSHORE DRILLING MARKET



# advertise to thousands more marine buyers in the offshore market... and to the entire commercial marine field in MARITIME REPORTER/Engineering News

Let's face it... the offshore oil drilling market is a part of the marine industry. Drilling rigs, supply vessels, crew boats, research vessels, workboats, tugs, dredges, barges, etc... are all designed by naval architects, constructed in shipyards and operated by vessel owners.

This is floating equipment...and the men who make the decisions and do the buying of all machinery and services are marine men, with marine problems and marine interests.

MARITIME REPORTER/Engineering News has always covered the shoreside buyers of marine equipment in the offshore drilling market completely.

MARITIME REPORTER/Engineering News has a circulation to shoreside management, design and purchasing men in vessel operations, shipbuilding, ship repair and naval architecture THOUSANDS LARGER than ANY other trade publication in the world.

The magazines referred to include... Offshore, Ocean Industry, Oceanology International and Offshore Technology, Seatrade, Marine Engineering/Log, Waterways Journal, Workboat, The Motor Ship, Marine Equipment News, Shipbuilding and Shipping Record, etc.

Why settle for half...when MARITIME REPORTER/Engineering News gives you this unequalled circulation to thousands more shoreside buyers throughout your entire commercial marine market... including offshore drilling...for unmatched results from your marine advertising.

Send for a detailed comparison of the circulation of MARITIME REPORTER/Engineering News and ANY other publication you name.



107 EAST 31st STREET NEW YORK, N. Y. 10016 MUrray Hill 9-3266 • 7 • 8 • 9



### Seek Aid To Build Ten Hydrofoils For N.Y. Area Commuters

Brucker International Inc. (formerly International Hydro Lines Inc.) of New York City has applied to the Maritime Administration for construction loan and mortgage insurance in connection with the building of 10 hydrofoils, each capable of hauling 72 passengers, for commuter and excursion

service in the Greater New York City area. The company estimated in the application that each of the 65-foot-long craft would cost some

Although the Maritime Administration provided little detail, company officials disclosed that the craft will be ordered from Whittaker Corp., Los Angeles. Service with the 40-mile-an-hour vessels is scheduled to begin in late 1973, according to Ira Dowd, International

Hydro Lines' president, and James P. Casey, president of Tri-State Hydrolines Inc., which will actual-

ly operate the craft.

Routes are planned, they said, up and down the Hudson and East Rivers, with connections between Manhattan Island and Connecticut, as well as points in Westchester County, Long Island on the sound, and between Manhattan, Staten Island, and the Jersey shore.

Mr. Dowd noted his previous hy-

drofoil experience at the New York World's Fair in 1964, and more recently with two Russian - built craft among U.S. and British Virgin Islands.

Ultimately, Mr. Dowd said he saw a market for 50 such craft in and around major coastal cities.

### B.J. (Ben) Gross Named President Of New Firm SOFEC, Inc.

B.J. (Ben) Gross, formerly vice president of marketing with AFC Industries Incorporated in New York, N.Y., and its W-K-M Valve Division in Houston, Texas, has taken an early retirement to become president of a new company, SOFEC, Inc., with headquarters in Houston. The firm will engineer, manufacture and install proved advance design, single buoy mooring systems principally for loading and unloading oil tankers. The SOFEC design is labeled SALM, for Single Anchor Leg Mooring, and will be built and installed anywhere in the world by SOFEC. Van Houten Associates, New York-based consulting engineers, will support the technological and engineering needs. SALM installations have been made in the Middle East and Far East. Development of other offshore facilities are planned.

Mr. Gross, graduate of the University of Missouri-Rolla, was president of the Key Company in 1955, when he merged it with W-K-M. In 1967, he was promoted to vice president of marketing by the parent ACF Industries and he transferred to New York. His entire background has been in furnishing engineered products to the petroleum and chemical industries.

In addition to Mr. Gross, SOFEC, Inc., has the qualified experience of engineers and installation supervisors. SOFEC is presently located at One Greenway Plaza East, Houston, Texas 77046.

### Captain S.J. Wise Joins Staff Of Schmahl And Schmahl

Capt. Siegmar J. Wise has resigned his command of the German super cruise liner Boheme to join the staff of the well-known Floridian marine surveying organiza-tion of Schmahl and Schmahl, Inc., with headquarters in Fort Lauderdale. The affiliation of Captain Wise with the underwriters' surveying and classification firm was announced by Horace W. Schmahl Sr., president of the company.

Capt. Wise, one of the youngest masters of a large passenger liner, will devote himself to the International Division of the surveying firm which represents most of the European insurance clubs, the Liberian maritime interests, and the classification society, Germanischer Lloyd, as well as the German Merchant Marine Safety Bureau. Captain Wise has made Miami his residence.

Our man in Savannah is your man in Savannah. Meet Jack Harrison, one of our ship superintendents. His job is your job. We pay his salary, but he works for you. He sees to it that the rest of our people stay on

the ball and on your job.

It doesn't matter if it's a major conversion or a voyage repair. He makes commitments to your port engineer and keeps them. He doesn't like apologizing or explaining. So he makes sure he doesn't have to do a whole lot of it.

We do good work. This is a good town. We have a good climate. And we've got good men like Jack Harrison working for us. Come on down and let us show you why they ought to be working for you.

### Savannah Machine and Shipyard Co.


P.O. Box 787, Savannah, Ga. 31402 Tele. (912) 233-6621

5 World Trade Center, Room 6237 New York, N.Y. 10048, Tele. (212) 432-0350



Your man in Savannah.

## The secrets for superiority in corrosion resistance and weldability:



There are many reasons. The materials and methods of manufacture in this cargo oil pipe are unique in the world, making the pipe itself a type that can be found nowhere else. Corrosion resistance has been proven by more than fifteen years of use without replacement. A real record-breaking event. The highest degree of weldability gives it the greatest facility

The material is KCP-3L, a

chrome manganese steel especially developed by Kubota. It is made by Kubota's exclusive centrifugal casting techniques, widely acknowledged to be of the highest technological level. That is why a full 95% of all Japanese tankers use Kubota cargo oil pipe. And shippers around the world are following suit.

Write today for full information on how to raise the efficiency of your tanker operations.

### KUBOTA CARGO OIL PIPE



Kubota, Ltd./Iron & Steel Casting Products Sales Dept.

Head Office: 22, Funade-cho, 2-chome, Naniwa-ku, Osaka, Japan Phone Osaka (06) 631-1121 Telex 526-7785 KUBOTA J
Tokyo Office: 2, Nihonbashi-Muromachi, 3-chome, Chuo-ku, Tokyo, Japan Phone Tokyo (03) 279-2111 Telex 222-3681 KUBOTA J

### Zim Container Service Appoints Robert Partos

The appointment of Robert G. Partos as director of interline operations for Zim Container Service has been announced by Jeffrey M. Driesen, the line's senior vice president for marketing and sales.

A veteran of 18 years in the

A veteran of 18 years in the transportation field, six of them in container operations, Mr. Partos will be responsible for coordinating Zim's inland transportation

rates and operations.

Before joining Zim Container Service, Mr. Partos had been general manager, government services, for United States Lines, Inc. He has also served as traffic manager for Pride Transportation and assistant general sales manager for Associated Transport, Inc. In addition to spending two years in the Far East in container operations, he has served with the U.S. Army in Korea.

A native New Yorker, Mr. Partos, who attended the City College of New York and the Academy of Advanced Traffic, is a past president of the Steamship Operators

Intermodal Committee.

### Huge Texaco Tanker Built By Kockums Christened At Malmo

The Texaco Sweden, a 255,250-deadweight-ton mammoth tanker, was christened at Malmo, Sweden, on December 7, 1972, in ceremonies at Kockums Mekaniska Verkstads A.B. Shipyard. Sponsor of the very large crude carrier (VLCC) was Mrs. R. Howard Wilson, wife of the senior vice president of Texaco Inc. for worldwide refining and supply and distribution, of New York City.

With a deck area large enough to accommodate five regulationsized ice hockey rinks, the Texaco Sweden is one of the largest vessels in Texaco's international fleets. She has an overall length of 1,116 feet, a beam of 170 feet, and a maximum draft of 66 feet. Standard service speed of the new tanker

will be 15.5 knots.

The Texaco Sweden is the largest tanker ever built for Texaco in a Swedish yard. When delivered, she will be the ninth mammoth tanker owned by Texaco Overseas Tankship Ltd., London. The new vessel will join 30 other mammoth tankers, all over 200,000 deadweight tons, which are owned and operated by Texaco's international fleets. The aggregate capacity of the 31 such vessels will total approximately 7.1-million deadweight tons.

The name of Texaco's newest tanker commemorates Texaco's 52 years of providing petroleum products to Sweden. Today, Texaco Oil Aktiebolag, a wholly owned Swedish subsidiary of Texaco Inc., operates a nationwide network of retail outlets serving Sweden's motoring public. The company also supplies fuels and lubricants to

Sweden's transportation, manufacturing, marine and other industries

In addition to its marketing activities, Texaco Oil A.B. owns a 19.9 percent interest in Skandinaviska Raffinaderi Aktiebolaget Scanraff, a Swedish corporation currently engaged in constructing a refinery and related facilities on the Lyse Peninsula on the western coast of Sweden. The refinery is scheduled for completion in 1974,

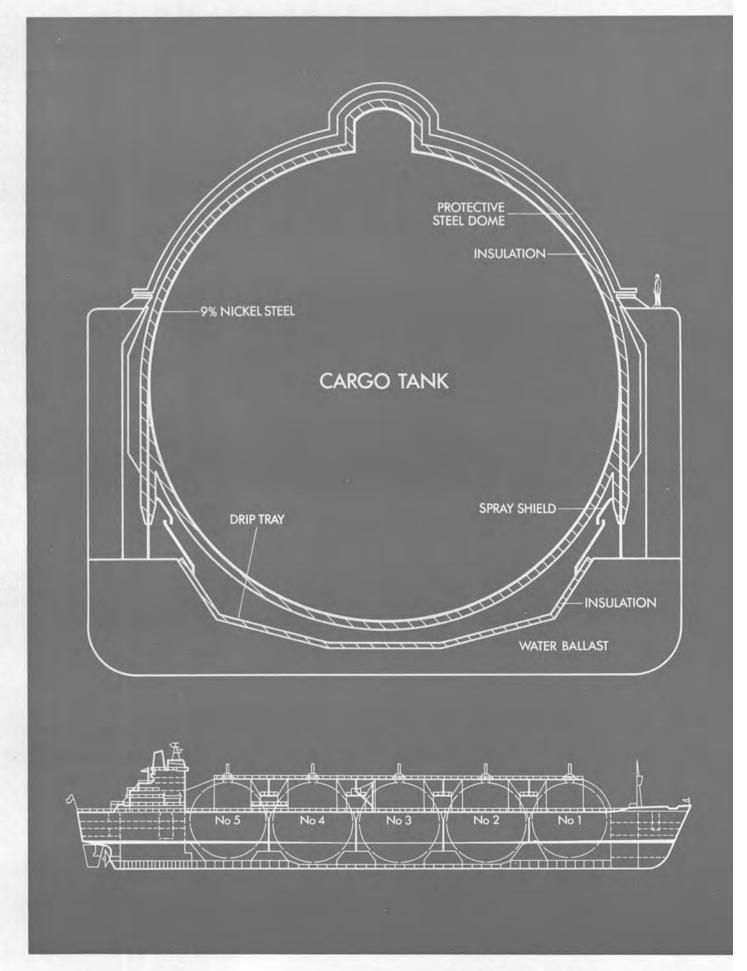
and will have an initial processing capacity of at least 140,000 barrels of crude oil per day, with special capabilities to manufacture lowsulfur fuels and low-lead gasolines.

The Texaco Sweden could carry enough crude oil in a single voyage to provide for the operating needs of a 140,000-barrel-a-day refinery for approximately two weeks.

The new Texaco tanker will be equipped with the latest electronic

navigational aids, including a sonar/doppler system which is designed to assist docking operations. Texaco has been an industry leader in the installation of this system on all its owned mammoth tankers.

The Texaco Sweden is also fitted with special tanks for the onboard retention of oil residues. This procedure is required on all Texaco tankers in order to maintain the company's policy of prohibiting the discharge of oil at sea.



### Sun Oil Study Shows Expanding Tanker Need Throughout The 1970s

It took a lot more oceangoing tankers last year to transport oil from areas of the world where surpluses exist to areas which depend upon imports. And the need for new tankers will continue to expand sharply throughout the decade of the 1970s.

According to a Sun Oil Com-

pany study, the minimum tank ship capacity required for interregional shipments went up from 106.7 million deadweight tons in 1970 to 124.2 million dwt in 1971, or an increase of 16.4 percent.

By 1980, the minimum requirement will be 302 million dwt, the study indicates. The study assumes that by then the United States will be dependent upon imports for 11,500,000 barrels per day, compared with 3,600,000 in 1971.

The United States will be the principal shortage area in the Western Hemisphere, the study shows. In the Eastern Hemisphere, the areas with the greatest shortages will be Western Europe and Japan. The principal area of surplus will be the Middle East.

In its 15th annual world tanker study, Sun found that at the end of 1971, the world fleet consisted of 4,183 vessels totaling 191,748,000 dwt, up 181 vessels and 23,808,000 dwt from the previous year.

The carrying capacity of the world fleet rose in 1970 from the equivalent of 10,925 standard T-2 tankers of World War II vintage to 12,438 in 1971, or 13.8 percent. Thirty vessels equal in carrying capacity to 35 T-2s were scrapped and 218 new ships equal to 1,556 T-2s were added to the world fleet.

At the end of 1971, the average oceangoing tanker was of 45,800 dwt, had a speed of 15.8 knots, and was 7½ years old. The Japanese fleet was youngest, averaging only 4½ years of age and the U.S. fleet was oldest, averaging 16 years and five months.

Japan again led the world in building new tankers, and more than 40 percent of all the tankers under construction in the world were being built in Japanese ship-yards as the year ended. Altogether, there were 773 tank ships under construction or on order in the world at that time, or 124 more than was the case a year earlier. The average size grew in just one year from 116,300 dwt to 129,700 dwt.

### Speer & Associates Names Godlewski



Carl Godlewski

Philip C. Speer and Associates, Inc., 4 Weed Circle, Stamford, Conn. 06902, U.S. sales agents for Hi-Press International/Nordisk Ventilator Co. of Naestved, Denmark, has recently employed Carl Godlewski as sales engineer and service consultant.

Mr. Godlewski has a specialized technical background in the marine air-conditioning field, and will consult with owners and yards regarding new construction or retrofit.

### Hammer Joins AIMS As Operations Coordinator

The American Institute of Merchant Shipping (AIMS) has announced that Paul M. Hammer joined the organization January 1 as coordinator of operations, succeeding the retiring O. Lincoln Cone.

Mr. Hammer, a Kings Point Academy graduate and tanker deck officer, was associated with American Petroleum Institute where he worked for 12 years on committees of ship, barge and terminal operators engaged in technical and regulatory matters. More recently, he was retained as a marine consultant by the Coast Guard's Office of Merchant Marine Safety.

# On deck: the 4th of 20 mammoth LNG tankers, each slated to have innards of nickel alloys.

Construction of "Hull No. 196," blueprinted at left, is currently in progress at the shipyards of Moss Rosenberg Verft as, Stavanger, Norway.

When she's completed next year, the giant 555,000-bbl. ship with spherical tanks of 9% nickel steel will be the fourth in a whole new generation of larger-sized LNG tankers scheduled for service by the mid-70's.

All 20 of the bigger tankers on the drawing boards to date have capacities in the 300,000-bbl. to 750,000-bbl. range.

And all 20 ships, like many of today's smaller LNG tankers, are planned to have cryogenic piping, pumps and cargo tanks of nickel alloys.

### Proved in cryogenic service

Why nickel?

Because nickel alloys have proved themselves to have the optimum combination of properties desired for LNG containment: toughness and ductility at cryogenic temperatures; high

resistance to corrosive saltwater atmospheres; plus ease of fabrication and excellent weldability.

Why spherical design?

Use of the spherical design for the five tanks of the new Moss Rosenberg ship permits elimination of the usual secondary barrier (at substantial cost savings). And it helps improve overall reliability of the containment system.

For large spheres, 9% nickel The choice of 9% nickel steel as the particular nickel alloy for the spheres was made for several reasons.

First, of course, the design and large size of the spheres require great strength. 9% nickel steel was developed by International Nickel back in the early 1940's expressly to retain toughness and strength at cryogenic temperatures. (This is also a reason why 9% nickel is far and away the leading material for field-erected LNG storage tanks.)

Another consideration was 9% nickel's relatively low coefficient of thermal expansion.

And finally, the larger the project, the more important on-site weldability becomes. 9% nickel is amenable to both manual and automatic field welding.

### Other designs, other nickel alloys

For your own LNG tanker, you can choose 9% nickel—or either of two other nickel alloys that have been used successfully in cryogenic service:

- · Type 304L nickel stainless steel.
- · Invar\* 36% nickel-iron alloy.

It depends, really, on the design you prefer for your ship.

For more details on nickel alloys in cryogenic service, write Dept. MR-173, The International Nickel Company, Inc., One New York Plaza, New York, N.Y. 10004.

### INTERNATIONAL NICKEL

In Canada, The International Nickel Company of Canada, Limited, P.O. Box 44; Toronto-Dominion Centre, Toronto 111, Ontario. In England, International Nickel Limited, Thames House, Millbank, London SW1P 4QF, England.

\*A Registered Trademark of Société Creusot-Loire (IMPHY)

### Transcontinental And El Paso Sign Agreement For Delivery Of LNG From Algeria To U.S.

Agreements were announced in Houston under which 750 million cubic feet per day of Algerian liquefied natural gas would be delivered by El Paso Natural Gas Company to Transcontinental Gas Pipe Line Corporation for eventual use in the eastern and western parts of the United States. The companies stated that 375 million cubic feet daily of the gas would be used by Transco in serving its eastern U.S. market area. Transco will redeliver the remaining 375 million to El Paso at a point in south Texas for use in El Paso's western U.S. markets.

It is anticipated that deliveries to Transco will commence in mid-1977. The LNG will be delivered by El Paso to Transco at a mutually agreeable point on the Eastern Seaboard. Con-

tractual arrangements are through subsidiaries of the two companies.

G. Montgomery Mitchell, president of Transco, said that the LNG will constitute one segment of its multiphase program to maintain Transco's gas supply for its customers in the face of the energy shortages that are confronting the country

ing the country.

Howard Boyd, chairman of the board of El
Paso Natural Gas, said the new agreement
would also provide—for the first time—benefits of imported LNG to the western third of
the nation presently served by his company.

El Paso said it plans to construct a 450-mile large-diameter pipeline from a point on Transco's pipeline in south Texas to west Texas, where its portion of the gas will be delivered into the company's existing system.

El Paso will purchase the LNG from Sonatrach, the Algerian national oil and gas firm, at the port of Arzew in western Algeria.

Applications will be filed in the near future

with the Federal Power Commission for approval of importation of the additional volumes of gas

Transcontinental Gas Pipe Line Corporation owns and operates an interstate pipeline system for the purchase, sale, and transportation of natural gas. Its main pipeline system extends from the Texas and Louisiana Gulf Coast through the southeastern states to the Pennsylvania-New Jersey-New York metropolitan areas. Essentially all of its sales are to utility customers in eastern and southeastern states.

### McAllister Towing Inaugurates Container Barge Service

A new container barge feeder network for incoming and outgoing containerships that will link Philadelphia with Baltimore and Norfolk has been announced by Roderick McAllister, a vice president of McAllister Brothers towing and transportation company.

The McAllister Lighterage Line, Inc. service will make necessary only one port call when containerized cargoes arrive at Philadelphia but are bound for all three cities. The containers are unloaded, and McAllister barges them to their separate destinations.

Containers will also be picked up at all three cities and delivered to any of the ports for export shipment.

The new service will provide U.S.-flag and foreign-flag carriers with considerable savings in time and ship movement costs. For example, McAllister Lighterage will offer round-trip movement for containers between Norfolk and Philadelphia for \$75 for a 20-foot container, and \$81 for a 40-foot container. The new service will also make possible greater shipping flexibility by enabling a ship to service three ports with a single port call, either on a regular or nonscheduled basis, the company notes.

McAllister also maintains a container operation, Caribbean Sea-Road Service, Inc., for roll-on/roll-off cargo destined for San Juan and the Virgin and Leeward Islands. A complete feeder service is offered, including a wide variety of trailers available in an international interchange agreement with major worldwide ocean carriers.



TWO FOR STATE BOAT FROM HALTER: State Boat Corporation, Houston, Texas, has accepted from Halter Marine Fabricators of New Orleans, La., delivery of two 180-foot class combination rig tender/research vessels. The State Diamond (shown above), and the State Treasure, are classed by American Bureau of Shipping for Hull, Machinery & Equipment—Maltese Cross A-1E and AMS. They carry an International Loadline and were built with U.S. Coast Guard Inspection Certificates. Main engines are two Caterpillar D-398s driving stainless steel propellers through Caterpillar 3.95:1 reduction gears. Generators are two General Motors 671Ns driving Delco 220/ 115-volt AC units totaling 150 kw. Electronic equipment includes Ioran, radar, Fathometer, S.S.B. high-seas radiotelephone and autopilot. Spacious air-conditioned quarters comfortably accommodate crew and research personnel. A large walk-in refrigerator/freezer is convenient to the large, modern stainless steel galley. State Boat Corporation is an independent contractor providing, on a charter basis, seagoing offshore vessels of all types to major oil companies, drilling and pipeline contractors, diver and U.S. Government agencies, for operations worldwide.



Santa Fe To Spend \$60 Million For Worldwide Drilling And Construction Equipment

Edfred L. Shannon Jr., president, Santa Fe International Corp., Orange, Calif., has announced that the company expects to file a registration statement with the Securities Exchange Commission covering the issuance of approximately \$20 million worth of common stock.

Mr. Shannon said these funds and some additional straight debt financing will be used for continued expansion of the company's worldwide drilling and construction business.

Mr. Shannon said Santa Fe is currently committed to spending more than \$60 million for new drilling and construction equipment, the highest level of capital expenditures in the company's history.

### Ameron Corrosion Control Division Announces Formation Of Amercoat do Brasil

Lucien L. Miner, vice president, international operations, Ameron Corrosion Control Division, has announced the formation of Amercoat do Brasil Industria e Comercio Ltda. with offices and manufacturing facilities at Rua Aurora, 983, 6° Andar, Conj. 65/66, Sao Paulo, S.P., Brazil.

A wholly owned affiliate of Ameron, Inc., the company will manufacture a full line of protective coating systems and cements for Brazilian and other South American markets. Familiar trade names include Amercoat®, Dimetcote®, and Nukem®—all of which have been marketed for many years by Ameron and its affiliated companies in Mexico, the Netherlands, Japan and Canada, and a worldwide distributor organization. In addition, Amercoat do Brasil will handle the importation and distribution of Bondstrand® fiberglass reinforced pipe; T-Lock® and Nob-Lock® polyvinyl plastic sheetings for the protection of concrete sewer pipe and underground concrete structures.

General manager of Amercoat do Brasil is **John Richardson**, formerly vice president of Amercoat Japan, Ltd.

### Single Anchor Leg Mooring Licensed To Swiss Firm By Esso Research & Engineering

Licensing of the Single Anchor Leg Mooring (SALM) to Single Buoy Moorings, Inc., has been announced by Esso Research and Engineering Company's Patents, Licenses and Technology Sales Division, Linden, N.J.

Single Buoy Moorings (SBM), Inc. will utilize Esso-developed technology and patents for the design, construction, and installation of single anchor leg moorings throughout the world to load and unload tankers. SBM, Inc., a division of IHC Holland, is a major designer and contractor of mooring systems with head-quarters in Fribourg, Switzerland.

The first SALM was installed in 1969 by Esso Standard Libya, Inc. at Brega, Libya, to load tankers up to 300,000 deadweight tons in water 140 feet deep. A second SALM was installed at Nansei Sekiyu K.K.'s Okinawa Refinery in 1971 to unload tankers up to 250,000 deadweight tons. The two installations have demonstrated that the single anchor leg mooring is a safe, economical, and practical system to moor and load or unload oil tankers at offshore locations.

Extensive design, model testing, and analysis over the past five years by Esso Research and Engineering Company resulted in the development of the SALM system. Preliminary designs simulating tankers up to 500,000 deadweight tons in 20-foot-high seas were model tested. Research and development was con-

ducted by the company's Marine Engineering Section, Florham Park, N.J., and by the affiliated Esso Standard Llbya, Inc.

The SALM basically consists of a surface mooring buoy attached by a single anchor leg to a heavy base resting on the sea bottom. The anchor leg is attached to the base and buoy by universal joints and consists of anchor chain and an underwater swivel assembly which permits 360-degree rotation of the buoy and moored tanker.

Crude oil is transported to the base of the mooring in a submerged pipeline. It is piped through the base to a fluid swivel system surrounding a heavy shaft which carries the mooring load. The fluid swivel system is located below the tanker's keel and out of the active wave zone where chances of damage are minimized. Hoses attached to the fluid swivel system rise to the surface and extend to the tank-

er side where they are lifted and connected to piping onboard the tanker.

Safety is one of the principal advantages of the SALM system. The possibility of serious damage to either the buoy or the tanker as a result of a collision is minimized since the SALM is small and ruggedly built and its cargo and anchor swivels are submerged below the tanker's keel. Tankers can maneuver close to the SALM and drop anchor without fear of fouling the mooring because the SALM's single anchor chain is located directly beneath the mooring buoy. The SALM is also economical in deep water because of its relatively short single anchor leg.

For more information about Esso Research and Engineering Company's SALM system, write Esso Research and Engineering Company, Patents, Licenses and Technology Sales Division, P.O. Box 55, Linden, N.J. 07036.





GILLEN BACKS EVERY JOB ...with over 100 years of the best in service



WEST END AVENUE, OYSTER BAY, NEW YORK, N.Y. 11771 • 212-895-8110

### \$18.7-Million Expansion For Port Of Felixstowe

The 28th Freightliner Terminal to be completed in Britain's network of purpose-built road rail container terminals has been officially opened at the South East England Port of Felixstowe.

The opening of the £200,000 (approximately \$470,000) terminal completes the first phase of an £8-million (about \$18.7 million) expansion pro-

gram planned for the port, which will include new roll-on/roll-off berths, additional docks for general cargo handling, development of oil and chemical storage and handling facilities, and a 700-foot extension to the present container dock.

The new terminal is less than 300 yards from the port's main deepsea container berths, which handle traffic for more than 50 percent of operators on the North Atlantic trade, as well as many European lines.

By 1975, Felixstowe, which handled 100,000 containers in the past 12 months, is expected to be handling twice its present annual tonnage of cargo and containers, bringing throughput up to five-million tons a year. Dock officials expect that Common Market entry will create an additional one-million tons throughput.

Private interests and commercial companies are investing £12 million (about \$28 million) in new ware-

housing and groupage facilities, code stores, guarded truck parking areas and a drivers' motel, bringing total investment in the port and associated enterprises to more than £30 million (approximately \$70 million) since 1960.

Daily freightliner trains connect the port with Birmingham, Glasgow, London, Manchester and all other major industrial areas of the U.K., including Northern Ireland and Eire via the "landbridge" at Holyhead.

### John Sansing Joins Mainstream Shipyards



John W. Sansing

B.E. Williamson, president of Mainstream Shipyards & Supply, Inc., Greenville, Miss., has announced that John W. Sansing has joined the organization as general manager of the shipyard division.

Mr. Sansing has been employed by Gulfport Shipbuilding Corp., Port Arthur, Texas, for the past eight years, and for the last three years was manager of marine repairs for Gulfport. Previous to his association with Gulfport, he was marine chemist with the Ingalls Shipyard in Pascagoula, Miss. for six years.

He is a native of Union, Miss., attended the University of Mississippi, and is a member of The Propeller Club, the Marine Chemist Association, and the American Industrial Hygiene Association.

In conjunction with Mr. Sansing's appointment, Mainstream Ship will start construction of a gas-free and waste disposal plant to serve the marine industry. This new facility will be located at Mile 534 AHP on the Lower Mississippi River, with facilities to clean, gas-free, and repair all types of tank barges. In addition, the company plans facilities for the discharge of liquid waste for holding tanks aboard marine equipment, the removal of pumps and pump engines midstream for repair and replacement on the northbound trip, delivery of all marine supplies midstream, with particular emphasis on General Motors engine parts and supplies. Delivery and transfer of equipment will be accomplished utilizing a new crane barge constructed for this purpose by Mainstream Ship. Construction of the new facility began last month, with operation scheduled for March

In addition to his duties as general manager, Mr. Sansing, in his capacity as a marine chemist, will issue all gas-free certificates for Mainstream Ship.



### with PACECO MACH\* Portainers!

50% faster ship turnaround is achieved with MACH Portainers because they operate with less dependency upon the skill level of the operator.

MACH (Modular Automated Container Handling) Portainers provide for future modules, leading to full automation which will increase production 100%. These provisions afford your greatest protection against obsolescence.

There is a PACECO MACH Portainer model to fill any port requirement: Standard "A" Frame; Low Profile; Long Span; Narrow Span; Long Backreach. A whole new generation of advanced handling equipment.

When planning your next container crane, don't buy a crane that is already obsolete! Plan on a MACH Portainer.

\*Modular Automated Container Handling.

PACECO Is The Only Manufacturer Offering A Complete Line Of Container Handling Systems and Equipment With World-Wide Sales And Service.

PACI

Contact PACECO or your nearest licensee.

Dept. 10-A — Headquarters: Alameda, California 94501—(415) 522-6100—Telex 335-399

European Sales Office: PACECO INTERNATIONAL LIMITED, London.

Australia: VICKERS HOSKINS PTY, LIMITED, Bassendean. Brazil: MECANICA PASADA, Taubate, S.P. Canada: DOMINION BRIDGE COMPANY LIMITED, Montreal. France: ATELIERS ET CHANTIERS DE BRETAGNE, Nantes. India: BRAITHWAITE & CO., LTD.; Calcutta. Italy: REGGIANE O.M.I. S.p.A., Reggio Emilia. Japan: MITSUI SHIPBUILDING & ENGINEERING CO., Ltd., Tokyo. South Africa: DORMAN LONG (AFRICA) LIMITED, Johannesburg. Spain: FRUEHAUF S.A., Madrid. United Kingdom: VICKERS LIMITED, London.

### Star Shipyards Limited Delivers Second Of Three Offshore Supply Vessels



The offshore supply vessel Nordic VI pictured in Vancouver Harbour after commissioning

The new offshore supply vessel Nordic VI, built by Star Shipyards Limited, New Westminster, British Columbia, Canada, for Nordic Offshore Services Ltd., was recently christened and commissioned in ceremonies held in Vancouver. An identical twin to the drilling-rig supply vessel Mary B VI, completed by Star in the spring, but without her special satellite navigation and positioning equipment, the Nordic VI is the second of three sister ships being built by Star to a design by naval architects Wm. R. Brown & Associates Ltd., Vancouver. The third vessel, also owned by Nordic Offshore Services Ltd., is scheduled for completion early in 1973.

The twin-screw Nordic VI measures 171 feet in length, with 38foot molded breadth and 15-foot molded depth, and is of double chine configuration, longitudinally framed, with additional framing throughout and additional side traverses. The vessel is ice strengthened to the American Bureau of Shipping, Ice Class A, and has forward plating 3/4 of an inch in thickness and 1-inch plating in the transom area where the 60inch diameter stern roller is located.

The vessel complies with the Canadian Ministry of Transport's proposed Arctic pollution regulations and features double-shell and double-bottom construction, with all diesel oil being carried in inboard tanks. The ship has a drilling water capacity of 650 tons, a freshwater capacity of 100 tons and a fuel capacity of 338 tons.

The Nordic VI is a single deck vessel with a break amidships and has an extended forecastle with a steel deckhouse and an aluminum wheelhouse. Accommodation for 23 persons is located in the forecastle area. Protection for the double-drum towing and anchor winch is provided by the port and starboard side houses on the raised forward section of the main deck.

The large, clear, after main deck measures 90 feet long by 28 feet wide and has a deck cargo-carrying capacity of 600 tons. It is fullsheathed in wood and will be used to transport pipe, casing and general cargo. Two bulk storage tanks, one with a capacity of 1,000 cubic feet and the other 600 cubic feet, for the transportation of dry cement and drilling mud are located below deck, forward of the engine room, and are equipped with a Gardner-Denver cyclo blower for discharge purposes.

### **Principal Particulars**

Length o.a.	171 ft. 0 in.
Length b.p.	161 ft. 0 in.
Breadth mld.	38 ft. 0 in.
Depth mld.	15 ft. 0 in.
Deadweight	945 tons
Gross tonnage	695.54
Net registered tonnage	378.63
Engines Twin General	ral Motors EMD
16-cylinder Type 567	
B.H.P. 1,640 each @ 8	
	, stainless steel
Nozzle	Kort design
Auxiliaries Two 150-kw ge	
	diesel engines
Towing winch Diesel power	
Steering gear	Hydraulic
0.0	
Anchor windlass	Hydraulic
Bollard pull	42.5 tons
Classification: A.B.S. +	A-1(E) Foreign
going vessel an	d home trade 1.
	B.S. Ice Class A

. The main propulsion machinery consists of twin 16-cylinder General Motors diesel engines, Type 567, each developing 1,640 bhp at 800 rpm. Each engine is flexibly coupled to a Lufkin 3:1 reduction gearbox and drives a three-bladed stainless steel propeller, 88 inches diameter x 94-inch pitch, in a Kortdesign fixed nozzle. The vessel achieved a free-running speed on trials of 14 knots. The Nordic VI is also equipped with a 250-hp bow thruster, providing 4,500 pounds thrust. The engine room is of the "manned" type, although engine operation will normally be handled by the bridge controls.

Auxiliary power is supplied by a 365-hp Dorman diesel engine, Type 6 QTZ, and a 250-hp Ruston, Type 6 LDTCW, driving 150-kw generators. All other auxiliaries are driven off the 450 V 3-phase 60cycle supply system. Pumps include 4-inch cargo discharge for diesel oil and drilling water, and a 3-inch pump for potable water. There are also fire, general service and bilge pumps.

The Nordic VI has a Swann hydraulic anchor windlass capable of handling two sets of anchors controlled from the bridge for speed and direction of rotation, and has Wagner hydraulic steering gear. The double-drum Swann winch used for towing and anchor handling has a stall rating of 300,000 pounds and carries 2,500 feet of 2inch steel cable. A line load indicator on the bridge is operated by a hydraulic load cell in the braking system.

The modern wheelhouse affords excellent visibility and is equipped with Marconi SSB, VHF and FM radios, two Kelvin Hughes radar sets, Eckolite sounders and an Anschutz automatic gyro steering compass.

Lifesaving equipment consists of two 12-man lifeboats, two 20-man Beaufort inflatable life rafts and a 14-foot workboat with an outboard

The Nordic VI left Vancouver

for eastern Canada, where she will enter service as a supply vessel for oil drilling platforms off Canada's Eastern Seaboard.

### \$30-Million Deepwater Supertanker Terminal To Be Built In Bahamas

Burmah Oil Tankers and the Bahamas Industrial Co., the joint venture corporation, have signed a formal agreement for the establishment of a \$30-million deepwater petroleum terminal for supertankers.

The terminal will be built on an industrial estate on the Island of Grand Bahama and will be 51 percent owned by the Bahamas Development Corp. and 49 percent by Seabulk International.

The terminal has been designed to accommodate tankers up to 350,000 tons bringing crude oil from the Middle East for transshipment. The initial capacity of the terminal will be 100-million barrels per year, with provision for expansion to 150-million barrels annually.



### NEW the 10-2510 Series BELL LOGGER

and Engineroom reply, throttle setting, actual shaft speed and direction. It also logs Control location and such other information as you may require: propeller pitch, course, speed, use of thruster, etc. It prints data for each shaft, if a multiscrew vessel, records it periodically with the date and exact time to the nearest second.

Somewhat smaller and more compact than the earlier models, with a wider tape for greater data capacity, the Logger is designed for platform mounting in any convenient location. It presents its information continuously in a lighted digital display and permanently records the identical data on tape for easy reading as a sequence of precisely timed

New delay circuits, controllable from the panel, eliminate needless repetitive printouts Automatically records Bridge engine orders as when shaft speed varies slightly due to heavy weather, to minor throttle adjustments, or while the ship is responding to a change in speed demand.

> A built-in crystal controlled time standard and an emergency power supply ensure continuing accuracy under virtually any shipboard condition. Solid state circuitry and plug-in modules make this a system of high reliability and easy maintenance.

> The Henschel Bell Logger is often used as the ship's master clock. Any number of remote digital clock units can be provided in a system to show identical exact time anywhere on board.

> Write for complete information and data sheets. Or telephone 617 388 1103.





14 Cedar Street, Amesbury, Massachusetts 01913.



### BOSTON METALS CO.

313 E. BALTIMORE ST. . BALTIMORE, MD. 21202

Main Office: (301) 539-1900 Marine Dept.: (301) 355-5050

8

### DIESEL GENERATOR SETS

250 KW DIESEL GENERATOR SET



1

3

5

ENGINE: Enterprise 12 x 15 DSG-6—6 cyl.—450 RPM crank No. 50J. GENERATOR: Westinghouse 250 KW—120 /240 DC—1040 amps—450 RPM. Typical serial No. 3S-10P-913. Complete with switch gear.

EMERGENCY GENERATOR SUPERIOR 75KW 120/240 VOLT D.C. DIESEL GENERATOR SET

With switchgear. ENGINE: Radiator cooled Superior GBD-8—6 cylinder—1200 RPM GENERATOR: Electric Machinery Co.—120/240 volts DC—316 amps—1200 RPM—stab. shunt.



10 KW SUPERIOR DIESEL GENERATOR SET

GENERATOR: Delco 10 KW —120 VDC — 83.3 amps— 1200 RPM. ENGINE: Superior diesel—2 cyl.—4½x5¾ —15 HP — heat exchanger



500 KW— 120/240 VOLT DC DIESEL GENERATOR SET

GENERATOR: Allis Chalmers—Compound wound. Has Class "A" insulation. Output 500 KW—120/240 volts DC—2080 amperes—720 RPM—drip-proof—self-cooling. Ambient 50°C—temperature rise 40°C. ENGINE: Model GM 8-278—2-cycle—Vee type—81/2"x101/2"—air starting—720 RPM. Complete with switchgear. Condition very good. Still aboard naval vessel.

### TURBO GENERATOR SETS



300 KW DIESEL GENERATOR SET

ENGINE: G.M. 6-278—6-cylinder—2 cycle—83/4"x101/2"—750 RPM—with oil and water Ross Shell and Tube Heat Exchangers, instrument panel, pyrometer, etc. Vibro Isolators. GENERATOR: G.E. 300 KW—120/240 volts DC—1250 amps—shunt wound—continuous overload rating 375 KW—2 hours—55° Weight of unit approximately 26,000 pounds. Complete with shock mounts. Unit 13' 2" long, 64" wide, 8' high.

UNUSED 300 KW—240 YOLT DC WESTINGHOUSE LOW-PRESSURE TURBO-GENERATOR SET

GENERATOR: 300 KW—240 VDC—1250 amps— 1200 RPM. GEAR: 5286/1200—frame 6x15—serial 10A-2612-4. TURBINE: Frame C-325—225 PSI—397\* TT—5286 RPM—Serial 10-A-2611-4. Wt. 16,700 lbs. —complete in original fatcory crate.



WESTINGHOUSE 440/3/60 200 KW UNIT

GENERATOR: Westinghouse 200 KW—250 KVA—450/3/60—1200 RPM—80% PF—with 40 KW—120 VDC on same shaft, GEAR: 9989/1200 RPM—double helical. TURBINE: Westinghouse—540 PSI—superheat 322°F. Test 930 PSI 800°TT. Also operates 615 PSI—850°TT.

### 6 EQUAL-TO-NEW LATE TYPE 500 KW SHIPS SERVICE TURBO GENERATORS



1962—DeLaval. Very little use. Completely preserved with rotors and diaphragms crated separately. TURBINE: DeLaval —585 PSI — 840°TT—6-stage—6391 RPM—class

—585 PSI — 840°TT—6stage—6391 RPM—class
CD — Also suitable 440
lbs.—740°TT—25" vac. GEAR: 6391/1200 RPM.
GENERATOR: Allis-Chalmers—450/3/60. Totally
enclosed, with static exciter and voltage regulator
system. Weight 17,665 lbs. Complete with latest
dead front switch gear. Also available are the condensers, circulating and condenser pumps. All very
up-to-date, compact construction. Turbines will
easily handle 600 KW if up-grading is desired.

### UNUSED 300 KW—120/240 VOLT DC G.E. TURBO-GENERATOR SET

GENERATOR: 300 KW—120/240 VDC—1250 amps— 1200 RPM. REDUCTION GEAR: 8.344:1 — 10012/ 1200 RPM—type S-182. TURBINE: DORA18N—449 H.P.—10012 RPM—working pressure 180/220 PSIG.



1250 KW G.E. 10-STAGE TURBO GENERATOR SET

TURBINE: 525—615 PSI—850°TT—7938 RPM—10stage—type FSN. GEAR: Single helix—7938/1200. GENERATOR: 1250 KW—450/3/60/3600—,80 PF type ATB with surface air cooler, Overload 25% —2 hours—1563 KW.



AP2 VICTORY
WORTHINGTONMOORE
CROCKER-WHEELER
300 KW UNIT

TURBINE: 440 PSI—740°TT—28½" vacuum—type 54—5-stage—6097 RPM—serial 7547 & 7548. GEAR: 6097/1200. GENERATOR: 300 KW—120/240 volts DC—1250 amps—compound wound—973643—999759. Armature flange 8½"; B.C. 7"—12 holes. ALSO NEW ARMATURES IN STOCK & 300 KW SHUNT ARMATURES.



13

VICTORY 300 KW WESTINGHOUSE TURBO GENERATOR SET

440# — 740°F — 5930 RPM — 2A-9794-15-16-17 — coupling non-recessed on steam end of pinion—534". GENERATOR: Westinghouse 300 KW—120/240 DC—1250 amps—1200 RPM—C.B. 208.4.

### UNUSED

CROCKER-WHEELER

GENERATOR ENDS ONLY
120/240 VOLTS D.C.—1200 R.P.M.
FORMERLY USED WITH WORTHINGTONMOORE TURBINES & GEARS

Upgraded by U.S. Navy—rewound in glass. Generator Frame and Armature—Marine 500 KW type 3-1200 — dripproof enclosure — base mount. Modified from Crocker-Wheeler generator frame 152HD — 240/120 volts DC — 2083/521 amps — 1200 RPM. Ambient temperature 50°C. APPLICA-TION: For C-4-SA1;C-4-SA-3;T-AP-134 vessels, using Worthington-Moore Turbine—Form S-6 and generator Form 14 x 10.

### **TURBINES & ROTORS**

### MAIN PROPULSION

14

15

16

17

18

20

19 STAGE
WESTINGHOUSE
H.P. ROTOR FOR
AP2 VICTORY

Reconditioned — balanced—with ABS. Serial 4A-2079—type B — 19 stage reaction blades. Excellent — just out of shop, 13" Flange diameter with 14 bolts.

### SPECIAL!

1 WESTINGHOUSE COMPLETE T-2 MAIN TURBINE

PROFILE (UNSHROUDED)

6600 HP—435 PSI—750°F 28" VAC.—3720 RPM

Instruction Book 6893—Serial #2A-9361-21.
The turbine rotor blades, stationary blading, diaphragms and nozzles are all in unusually good condition.

IMMEDIATE DELIVERY-WITH ABS

### 8500 H.P. G.E. TURBINE

G.E. Instruction book GEI16263—from ex-Navy Victory. L.P.—8-stage—3509 RPM—77943 H.P.—8-stage—6159 RPM—77942.

WILL INTERCHANGE WITH INGALLS C3 HULL—442 CLASS AND SUN-BUILT C4 VESSELS

NEW L.P. BLADE RINGS

for large 8500 H.P. Victory
Joshua Hendy Westinghouse

### NEW 8500 H.P. G.E. TURBINES

Large Victory or Ingalls C3

L.P.—8-stage—3509 RPM—#72271 H.P.—8-stage—6159 RPM—#72272

ALSO AVAILABLE

U.S.M.C.
RECONDITIONED SET
H.P. & L.P.

L.P.—8-stage—#77987—3509 RPM H.P.—8-stage—#77994—6159 RPM Interchange Ingalls C3

9 0

T2-SE-A1
MAIN PROPULSION
ROTOR — G.E.

Large Schenectady — serial lehem Steel 1970—all stages magnafluxed.

### 2 COMPLETE G.E. TURBINES

#61818 and #61834—large Lynn—all stages magnafluxed.

WILL INTERCHANGE WITH ELLIOTT MAIN TURBINE

21 8500 H.P. G.E. — C-3 OR VICTORY
H.P.—8-stage—6159 RPM—serial 62043
L.P.—8-stage—3509 RPM—serial 62042
G.E.I. 16263

2 6000 H.P. G.E. — NORTH CAROLINA C-2
H.P.—8-stage—serial 78040
L.P.—7-stage—serial 78043
G.E.I. 16262

23

24

VICTORY SHIP AP2 H.P. & L.P. TURBINES

NEW — UNUSED — 6000 HP SETS
G.E.—H.P. & L.P.—with throttle valve
Westinghouse—L.P.—with throttle valve
Allis-Chalmers—H.P. & L.P.—with throttle valve

### AUX. GEN. ROTORS AND ARMATURES

250 KW & 300 KW ALLIS-CHALMERS ROTORS



Typical serial No. 3067—will Interchange with most 250 KW & 300 KW Allis-Chalmers as In-stalled on Victory's and Moore C2-C3 vessels.

300. KW 5965 RPM JOSHUA HENDY 25

### **AUX TURBINE ROTORS** AND ARMATURES

UNUSED-4 UNITS AVAILABLE T2 AUX. T2 TURBO GEN. ROTORS



DORV — 325M — 5645 RPM—for 525 KW G.E.

ARMATURE Allis-Chalmers 300 KW armature — 120/240 volts DC—type MCW-213 (#138511-13819J generators).



29

G.E. 8500 H.P. REDUCTION GEAR FOR LARGE AP3 VICTORY & C3

MD-48A-8500 HP-6159/ 3509/763/85 RPM.

ALSO 6000 H.P. VICTORY AP2 REDUCTION GEAR Westinghouse 4A-1640.

### PUMPS



WORTHINGTON 16"x14"x18" VERTICAL DUPLEX STRIPPING PUMP

1400 GPM @ 110 PSI—suction lift 11.5 ft.—steam back pressure 15 lbs, 14" Suction — 10" Discharge — 2½" Steam — 4" Exhaust. Overall width 6'8"—Overall height 9'1½"—depth 3'9½"—wt. approx. 10,000 lbs.



NEW BLACKMER FUEL OIL TRANSFER PUMP

Rotary—50 GPM—50 lbs.— 2"—5 HP—440/3/60—with starter & spares.



UNUSED BLACKMER VERTICAL ROTARY 4"-100 GPM-100 PSI-15 HP - 440/3/60 - gear



UNUSED AURORA PUMP

300 GPM—37' head—5 HP—120 volts DC Centrifugal Pump. Bronze—size 5x4—flanged. MOTOR: Reliance—super T.D.C. Electric Motor—5 HP—120 VDC—36.8 amps—1750 RPM—Frame L216A—with control by Cutler-Hammer. Excellent condition. Latest USN surplus.

NEW TURBINE DRIVEN FIRE AND GENERAL SERVICE PUMP



Allis - Chalmers 6x5 pump, type SKH—1200 GPM—125 PSI—3500 RPM. Coppos turn bine type TF-22-21/2 — 3500 RPM. 273#—50° superheat.

### NAVAL VESSEL SECTION

### FOR FLETCHER CLASS DESTROYERS



UNUSED DELAVAL 24.5 H.P. LUBE OIL PUMP

Turbine-driven main lubricating oil pumps — vertical rotary with horizontal worm geared turbine drive. 575# Steam pressure—5000 RPM —15# back pressure. GEAR: 5000/1035 RPM. PUMP: 550 GPM at 50 PSI—suction lift 10.0". Suitable for Fletcher Class Destroyer.



36

UNUSED SIZE 4 BUFFALO FEED PUMPS

Terry Turbine—BM—273 HP—550 RPM—exhaust 15 lbs—590 PSI—superheat 0°—425 GPM Buffalo Pump—discharge pressure 750 lbs—5" x 4"—built for USN DD destroyers.



UNUSED STEERING GEAR FOR ALL TYPES OF DIESEL & STEAM DESTROYER ESCORTS

Mfg by Hyde Windlass Co. Two 10 HP 440/3/60 1750 RPM gear motors driving 1500 PSI hydraulic pumps. TORQUE: 1,005,000 lbs.—7½" diameter plungers—two power units with hand gear attachments—replenishing tank—6-way valve—differential control, etc.

### ENGINE ROOM COMPONENTS


SUITABLE FOR BETHLEHEM SPARROWS POINT HULLS SERIES 4400/4500

COMPLETE TURBINE OR ROTORS ONLY

For Sparrows Point Hull 4518—29,000 GTDW—13,600 HP @ 109 RPM: 15,000 HP @ 112 RPM—585 lb. 840°TT—281/2" vacuum H.P. TURBINE—4688 RPM—Mfg Bethlehem—1630-H-9—L.P. TURBINE 2625 RPM—Mfg Bethlehem—#1630-L-9.

### WESTINGHOUSE 400 K.W. SHIPS SERVICE GENERATORS

400 KW (500 KVA)—80% PF—1200 RPM—450/3/
60. TURBINE: 585 lbs—840°TT—28½" vacuum—
9018 RPM—serial 10A4462-3 & 10A4462-4, GEAR:
9018/1200 RPM, A.C. GENERATOR: 500 KVA—400
KW—450 volts—641 amps—80%PF—3 phase 60
cycle—1200 RPM—CR 40°—excitation amps 41—
excitation voltage 120. Instruction book 5442. Switchgear available.



TURBINE DRIVEN

WESTINGHOUSE C-25 TURBINE—Ingersoll-Rand 10GT pumps—500 HP—single-stage impulse turbine—455 lbs—590°TT—4 PSI exhaust pressure—frame C-25—Westinghouse 4540 RPM. Rotation CC when viewed from governor end. GEAR: 4540/1750 RPM: 4500 GPM at 125 PSI head—type 10 GTM—bronze 2-stage—14" suction—12" discharge.

COFFIN CG-4A FEED PUMPS

41 Max. 325 GPM—1760' head or 750 lbs. Steam inlet 575 lbs.—540°TT—exhaust 20 lbs.—speed 760 RPM.

FIRE & BUTTERWORTH PUMPS

42 Warren Pump—450 gallons Per Minute—449 ft— 71 HP—type 3-TL-2. TURBINE: 71 HP—545 PSI— 540°TT—15 lbs G exhaust—3500 RPM.

SHARPLESS LUBE OIL PURIFIERS

48 350 GPM—75 ft discharge head—20 ft suction lift —type AE 15 V. 1½ HP—440/3/60—3450 RPM—40°C temperature rise.

ANCHOR WINDLASS

Hyde 2-11/16" — 12x14 — 100 PSI — steam — 54,100

INQUIRE FOR ALL OTHER ITEMS

Forced draft blowers, reduction gear parts, blige and ballast pumps, main circulators, general service pumps, F.O. transfer pumps, lube oil service, standby feed pumps, condensate pumps, aux. circulating pumps, feed water heaters, wash water pumps, etc.



ALLIS-CHALMERS WINCH CONTROL PANEL

50 HP—230 VDC. Consists of motor control, magnetic breakers and resistor bank.

### MISCELLANEOUS



3-TON SLYDE DOUBLE DRUM WINCH

3-ton double drum winch—10 HP—115 VDC—de-clutchable drums—with controls.



UNUSED 1135 SQ. FT. C.H. WHEELER CONDENSER

 $20^{\prime\prime}$  Ex. inlet—5/8" Cu-Ni tubes—with or without air ejector.



UNUSED 70 MP McKIERNAN-TORRY WINDLASSES

23¼" Chain and two 10640 lb anchor & 30 fathoms chain @ 30 FPM. 70 HP—230 volts—shunt DC motors—233 amps—550 RPM—55°C rise. Wildcat centers 47½". Base 9'5" wide x 11' long. Weight 36,000 lbs. 49



NEW-UNUSED LINK BELT WINDLASS

15%" and 7000 lb. anchors. 56" Centers—50 HP— 230 VDC—spares,



IDEAL WINDLASS-

**51** 1-5/16" Chain—36" Centers—15 HP—115 **VDC**—1750 RPM—6000 lb. line pull.



SINGLE OUTPUT DIESEL REDUCTION GEARS

Farrell-Birmingham — 3200 SHP. Reduction gear: 1.81:1—handles two 1600 HP diesels @ 720 RPM. With hydraulic couplings & Fawick clutch. Port and starboard. Gear output 400 RPM. Suitable for Dredge Pumps.

	PLE	ASE SI	END II	NFORA	MATION	I ON	THE	FOLLO	WING:	(Ple	ose circ	le Item	ia)	1,	/1/73
1	1	2	3	4				8				12	13	14	15
	16	17	18	19				23	-		26	27	28	29	30
	31	32	33	34	35	36	37	38	39	40	41	42	43	44	45
	46	47	48	49	50	51	52								
ΛΕ								COMPA	NY						
DRESS						POS	ITION					DL	ONE		

### Marconi Marine Names David Bowker As North American Rep.

The Marconi International Marine Co. Ltd., a GEC-Marconi Electronics company, has announced the appointment of David Bowker as its representative in North America. He succeeds John Older, who has returned to the United Kingdom on leave prior to taking up another appointment with the company.

Mr. Bowker is no newcomer to the United States, having served as Marconi Marine's representative there from 1967 to 1971. He recently returned to the United Kingdom from Oslo, where he held the position of marine director of the Norsk Marconikompani.

Mr. Bowker, who was born in Milford Haven, where his father was well known as the manager of Marconi Marine's local depot until his retirement in 1968, was educated at Milford Haven Grammar

School and began his career with Marconi Marine as a seagoing rathe company's shore staff as a techuntil his North American appoint-

### dio officer in 1960. He served at sea until 1964, when he transferred to nical sales assistant in the export sales division. He later became assistant to the export sales manager ment in 1969. Mr. Bowker will be based in the offices of Kaar Electronics Corporation, Rahway, N.J.



**Herbert To Present** 

Sterngear Design Paper

To N.Y. Port Engineers

Colin W. Herbert

The Society of Marine Port Engineers New York announces that on January 17, 1973, at the Downtown Athletic Club, Colin W. Herbert will deliver a paper entitled "Sterngear Design for Maximum Reliability — The Glacier-Herbert

Mr. Herbert received his early education at the Constantine College of Technology where he was awarded the Higher National Diploma in Mechanical Engineering in 1944, serving his apprenticeship at Smith's Dock Co., Ltd. in London. For two years, he was employed in the engineering department of A/B Gotaverken in Sweden, returning to Smith's Dock Co., Ltd. where he was engaged as chief estimator and eventually became engineering manager.

Mr. Herbert has presented a pa-per to the Institute of Marine En-gineers on "The Application of Free Piston Gas Turbine Machin-ery," and within the past year delivered before the Institute the same paper scheduled for January 17 at the Downtown Athletic Club.

Presently, Mr. Herbert is employed as a consultant and adviser to the Glacier Metal Co., Ltd. in the continuing development of the Glacier-Herbert Sterngear System.

He is a fellow of the Institute of Mechanical Engineers, and a member of the Institute of Marine En-

Mr. Herbert will be in New York for several days following the meeting of the Society of Marine Port Engineers and will be available at the offices of E.L. Post & Co., Inc., 233 Broadway, New York City, for any further technical discussion of sterngear bearing problems.

### Largest U.K.-Built Tanker Delivered To Onassis Group

Belfast shipbuilders Harland and Wolff have completed the 268,890ton tanker Olympic Banner, and the vessel has been handed over to her owners, Carlow Maritime Panama S.A., following successful completion of sea trials.

The Olympic Banner is the first of two ships ordered from Harland and Wolff by member companies of the Onassis Group. The second vessel of similar size is at present under construction for Lakeport Navigation Company, Panama.





### **Interstate Oil Transport brings** you the modern version

Pushed or pulled, the Super Barge OCEAN 250, with the tug, INTREPID. Capable of moving (either way) 262,000 barrels of bulk liquid.

DON'T GET STUCK WITH YESTERDAY'S TRANSPOR-TATION WHEN YOU CAN HAVE TOMORROW'S.

### **Interstate Oil Transport Company**

214 SIX PENN CENTER PLAZA PHILADELPHIA, PENNSYLVANIA 19103 (215) 569-1200

Tank Barges/Dry Bulk Cargos/Lighterage/Towing East Coast/Gulf/Caribbean/Puerto Rico

### The Delaware Bay Terminal

### -An Environmental Plus!

Capt. Robert I. Price, USCG\*

The lower Delaware Bay is quite possibly the most desirable location on the East Coast of the U.S. for development of a deepwater terminal. From such a terminal oil could be readily delivered by pipeline to the complex of seven major oil refineries along the Delaware south of Philadelphia, for convenient distribution to the belt of fuel-hungry industries stretched from New York to Baltimore. Taking advantage of natural canyons which extend into the bay from offshore, it is feasible, according to the Army Corps of Engineers, to create a channel for the entry of deep-draft bulk cargoships to a terminal located inside the bay on the Delaware side.

Aside from the economies involved, which are considerable, a properly designed and controlled terminal at the entrance to the channel is fully justified on the grounds of ship and environmental safety. Without a terminal, there is only the prospect of an enormous extension of the present methods of delivering oil to the Delaware River refineries. The consequence of refusing the terminal is intensified marine traffic with increased likelihood of

casualties and spillage of oil. The Delaware River ship channel has a project depth of 40 feet at mean low water. This channel was dredged in World War II when a deep-draft ship was one drawing 30 feet. The channel is 800 feet wide in the narrowest reaches and 1,600 feet in the broadest reach. It is subject to silting and its depth is under continual survey by the Corps of Engineers. The project depth of 40 feet has not actually been fully attained. There is a rock pinnacle at one side of the channel at Marcus Hook which must be avoided. The depth at that point is 35.8 feet. The channel also has several anchorages along its length-sidings into which ships can be diverted in the event of delays in the channel or lack of pier berths. However, only two of these anchorages have been dredged to the project depth of 40 feet and then, not over their entire area. Although these anchorage projects had Congressional approval 10 years ago, they have yet to gain the priority required for appropriation and

Tankers with saltwater drafts of up to 54.8 feet now enter Delaware Bay and anchor. If necessary to reduce draft to transit the Dela-

ware River channel, they transfer some of their oil cargo into a fleet of barges in the open roadstead of the bay. Several barge loads may be required to reduce a tanker's draft sufficiently for the river run. To change the saltwater draft in one of these tankers one inch can require removing about 200 tons of oil. This lightering represents added operating expense of itself and in delaying movement of the tanker. Each lightering event entails a risk of spillage, while coupling, during cargo pumping and while uncoupling barge from tanker. The tanker must then negotiate the river to the refinery to discharge the remainder of the cargo. In order to do this safely, knowledge of the timing and range of the tide is vital. The tidal range in the Delaware River from mean low water to mean high water is about six feet. The tidal differential can be greater or less and can be delayed or advanced depending upon the force of the wind and its direction, amount of rainfall, and the phasing of sun and moon. The effect of these variables must be anticipated by the pilots of the Delaware River and Bay, to whose competence a commendable safety record can be ascribed.

Ships with drafts close to the 40-foot channel depth lie at anchorage in Delaware Bay awaiting the rise of the tide, then transit the channel "on the tide," taking advantage of the increased depth. The movement occasionally involves close timing to put a ship at the refinery terminal so that the cargo can be discharged ashore, lightening the ship before the fall of tide. Ships entering on the same tide come upriver relatively close together; it is 12 hours till the next favorable tide. If blockage of the channel were to occur when a number of vessels had started upriver on the same tide, the lack of full depth in the anchorages could very well prove a significant deficiency.

If deeper draft ships attempt to navigate the Delaware, there are many problems that they encounter. These nautical facts reveal the finely balanced state of present operations of large ships in the Delaware:

Reducing draft simultaneously increases freeboard, exposing more structure to the force of the wind and making a tanker less controllable.

—If the ship does not maintain good speed, the tide could begin to recede before reaching the refinery, but there may be a limiting condition. Higher speed in a channel, say—to make up for a late start—leads to a hydrodynamic phenomenon called "squat," which can cause a ship to run deeper and perhaps to strike bottom.

—The channel has several pronounced bends. A ship does not "corner" like an automobile but slides rather like a skier. Longer, larger

ships obviously will have difficulty staying in the channel.

—If the course is held close to the side of the channel, a ship can become difficult to steer. Passing close to another ship can also cause problems of ship control.

—The river current averages 1.8 knots ordinarily. In adverse weather conditions, currents may attain 3.7 knots.

—In obedience to Archimedes's law, ships increase in draft as they go into freshwater—gaining one foot per 35 feet of the saltwater draft. The freshwater transition point in the Delaware is near Marcus Hook, 80 miles from the ocean, in the center of the refinery complex.

If these problems exist, why not simply dredge the channel deeper? Why! —because it is impractical to do so. In a recent address before the Port of Philadelphia Maritime Society, Maj. Gen. R.H. Groves, U.S. Army, Division Engineer, Corps of Engineers, stated: "Deepening this channel to 45 feet would involve the removal of 190 million cubic yards of material at an estimated cost of \$300 million. If we were to take it to 50 feet, we would have to remove some 330 million cubic yards at a cost greater than ¾ of a billion dollars. Of course, we would have to find suitable disposal areas for all this material and, as many of you know, we are fast running out of places where we can put the relatively small amounts of material we are presently excavating to maintain this channel at 40 feet."

Not only is the cost prohibitive, there is the effect upon the natural water table to consider. Deepening the channel will move the salt/freshwater interface upriver and inland, to the detriment of the aquifers supplying the agricultural economy of southern New Jersey.

Presently, most oil reaching U.S. East Coast ports by sea comes from either Texas, Louisiana or Venezuela. However, there are well-documented predictions of a deficiency of oil to satisfy the steadily increasing energy demand in the U.S. in the next 10 to 15 years. National Petroleum Council (NPC) projections show oil demand rising by about 4 percent annually. Foreign oil will be imported to cover these demands. In 1970, foreign oil was 23 percent of domestic demand. Projections by NPC indicate oil imports rising to 39 percent of demand in 1975, 47 percent in 1980, and 57 percent in 1985. This will equal 25 percent of total U.S. energy use and much of it will come from the Middle East.


This oil will be delivered by tankers of much greater size than heretofore seen in U.S. ports, (Continued on page 31)

<sup>\*</sup>Capt. Robert I. Price, U.S. Coast Guard, is Captain of the Port, Philadelphia. The opinions or assertions contained herein are the private ones of the writer and are not to be construed as official or reflecting the views of the Commandant or the Coast Guard at large.

# CORDOBOND Thousands of Repair Jobs have been completed quickly and economically with



EFORE



### CORDOBOND®

### Strong-Back Materials

First proven under the most difficult conditions by the Navy, the Cordobond Strong-Back Method offers a fast and easy method of repair both aboard ship and ashore. Applied quickly by ship or maintenance personnel, Cordobond Strong-Back products are used extensively for repairing and lining:

**Water Boxes Machinery Castings** Ducts **Pipes Condenser Covers** Cooler Heads Tail Shafts

Ventilators Stacks Pumps Sea Valves and Chests Tanks, Bulkheads and Decks

Shell Plating Etc. Frozen Pipes, etc.

The Cordobond Strong-Back Components, when used according to directions, will repair anything from a pin hole to a complete break with a patch of great strength that clings tenaciously and lastingly.

### MARINE REPAIR KITS

STANDARD KIT For Ocean Going Vessels JUNIOR KIT For Harbor Craft

CORDOBOND REPAIR KITS CONTAIN ALL THE COMPONENTS AND ACCESSORIES FOR MAKING EMERGENCY REPAIRS AT SEA

Packed in sturdy Navy type refillable metal containers.

### SEND FOR LIST OF CONTENTS AND LITERATURE

Over 6000 ocean going vessels carry our standard repair kits. Cordobond is not affected by water, oil, gasoline, etc. It does not corrode. It eliminates costly gas freeing. Cordobond is self curing, no applied heat necessary.

ALABAMA—Mobile
Saunders Engine & Equipment Company
CALIFORNIA—Wilmington
J.M. Costello Supply Co., Inc.
—San Francisco
Cordes Bros.
FLORIDA—Jacksonville
Weedon Engineering Co., Inc.
GEORGIA—Savannah
Southern Marine Supply Co., Inc.
LOUISIANA—New Orleans
Hubeva Marine Plastics, of New Orleans, Inc.
MAINE—Portland
Chase, Leavitt & Co., Inc.
MARYLAND—Baltimore
Tate Temco, Inc.
NEW JERSEY—Newark
Beacon Packing & Equipment Co., Ltd.

NEW JERSEY—Newark
Beacon Packing & Equipment Co., Ltd.
OREGON—Portland
American-Pacific Corp.
PENNSYLVANIA—Philadelphia
Philadelphia Ship Maintenance Co., Inc.
TEXAS—Houston
Texas Marine & Industrial Supply Co.
P.O. Box 5218, Houston, Texas 77012
WASHINGTON—Seattle
May & Smith Company May & Smith Company
BELGIUM—Antwerp
Verfaillie & Elsig SPRL
CANADA—Halifax
Hubeva Marine Plastics, Halifax

CORDOBOND STRONG-BACK PRODUCTS

Standard Resin Leveling Compound Strong-Back Putty Strong-Back Sealer Steel Putty

### Hubeva Marine Plastics, Inc.

382 Hamilton Avenue

Brooklyn, New York 11231

Phone: 212-875-6178 or your local agent SOLE DISTRIBUTORS OF CORDOBOND STRONG-BACK PRODUCTS Agents throughout the world

Trained applicators available for repairs or instruction

—Montreal
Heffernan Tiles Limited
—Toronto
Heffernan Tiles Limited
GREECE—Piraceus
Marine Technical Bureau
HOLLAND—Rotterdam
Van Lessen & Punt N.V.
HONG KONG—Kowloon
Marine Supply Company
ITALY—Genoa
Coaer S.A.S. Coger S.A.S.
JAPAN—Yokohama ah Hong & Company Ltd.
MAURITUS—Port Louis NORWAY—Stabekk NORWAY—Stabekk
A.B. Morch & Company
SOUTH AFRICA—Capetown
Globe Engineering Works, Ltd.
—Point Durban
James Brown & Hamer Ltd.
SPAIN—Bilbao
Indame S.A.
—Cadiz
Consulmar S.L. Consulmor S.L.
TRINIDAD W.I.—Port of Spain
R. Landry & Company, Ltd.
WEST GERMANY—Hamburg
Van Lessen & Punt GMBH

### Delaware Bay Terminal—

(Continued from page 29)

as it is far less economical to run small vessels over so long a voyage. It takes nearly the same crew to man a large as a small tanker. The approximate dimensions of tankers of various cargo capacities follow:

Deadweight Tons (DWT)	Length (Ft)	Beam (Ft)	Draft (Ft)
16,000	503	68	30 (T-2)
80,735	818	125	43
124,379	870	138	52
249,360	1,085	170	65 (VLCC)

The T-2 listed above was a deep-draft ship when the Delaware River channel was prepared. By the end of 1971, there were 162 oil tankers of 200,000 dwt or upward and many on order. Generally speaking, smaller ships are older and less reliable. They will also become fewer, retiring for age and inefficiency as the construction effort continues toward larger

According to the Philadelphia Maritime Exchange, 2,157 oil tankers delivered oil to the Delaware River refineries in 1971. About 22 tankers per month lightered in Delaware Bay, requiring up to four barging operations each. None of these tankers could be considered "deep-draft" ships today.

If the size of delivering tankers were to remain unchanged, with oil demand rising, the number of arriving vessels could triple by 1985. It is almost inconceivable that present operating methods previously described could be safely expanded to accommodate this number. If traffic in ships and barges with their associated transfer operations increase in this proportion, one can foresee groundings, collisions, and spills from Delaware Bay to Philadelphia.

A deepwater terminal, permitting delivery of oil in greater quantity per tanker using these Very Large Cargo Carriers (VLCC), would sharply reduce tankers in Delaware Bay to perhaps three per day. There would be no rise in lightering nor river traffic-all discharge occurring into the terminal end of a

Though it seems obvious that a deepwater terminal is essential for the best interest of the Delaware Valley area, there is much opposition to the idea. The deepwater terminal has been vehemently opposed by the citizenry of the lower Delaware Bay area, and the state of Delaware has enacted interim legislation prohibiting industrial use of the Delaware side of the bay. However, a special study group has been set up by Governor Peterson to consider the matter further.

The environmentalists in opposition hold that the problem should be solved in other ways. For example, at some time in the future, man must find other and less polluting sources of energy to supplant the oil he is using at an accelerating rate. Since oil reserves are not unlimited, more efficient use should be made of the oil available. Environmentalists see alleviating the problems in satisfying oil demands as postponing the need to dedicate serious efforts to solar energy or to harnessing the tides or the winds. (Nuclear power does not turn the environmentalist on.)

The environmentalists may very well be right, but even if the effort began today, there is a great time lapse before the desired new energy sources could reach practical utility. Meanwhile, the American public shows no sign of giving up the automobile, the air-conditioner or any of the hundreds of appliances

that are now totally accepted. Oil will likely remain a prime source of energy throughout

the rest of the century.

Another objection raised is that the quantity involved in a single large ship is a hazard. Aside from reducing the exposure of the same quantity delivered in smaller lots, there is some validity to that criticism. However, it is not generally known that to offset such risk, an international agreement was reached two years ago compelling limitations on the size and arrangement of individual tanks in supertankers to limit, assuming severe damage from collision or stranding, the amount of oil that might be released.

There are also those who would have the deepwater terminal located elsewhere. The New Jersey side of the Delaware Bay has been mentioned as an alternative site, but is actually rather shallow and tremendously more dredging would be required. Only a few other locations on the East Coast are practical for preparation of an adequate channel. Some of these other locations also involve extensive transshipment of the product from terminal to point of industrial use, with attendant expense and increased environmental risk.

An arrangement proposed lately is to locate the terminal offshore in the open ocean. The writer is of the view that this is prompted by desperation. It is perhaps possible to accomplish such a project if enough money and time are expended. However, the physical forces to be faced there are tremendous and man's knowledge of the sea and seabed im-

perfect.

One scheme which is receiving considerable attention calls for the creation of an artificial island eight miles out in the ocean "behind" a 12,000-foot breakwater, Aptly dubbed the "Way Out Port" (Newsweek, July 31, 1972), the cost seems underestimated at one billion dollars. Assuming some rudimentary proportions for this breakwater, say 120 feet high with sides sloping at 45 degrees, the magnitude of this undertaking can be discerned. It is comparable to moving the Great Pyramid of Cheops twice—approximately two billion cubic feet of material, provided that each load is so precisely positioned before dumping that there is no wasted effort. The artificial island is an equally substantial structure with storage tank areas, berths for small tankers, pipelines underwater, and a "permanent" deepwater

How the seas would deal with such a manmade obstruction is not given to precise determination, although computer technology and model testing may offer insight. Silting might occur at an accelerated rate requiring continual dredging to maintain the depth, or the "harbor" might be subject to heavy wave action in some sea states. Against the uncertainty, certain assumptions would have to be made that hopefully would never be exceeded, and the engineering predicated upon that esti-

Not only is the first cost likely to be exorbitant, but the operating expense as well. Operations offshore in this location would be hazardous for the personnel employed there and for the ships and aircraft required to support them, as the wage level would reflect. There would be a built-in collection of problems due to the inaccessible location. To name a few: accommodations; personnel to clean accommodations; food storage, preparation and service; replenishment and transfer during heavy weather and periods of low visibility; maintenance personnel in residence; components to endure continued exposure to the corrosive salt atmosphere. These problems, involving a 24-hour watch on isolated duty, would be

virtually eliminated in a location permitting personnel to drive to and from work daily, maintenance crew to be available on call, and provisions to be delivered to the galley door.

The site mentioned would restrict other shipping entering and departing the Delaware,

increasing the chance of collision.

A terminal is essential to the future of the nation and of the Delaware Valley area, but to put it offshore is to invite a host of undesirable conditions that ought to be avoided. Those who regard an offshore location as an environmental benefit or a financially practical choice should be compelled to spend next January on a North Atlantic weather station to develop a little respect for the energy of the sea,

Some local opposition can perhaps be ascribed to an indiscriminate use of terms. What is most required is a "terminal" or "reception facility," not a deepwater "port," as it is often called. "Port" conveys the idea of a maritime/ industrial complex drawing seamen of all nations. The resort towns along the shore certainly do not relish such a prospect. The sup-porters of the "terminal" might do well to avoid "port" and clarify the true scale of the required activity-essentially a funnel into which oil cargoes will be delivered.

The opposition should realize that a deepwater terminal in the Delaware Bay could be readily designed to enclose the entire vessel during the transfer of cargo ashore. Any spillage would be confined to the terminal basin, which could be fitted with skimming devices or other means of precluding any release of

oil to the waters of the bay.

The number of deep draft arrivals would be few enough to permit compelling other vessel traffic to stand well clear while the giants make their entrance. A modern harbor control facility to insure these ships stay in the deep channel or to deny them entrance during periods of adverse weather or limited visibility would be part of the operation.

To have some insight to the risks involved, opponents of the deepwater terminal should examine the Bantry Bay terminal, on the west coast of Ireland, made practical by the natural depths in that location. The Gulf Oil Company has, over the past three of four years, successfully moved some 300 million barrels of oil in ships of 326,000 dwt in and out of

Bantry Bay, without incident.

Summing up. The system under which way the oil is being delivered now in the Delaware is the consequence of constraints imposed by a channel insufficient to today's ships and which cannot realistically be deepened. If that system must continue, with rising demands for oil, the chances for error are certain to increase. The only real prospect of relieving the situation is a deepwater terminal, and the most plausible location is inside the bay.

It would therefore be tragic if a well-meant but misguided attempt to protect the natural state of the Delaware Bay should, by opposing the deepwater project, actually increase the likelihood of pollution casualties. It would be folly to reach the wrong answer for the right

The citizens of Delaware and New Jersey should, instead of opposing, support the concept. However, approval should only be given when the particulars have been fully developed covering the safe movement of vessels and the transfer of their cargoes, minimizing the pollution risk. Overall, a modern deepwater terminal in the protected waters of Delaware Bay offers the most effective means of having the oil and of improving the environment of the Delaware Valley.

### Shell International LPG Ship Insulation Approved By Lloyd's

Lloyd's Register of Shipping has approved an insulation system and cargo barrier for LPG ships proposed by Shell International Marine.

The system is based on the use of foamed polyurethane sprayed on the interior surface of the inner hull of a double-hulled ship. The foam thus acts as both the primary barrier and the insulation of the LPG cargo.

The secondary barrier will be the inner hull itself, and it is proposed to construct this of Lloyd's Grade E quality steel. This is a fine grain notch tough structural steel which can be used in this application for cargo temperatures down to —50° C. It is claimed that this design could reduce the cost of an LPG ship considerably.

Surveyors of Lloyd's Register collaborated with Shell International Marine Ltd. during a comprehensive test program. The program was designed to prove the performance of the foam under normal operating conditions.

Following successful laboratory tests and tests on a model tank, the system was then tested in two 100-ton capacity LPG tanks fitted in the No. 1 center cargo hold of the S/S Aulica, an 18,000-ton general products tanker.

The results of the tests have shown that the system is suitable for the carriage of LPG at a minimum temperature of  $-50^{\circ}$  C.

### Huron Cement Div. Appoints J.L. Greer



Jed L. Green

The Huron Cement Division of National Gypsum Company has announced the appointment of Jed L. Greer to the newly created position of director of distribution carrying the overall responsibility for the operations of the vessel and distribution plant departments. At present, the Huron fleet is made up of six active cement carrying vessels, and the distribution plants are located in 14 different major marketing areas around the Great Lakes.

Mr. Greer is a graduate of the University of Missouri and has been employed by Huron in various responsible capacities during the last nine years. His most recent assignment was superintendent of plants

### E. Canadian SNAME Hears Paper On Doppler Sonar Products



Guest speaker William Otis (right) of Sperry Marine Systems Division, Sperry Rand Corporation, is shown with R.C. Truax, chairman of the Eastern Canadian Section.

The Eastern Canadian Section of The Society of Naval Architects and Marine Engineers held its second meeting of the current season in Quebec City, following the precedent established last season

cedent established last season.

The guest was William Otis of Sperry Marine Systems Division, Sperry Rand Corporation, Charlottesville, Va., who read the paper titled "Doppler Sonar Products for the Marine Industry." The paper was prepared by Morton Howard of the same company, who was unable to attend due to previous commitments.

The paper highlighted the recently introduced new products, using the doppler principle, and their application to the marine industry. The presentation was followed by a discussion from the floor, ably handled by Mr. Otis.

# crewboat operation cost cut \$5,000 per year with JacuzziJet

JacuzziJets have recorded over 3 million hours operating time. No wonder they are the preferred jet propulsion on crewboats.

Operation records show outstanding savings over comparable prop drive boats. Savings of over \$5,000 per year were recorded with a typical twin engine crewboat equipped with a JacuzziJet 20YJ series

... such as those owned by ESSO Maracaibo.

The records also show that a JacuzziJet delivers more passenger miles due to increased capacity. Less downtime can always be expected because a Jacuzzi unit has less moving parts and no protruding underwater parts. Prop driven boats are in the yard



with transmission, reduction gear, clutch and propeller problems, while the JacuzziJet is on the water.

The smoothness of the JacuzziJet thrust also reduces pulsation to the engine and hull. This not only extends engine life, but greatly reduces noise and vibration levels throughout the boat.

JacuzziJets are engineered to exceed 4,000 hours between overhauls.

Write or phone us today for the complete story. We have the *JacuzziJets* to meet your engine power requirements—turbine, diesel, or gas.



JACUZZI BROS. INC., Marine Jet Department/11511 New Benton Highway/Little Rock, Arkansas, 72203.



### **United States Lines Names** Weigele, Carey And Gundling



Raymond J. Weigele





James J. Carey II Kenneth W. Gundling

Edward J. Heine Jr., president of United States Lines, has announced the appointments of Raymond J. Weigele as vice president of terminal operations, James J. Carey II as vice president of European operations, and Kenneth W. Gundling as vice president of marine operations for the containership company.

Mr. Weigele, who joined United States Lines in 1947, had previously served as vice president for marine operations, a post he was named to in 1969. In his newly created position, he will supervise the activities of the company's terminals throughout the world.

He began his career with United States Lines as an administrator in the operating department. Later he was named to assistant to the general manager for operations at Chelsea Piers, and in 1958, he was named assistant manager for terminal operations.

Mr. Weigele is a graduate of Fordham University. He served with the United States Navy in the Pacific during World War II and received four battle stars and the Presidential Unit Citation for serv-

ice aboard a fleet minesweeper. He belongs to The Society of Naval Architects and Marine Engineers and holds membership in Maritime Associates.

Mr. Carey joined United States Lines in September of 1971 as general manager of operations in Eu-

He previously was a vice president with Seatrain Lines. Prior to that, he held executive positions with Sea-Land Services, such as manager of the Oakland Terminal and later operations manager for the Alaskan Division.

Mr. Carey is a graduate of San Francisco State College. He is also a veteran of the United States Air Force. He now lives in London with his family.

Mr. Gundling, most recently the company's general manager for marine and terminal operations, joined United States Lines in 1945. He served in various administrative positions before being elevated to the position of assistant to the general manager of operations in

He is a graduate of the Traffic Managers Institute of New York

He is a veteran of the United States Coast Guard and received the Navy Unit Commendation for participating in eight first landings in the South Pacific during World War II.

United States Lines operates a fully containerized tri-continent service between Europe, the United States, Hawaii, Guam and the Far East, utilizing an all-mod-ern fleet of 16 high-speed highcapacity containerships.



MINESWEEPER GETS A LIFT: The U.S.S. Thrush, U.S. Navy minesweeper, is shown being raised by a new 1,000-ton capacity drydock put into service recently by TRACOR/MAS Shipyard, Port Everglades, Fla. The conventional floating drydock, built by the U.S. Navy and leased by TRACOR/MAS, augments the yard's 4,200-ton capacity Syncrolift drydock and transfer system, itself one of the largest in the U.S. TRACOR/MAS officials believe this new drydock will justify a larger, more stable work force and allow more effective work scheduling and work force utilization.

### West Berlin Builds Biggest Ship Tank

A monumental ship-testing tank recently began to churn in Berlin. The tank is the ultimate in nautical testing equipment - the world's largest tank for conducting trials on stationary ship models. It is part of the ship construction and hydraulic engineering division of West Berlin's Technical Univer-

Located on an island lying in the middle of the Spree River in downtown Berlin's Tiergarten Park, the new tank and the structure which houses it cost \$2,800,000 to build. The tank propels water against stationary models-rather than vice versa as is usual—and thus offers

several advantages over conventional methods.

First, since the water flow can be increased or decreased at will, it allows ship models to be tested at higher speeds and for longer continuous periods of time. In addition, the 40-foot tank permits maneuverability tests to be conducted on scale-model vessels. This means problems can be solved during the design stage. Finally, the tank allows trials which would normally require a day's towing to be completed within an hour or two.

For the Berlin installation, the time-saving factor is vital. Berlin's ship-testing unit has orders from shipbuilders around the world, and the added speed with which it can now work is vital to complete these orders.





DOUBLE LAUNCHING FOR MARITIME: November 20, 1972, was an unusually busy day day. Both the Newcastle Clipper and the Teaside Clipper came off the line at the Smith's Dock Company Limited, Middlesbrough, England. This was a "first" both for Maritime and for the Smith's Dock Company. Both vessels are fully automated and have a capacity of 365,000 cubic feet. Their trial speed was 24 knots and the ships maintain a temperature of between minus 25 degrees and plus 13 degrees centigrade in their refrigerated compartments. With the addition of these two British-flag vessels, scheduled for delivery in early 1973, Maritime Fruit Carriers now has 37 vessels in its refrigerated fleet.

### El Paso Studies Feasibility Of Multibillion-Dollar Project To Supply LNG To West Coast

El Paso Natural Gas Company has announced it has begun studies on the feasibility of a multibillion dollar project which would carry natural gas that would be produced in conjunction with the oil from prolific fields in the Prudhoe Bay area to a South Alaskan terminal facility, where it would be liquefied and transported by specially built tankers to the West Coast of the United States. The project under study, it said, would involve one of the largest private investments in Alaskan history.

Howard Boyd, chairman of the board of El Paso Natural Gas Company, said in Anchorage on December 4, that preliminary studies indicate that it would be economically and ecologically feasible—and that costs should be comparable to the cost of gas delivered by an

all-overland route.

El Paso is also engaged in studies of a pipeline which would bring gas to the U.S. via Canada.

Mr. Boyd said that the company's studies were based on construction of a 42-inch pipeline which would extend some 790 miles across Alaska from prolific fields in the Prudhoe Bay area to a South Alaskan terminal facility. There, a plant for liquefaction of the gas would be constructed along with related facilities. At this point, a fleet of LNG tankers would receive the liquefied natural gas (LNG) and would transport it to the West Coast, where it would be regasified and used to meet critical energy needs of the western third of the United States.

He said that total investments, based on the preliminary studies, would ultimately involve more than \$2 billion in Alaskan facilities and additional investments of more than \$1 billion for the tanker fleet and terminal facilities.

Mr. Boyd, who spoke before the Anchorage Chamber of Commerce, said that the project would have a number of major benefits to citizens of Alaska. Among them, he said, are:

1. Substantial employment and expenditures in the state during the construction phase of the project.

2. Continuing employment to citizens of the state during the years to come.

3. Related income to citizens not directly connected with the production, liquefaction and transportation of the gas supplies, as a result of operating expenditures in Alaska over the estimated 25-year life of the project.

4. Property taxes which would be paid as a result of the huge investment in facilities. These taxes, he noted, would continue over the life of the facilities.

5. Gas would be made available to the most populous areas of Alaska, including those communities along the route of the pipeline, stimulating economic growth. The pipeline is also expected to traverse an area where there are mineral deposits that require energy supplies for their exploitation.

6. The trans-Alaskan line would be beneficial to the U.S. balance of payments and trade. In addition, profits on all the U.S. project would accrue to U.S. interests, and resulting taxes on such profits would be paid to the U.S. treasury.

Mr. Boyd said that the studies now being conducted include attention to cost-saving which might be involved in paralleling a proposed oil pipeline traversing Alaska, and which would redound to the state of Alaska, producers of the oil and gas and to the ultimate consumers.

El Paso Natural Gas Company is one of the nation's largest pipeline companies, operating over 23,500 miles of lines serving 11 Western states. It is also active in the fields of petrochemicals, plastics, synthetic fibers, textiles, agricultural chemicals, insurance, wire fabrication, oil and gas production, LNG, mining and land development. The El Paso enterprises have net assets of nearly two billion dollars and more than 13,000 employees. The company has been a leader in efforts to alleviate the U.S. energy shortage—through projects for importation of LNG, nuclear stimulation of "tight" gas formations, coal gasification, and domestic exploration.

### Moran Tug Reaches Lisbon With First Trans-Atlantic Barge Load Under Public Law

The completion of the first trans-Atlantic voyage of an ocean tug and barge carrying cargo under U.S. Public Law 480 was announced by **Thomas E. Moran**, president of the Moran Towing Corporation.

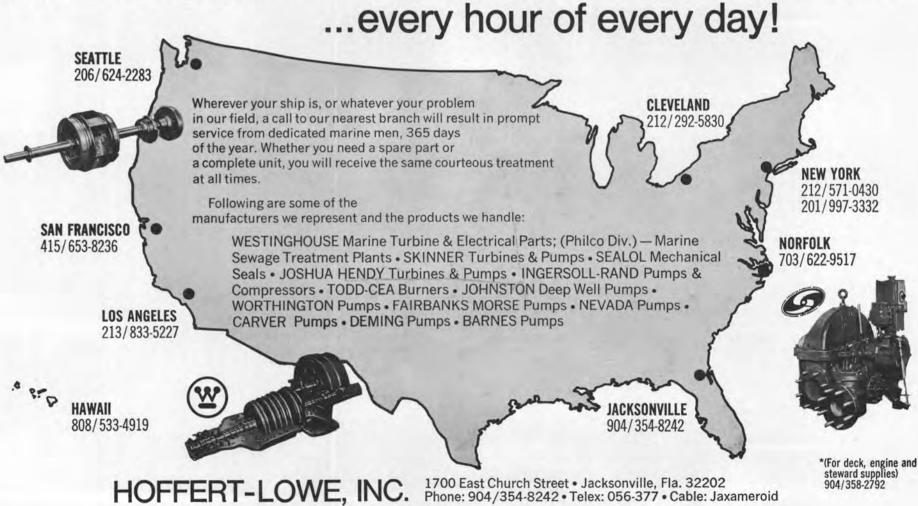
The American-flag barge Caribbean, towed by the 4,320-horsepower ocean tug Betty Moran, arrived in Lisbon, Portugal, on December 8 with a bulk cargo of 15,944 long tons of yellow corn. The cargo was loaded at Norfolk, Va., in November under the U.S. Government's food aid program.

While Public Law 480 cargoes have been shipped by barge to Caribbean and South American ports—it was pointed out—this 3,-187-mile voyage is the first of its kind across the Atlantic.

The 475 - foot - long 16,744-deadweight-ton Caribbean is one of the largest seagoing barges ever built in the United States.

The Caribbean was constructed in 1966 for the Caribbean Barge Corporation—a subsidiary of the Moran Towing Corporation—by the Bethlehem Steel Corporation at their Sparrows Point yard in Maryland.

WE COVER THE WATERFRONT



\*SOUTH CENTRAL MARINE, a subsidiary of Hoffert-Lowe, Inc.












Oceangoing Deck Barge for Offshore Oil Service







Oceangoing Tank Barge









Oceangoing Cylindrical Tank Barge



Single-Skin Oil Barge for Inland Service

Automation, innovation, and skilled personnel deliver a better job every time. Get a better barge. Get a Kelso bid.

P. O. BOX 268 @ GALVESTON, TEXAS 77550 @ PH AC 713 744-5341

### Kockums Delivers 255,260-Dwt SOCAL Tanker



The S/T Chevron Brussels, shown above, is Kockum's sixth newbuilding for SOCAL, the first four units being 212,000 tonners completed in 1969-70.

Kockums Mekaniska Verkstads AB, Malmo, Sweden, has delivered the Chevron Brussels, second of two consecutive and similar 255,-260-dwt crude oil tankers to be built for Chevron Navigation Corporation, Monrovia, a subsidiary of Standard Oil Company of California. The delivery ceremony took place at Horten, Norway, after successful trials in the North Sea. Contract speed, 15.9 knots, was well attained.

The vessel is number 10 in a series of 20. Her sister ship, the Chevron London, was commissioned just two months earlier.

The Chevron Brussels has been built to Lloyd's Register of Shipping Class +100 A-1, oil tanker, + UMS. Principal particulars are: length overall, 1,117 feet 2 inches; length between perpendiculars, 1,080 feet; breadth, molded, 170 feet; depth, molded, 84 feet, and cargo capacity, 11,962,855 cubic feet

The cargo compartment is subdivided into 15 cargo tanks and two slop tanks. Clean ballast tanks are arranged only in the forward and aft peaks and as wing tanks in way of the engine room. Fuel oil is carried in forward deep tanks and in one center and two wing tanks adjacent to the engine room.

Propulsion is by a regular set of Kockum-Stal-Laval bridge-operated cross-compound triple-reduction geared steam turbines of 32,000 shp at a propeller speed of 85 rpm. Steam is supplied from two Kockum-built Combustion Engineering type V2M-8 boilers rated at 71 tons/hr.

The engine room is automated

for periodically unmanned operation by employment of the four Kockum-designed electronic partsystems: burner control, combustion control, flame guard and boiler safety system.

The bridge features a combined wheelhouse and chartroom equipped with a highly up-to-date range of non-computerized aids to navigation, including all-electric steering system (Sperry-Hastie), loran, Decca navigator, weather facsimile recorder (Nanayo) and two radar sets (Raytheon) with "interswitch."

Caterpillar Expands
Commitment To
Marine Industry

Reaffirming its determination to become a major supplier of diesel engines to the marine industry. Caterpillar has announced a two-part program. The program expands the widely accepted D343 Marine Engine into a new family of diesel marine engines and includes a new factory for their assembly to supplement existing facilities. This represents the largest investment in corporate history committed to a single purpose.

Steel is already being erected for the 1¼-million-square-foot manufacturing plant near Mossville, Ill. Initial production of the first engine model in the new series is scheduled for mid-1973.

The new engine line includes models and series for the widest possible variety of applications. All engines in the new line, from 250 to 750 hp, are the result of extensive research, development, testing, and on-going field evaluation.

First to become commercially available will be the 3400 Series, consisting of three basic models for

heavy-duty service: an in-line 6, a V-8, and a V-12.

Announcement of the 3400 Series comes after Caterpillar's Phase I testing program, in which 17 engines were built and then tested in both laboratory and field. Although durability testing was not an objective of Phase I, the engines accumulated a total of 40,000 hours. Now well under way, Phase II is primarily concerned with performance and durability characteristics.

As noted previously, the success of Caterpillar's 5.4-inch (137 mm) bore D343 served as the basis for many features incorporated into the 3400 Series. Conservative design criteria, both thermal and mechanical, that have made the D343 a durable and dependable engine are also the standards for the new family. The influence of proven concepts can be observed throughout.

The 3400 Series consists of an I-6, a V-8, and a V-12 cylinder engine with common bores of 5.4 inches (137 mm) and strokes of 6.5 inches (165 mm) in the I-6, and 6 inches (152 mm) in the V-8 and V-12. Horsepowers are set conservatively from 250 to 750.

### Texaco To Service Rigs From Base In Scotland

Texaco North Sea U.K. Company, a wholly owned subsidiary of Texaco Inc., has announced that construction has commenced on a base in Aberdeen, Scotland, for the supply and servicing of drilling rigs which will be operating on its behalf in the North Sea this year. The base will be located on 1.4 acres of land adjacent to Texaco's existing product distribution depot on South Esplanade East. It is scheduled for completion in mid-April 1973.

The North Sea is currently an important exploration area in Europe and one of the most important in the world due to its proximity to the huge European market place. At present, Texaco's North Sea holdings total about five million net acres in five separate countries. Of this total, nearly one-half million acres lie offshore Scotland close to proved reserves of major significance.

A new jetty is being constructed at the site and will be capable of simultaneously servicing two offshore supply vessels at all stages of the tide. It will also have the capacity to handle coastal product tankers of up to 5,000-deadweighttons each, thereby anticipating possible future expansion requirements of the distribution depot.

The yard area at the base will contain pipe racks to accommodate the tubular goods and other equipment used in the drilling operation. A small office will also be built on the site. Additional facilities are planned in the distribution depot to cover the bunkering requirements of the supply craft and oil rigs operating on behalf of Texaco, as well as those of other operators.



# Western Gear Names John H. Short To Heavy Machinery Div.



John H. Short

John H. Short has been named manager of engineering for Western Gear Corporation's Heavy Machinery Division at Everett, Wash., according to division manager Ade Eitner.

Eitner.

Mr. Short has previously been chief design engineer in the company's Precision Products Division at Lynwood, Calif., where he concentrated on commercial and marine equipment for such projects as United Aircraft's turbo trains, gas turbines, destroyer escorts, and surface effects ships.

Mr. Eitner said "the appointment of Mr. Short is the first in a series of assignments of key personnel planned to strengthen the division's development of proprietary products and systems capabilities, particularly with equipment for the multibillion dollar offshore oil industry."

Born in Bartlesville, Okla., Mr. Short was an engineering officer in the Navy during World War II, and during his training program was graduated in mechanical engineering from the University of Washington. He joined Western Gear in 1946 in the Seattle plant as a mechanical engineer, then helped to pioneer the Everett, Wash., growth of the company in 1960, where he handled engineering duties for the Bell Telephone Company cable-laying ship, Long Lines.

Mr. Short moved to the Western Gear plant at Lynwood in 1962, where he has worked until his current appointment. He is a member of The Society of Naval Architects and Marine Engineers.

Oil Rig Equipment Ordered From Marconi By Texaco And Amoco

Marconi International Marine Company, Chelmsford, Essex, England, the major supplier of North Sea oil rig communication installations, has received further substantial orders from Texaco and Amoco.

The orders call for the supply of equipment to the rigs Zephyr and Platform 49/27-E. In addition, Marconi Marine, a GEC-Marconi Electronics company, will plan the installations, provide radio officers, administer traffic accounts and carry out service and maintenance when the rigs are on station.

Prudential-Grace Lines Appoints J.J. Mullin

John J. Mullin has been appointed regional controller-Philadelphia for Prudential-Grace Lines, Inc., it was recently announced by James J. Connolly, executive vice president-finance.

Mr. Mullin has held increasingly responsible financial positions for the steamship line in the Philadelphia area during the past 15 years. He is a graduate of La Salle College and has done graduate work at Temple University.

Mr. Mullin will be located at Prudential's recently opened office facilities in the Mall Building, Fourth and Chestnut Streets, Philadelphia, Pa. Also staffing the new office will be David S. Sweet, regional sales manager, and James J. Lyons, regional operations manager. This office will provide improved service to shippers in the Philadelphia area, which is becoming progressively more involved in trade to the ports served by Prudential-Grace in Latin America, the Caribbean, and the Mediter-

# Raytheon Literature Describes Transducers For Ocean Vessels

Transducers of different frequencies and varied sizes, configurations, and materials are described in new literature available free from Raytheon Marine Company, 676 Island Pond Road, Manchester, N.H. 03103.

Complete electrical and mechanical specifications are given for five models of low frequency (21 and 24 kilohertz) transducers for use in ocean vessels; eight models of 40 kilohertz devices in keel-mount and thru-hull configurations producing standard or wide beams; and 10 high frequency models operating at 90, 125, and 200 kilohertz, in standard and narrowbeam patterns and in keel, thru-hull or transom mounts.

Important characteristics detailed in the new literature are frequency, sensitivity, impedance, beam width, pulse power cable length and type, and the size and style of the transducer.

The Raytheon transducers are designed to optimize the sensitivity of Raytheon Fathometer depth sounders. They can also be used to improve the performance of sounders produced by many other firms.

# Dart Containerline Names New President

Conrad H.C. Everhard has been named president of Dart Containerline, Inc., it was announced by Jacques Leblanc, current president of the company. Mr. Everhard, who has been director-general for Europe and Africa of the Massachusetts Port Authority since 1966, with headquarters in Brussels, will take over his new post on February 1.

Mr. Leblanc said that he will return to Compagnie Maritime Belge (Belgian Line) in Antwerp in July

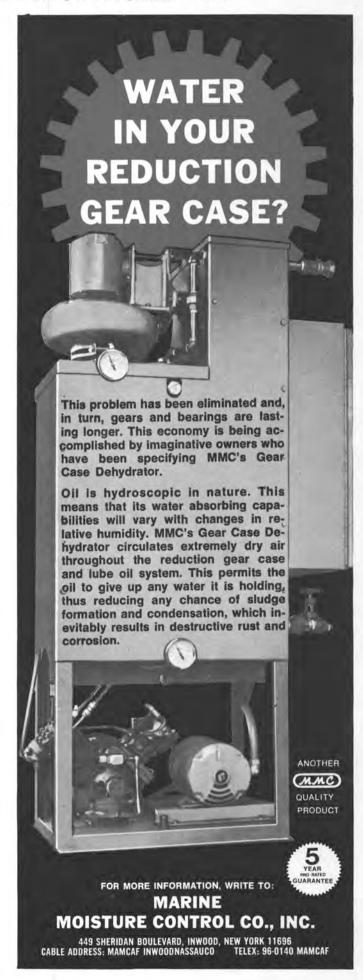
1973, where he will serve in another executive position. Maritime Belge is one of the owners of Dart Containerline. During the first six months of 1973, he will work with the new president in New York.

Mr. Leblanc has served first as vice president and later as executive vice president of Belgian Line since 1964, becoming president of Dart Containerline, Inc. in 1969.

The company is general agent in the United States of Dart Container Line Co., Ltd., jointly operated by the Belgian Line, Bristol City Line, and Clarke Traffic Services.

Mr. Leblanc has also served as president of the Containerization Institute, as well as board chairman.

Mr. Everhard has previously been connected with United States Lines, and is currently president of the Benelux Chapter of the National Defense Transportation Association.



# PROFESSIONAL

"STABILOGAUGE"

Predetermines Stability (GM), Mean Draft, Deadweight and Displacement for any distribution of cargo including Free Surface and KG corrections.

"LOADOSCOPE"

"LOADOSCOPE"
Automatically calculates and displays the Draft Fore & Aft, Deadweis Bending Stress and Shear Stress which a ship will have under any gitudinal distribution of load, for any number of preselected station readouts.

Acts as a Summary Status Board

American Hydromath Company Garden City, N.Y. 11530

55 Brixton Road 516 248-9511

J. L. BLUDWORTH

NAVAL ARCHITECT



608 N. Clear Creek Dr., Friendswood, Tex. 77546

### BOUCHER SHIP MODELS

Since 1905 Ship Models—Show Case Plating, Test and Industrial Models Repairs and Parts

BOUCHER-LEWIS PRECISION MODELS, Inc. 36 East 12th Street, New York 3, N.Y., GR 3-6073

# BREIT ENGINEERING, INC.



441 GRAVIER ST. NEW ORLEANS, LA. 70130 504-524-3575

**NAVAL ARCHITECTS & MARINE ENGINEERS** MARINE SURVEYORS

166 ALTAMONT AVE. TARRYTOWN N.Y. 10591 0 88 9 0

JAMES G. BRONSON ASSOCIATES

MANAGEMENT CONSULTANTS/EXECUTIVE SEARCH Executive & Professional recruiting for the marine industry

# COAST ENGINEERING CO.

& ASSOCIATES
CONSULTING ENGINEERS
NAVAL ARCHITECTS & MARINE ENGINEERS
MARINE SURVEYORS

711 West 21st Street Norfolk, Virginia 23517 Telephone 625-2744

# CRANDALL

DRY DOCK ENGINEERS, INC. Railway and Floating Dry Docks; Waterfront Structures Consulting • Design • Inspection Dry Dock Hardware and Equipment

238 Main Street

Cambridge, Mass. 02142



# FRANCIS B. CROCCO, INC.

Marine Consultants, Marine & Cargo Surveyors "Thirty-five Years of Surveying Experience in the Caribbean" Phone: 723-0769 BOX 1411, SAN JUAN, PUERTO RICO Telex RCA 325 2409

# C. R. CUSHING & CO., INC.

NAVAL ARCHITECTS, MARINE ENGINEERS & TRANSPORTATION CONSULTANTS ONE WORLD TRADE CENTER
NEW YORK, N. Y. 10048
432-0033 CABLE: CUSHINGCO TEL: (212) 432-0033



# DESIGN ASSOCIATES, INC.

M. KAWASAKI 3308 Tulane Avenue New Orleans, La. 70119

Naval Architects Marine Management

ment Transportation Consultants
Phone: 822-7430

DESIGNERS & INCORPORATED

NAVAL ARCHITECTS MARINE ENGINEERS

NEW YORK, NEW YORK 10011 (212) 631-7770

P.O. BOX 1080 GALVESTON, TEX. 77550 (713) 502-1002

# M. MACK EARLE, P. E.

COMPLETE MARINE ARCHITECHNICAL SERVICE 301/747-4744 103 Mellor Avenue **BALTIMORE, MARYLAND 21228** 

CHRISTOPHER J. FOSTER, INC.

WORLD-WIDE EXPERIENCE AS DESIGNERS OF GRAVING DOCKS • MARINE STRUCTURES SHIPYARDS • MODERNIZATION • PORT FACILITIES OFFSHORE TERMINALS • FLOATING DRYDOCKS

MARINE ENGINEERS • NAVAL ARCHITECTS CONSULTING ENGINEERS

PORT WASHINGTON NEW YORK 11050 (516) 883-2830 CABLE: "CEFOSTA"

# FRIEDE AND GOLDMAN, INC.

Naval Architects & Marine Engineers SUITE 1414, 225 BARONNE STREET NEW ORLEANS, LA. 70112 523-4621

# GIBBS & COX INC

**NAVAL ARCHITECTS & MARINE ENGINEERS** 21 West Street, New York, N.Y. 10006

Presidential Building, Hyattsville, Maryland 20782

# JOHN W. GILBERT ASSOCIATES, INC.

Naval Architects



Marine Engineers

Brokerage

58 COMMERCIAL WHARF. BOSTON, MASS. 02110

# MORRIS GURALNICK ASSOCIATES, INC.

Naval Architects and Engineers San Francisco, California

# ·J·J·HENRY·co·inc·

NAVAL ARCHITECTS . MARINE ENGINEERS . MARINE SURVEYORS 90 West St., New York, N.Y. 10006 — 943-2870 West Park Dr., Mt. Laurel Industrial Pk., Moorestown, N.J. 08057 609-234-3880 430 South Main St., Cohasset, Mass. 02025 — 617-383-9200

### L K HOMYER

MARINE ARCHITECTURE and ENGINEERING

Box 408 Corona del Mar

(714) 673-6491

6338 Lindmar Dr. P.O. Box 1068 (805) 964-7747

**Naval Architects** Marine Engineers Goleta, Calif. 93017 Hydraulic Ship Lifting & Moving Systems

California 92625

**HYDRANAUTICS** 

### C. T. ILARIUCCI & ASSOCIATES

MARINE SURVEYORS & CONSULTANTS "ANYWHERE IN THE CARIBBEAN"

Tourism Pier #3
San Juan, P.R. 00902
P.O. Box 4351
San Juan, P.R. 00905

Office: 724-7570 722-5508
Home: 723-4013 723-3635
Cable: MARISURV
Telex: 1TT 345 3020
RCA 265 2758

# Jantzen Engineering Co., Inc.

Consulting Engineers Ocean Mining and Dredging

BALTIMORE, MD. (301) 539-7766

PALM BEACH, FLA. (305) 844-6677

# JAMES S. KROGEN

NAVAL ARCHITECT & MARINE ENGINEER Tel. 373-8294

2500 So. Dixie Hwy., Miami, Fla. 33133

# Littleton Research and Engineering Corp.

Consulting and Contract Research in Applied Mechanics Hull Vibration and Shock Noise Control Structural Analysis Hydrodynamics

95 Russell Street, Littleton, Massachusetts 01460 Telephone 486-3526 area code 617

### ROBERT H. MACY

Naval Architect & Marine Engineer Phone: 762-5667 P.O. Box 758

Pascagoula, Mississippi

# MARINE CONSULTANTS & DESIGNERS, INC.

Naval Architects

Marine Engineers

Cable Address: "Midship"

Main Off.: 308 Invest. Insur. Bldg. e Cleveland, O. 44114 e (216) 781-9070

# Marine Design Associates

\_\_NAVAL ARCHITECTS P.O. Box 2674, Palm Beach, Florida 305/655-6360 Designers-Consultants
Commercial Vessels, Trawlers & Yachts

MARINE DESIGN INC. NAVAL ARCHITECTS & MARINE ENGINEERS
Formerly Tams Inc., Established 1865
401 BROAD HOLLOW ROAD (Rt. 110) MELVILLE, L.I., NEW YORK 11746 516 293-4336



TUGS, BARGES, WORK BOATS & CONVERSIONS

### RUDOLPH F. MATZER & ASSOCIATES, INC.



NAVAL ARCHITECTS MARINE ENGINEERS CONSULTANTS **SURVEYORS** 

13891 ATLANTIC BOULEVARD JACKSONVILLE, FLORIDA 32225 TWX 810-828-6094 (904) 246-6438

# McCLAIN MARINE SERVICE

Hydrographic & Construction Surveyors

Pre-dredging & After-dredging soundings River, Harbor & Offshore Profiles • Commercial diving New York Area 2 Hazel Place (201) 787-9152 Hazlet, New Jersey 07730 (305) 299-2114

JOHN J. McMULLEN

ASSOCIATES, INC. Naval Architects-Marine Engineers-Consultants

NEW YORK HAMBURG MADRID

### GEORGE E. MEESE

NAVAL ARCHITECTS CONSULTANTS

MARINE ENGINEERS SURVEYORS

DESIGNS FOR YACHTS AND COMMERCIAL VESSELS WOOD — ALUMINUM — STEEL — PLASTIC TELEPHONE COLONIAL 3-4054

194 ACTION ROAD ANNAPOLIS, MARYLAND

Designer of Marine Liquid Level Gauging METRITAPE®

for: CARGO . BALLAST . FUEL OIL . LUBE OIL . DRAFT . TRIM . BILGE . TIDE & WAVE Remote Reading . Analog Digital . Indep. of Sp. Gr METRITAPE, Inc. W. Concord, Mass. 01742 • 617-369-7500

### ROBERT MOORE CORPORATION

# MARINE ENGINEERS

350 Main Street, Port Washington, N.Y. 11050 (516) 883-7660



CONSULTANTS

**Eastern Representatives:** STAR IRON & STEEL CO. Tacoma, Washington

Custom Cranes & Hoists • Bridge, Gantry, Portal,
Revolving, Container Handling

NAVAC, INC.—Naval Architect Visual Aid Company P.O. Box 781, Manor Branch NEW CASTLE, DELAWARE 19720 302/322-1243 609/234-0898

- MODELS -MACHINERY SPACE • ANCHOR HANDLING • TANK TEST SHELL PLATING • EXPERIMENTAL • DISPLAY

# NICKUM & SPAULDING ASSOCIATES, INC.

Naval Architects and Marine Engineers

71 Columbia Street, Seattle, Wash. 98104 (206) 622-4954

### OCEAN-OIL INTERNATIONAL **ENGINEERING CORPORATION**

3019 Mercedes Blyd., New Orleans, Louisiana 70114, U.S.A. NAVAL ARCHITECTS • MARINE BROKERS



Hector V. Pazos, P.E. 504/367-4072 504/366-9998



DRYDOCKS AND TRANSFER SYSTEMS

PEARLSON ENGINEERING CO., INC. P.O. BOX 8/MIAMI, FLA. 33156/(305) 271-5721 TELEX: 051-9340/CABLE: SYNCROLIFT

# S. L. PETCHUL, INC. Naval Architect - Marine Surveyor

8-D South New River Drive East Ft. Lauderdale, Florida 33301 • (305) 525-4991

# total FIBERGLASS services

- Nav. Arch./Engineering
- Protypes, Models
- New Designs, Shipalts Navy, CG & Comm'l Specs
- Repair Surveys Conversions
- SIDNEY MERRITT POLHEMUS

Ballouville Rd. RFD 2 Dayville, Conn. 06241 (203)774-1116,

### POTTER & McARTHUR, INC. NAVAL ARCHITECTS - CONSULTING ENGINEERS

Design • Survey • Brokerage RGD • Automation • EDP Marine Management Systems SALES Marine Equipment

253 Northern Ave., Boston, Mass. 02210 617-542-0850

### M. ROSENBLATT & SON, Inc. **NAVAL ARCHITECTS** MARINE ENGINEERS

NEW YORK CITY 350 Broadway (212) 431-6900

SAN FRANCISCO 657 Mission St. (415) EX 7-3596

### SCHMAHL AND SCHMAHL, INC.

Marine Surveyors—Average Adjusters— Technical Consultants HULL-ENGINE-CARGO-P & I 1209 S.E. Third Avenue Fort Lauderdole, Florida 33316 (305) 522-0689 Miami Line 944-4512 Telex 51-4489

# GEORGE G. SHARP CO.

MARINE ENGINEERS NAVAL ARCHITECTS



SYSTEMS ANALYSTS MARINE SURVEYORS

100 CHURCH STREET NEW YORK, N.Y. 10007 (212) 732-2800

# T.W. SPAETGENS

CONSULTING VIBRATION ENGINEER

- Torsional Vibration
   Vibration Isolation
- Hull Vibration
  Fatigue Stress Analysis
- Our 24th Year Serving U.S. Clients
- 156 W. 8th Ave. Vancouver 10, Canada 604-879-2974

# R. A. STEARN INC.

NAVAL ARCHITECTS & MARINE ENGINEERS 100 lowa Street

Sturgeon Bay, Wisconsin

# richard r. taubler

NAVAL ARCHITECTS/MARINE ENGINEERS 44 COURT STREET/BROOKLYN, NEW YORK 11201 (212) 522-2115

### H. M. TIEDEMANN & COMPANY, INC.

NAVAL ARCHITECTS—MARINE ENGINEERS SURVEYORS—CONSULTANTS—R&D ONE STATE STREET PLAZA NEW YORK, NEW YORK 10004 (212) 944-5532

# WEATHER

Exclusively for the Maritime Industry

# WEATHER ROUTING, INC.

90 Broad Street, New York 4, N.Y. Tel.: HA 5-9644 Cable address: WEATHERWAY

### WHITMAN, REQUARDT AND **ASSOCIATES** • ENGINEERS

Complete Engineering Services SHIPBUILDING FACILITIES WATER FRONT STRUCTURES

BALTIMORE

MARYLAND

# Modular Systems, Inc. **Issues New Brochure** On Packaged Fluid Systems

A new brochure, devoted to packaged fluid systems, has been issued by Modular Systems, Inc., 1259 Route 46, Parsippany, N.J. 07054. In the marine field, the applications for these systems encompass oil (fuel, lubricating and hydraulic), water (fresh, salt and potable), vacuum priming and in fact, any piping system that is packageable.

Modular Systems points out that any shipowner or operator can produce his own fluid system but reveals graphically hundreds of operations in the average system on which scores of individuals consume thousands of manhours to do so. These involve costly personnel in the engineering, procurement and production departments. The result, MSI claims, will always be a system that occupies more space and costs considerably more than one engineered and produced by their experienced engineers and skilled craftsmen.

The purchaser's engineering department need only prepare one specification for the performance and functional requirements of the required system and issue only one purchase order. MSI does everything else and f livers one integrated package, ready for installation. Most important, should a problem arise with an MSI System, the owner or operator need waste no time in trying to solve it because MSI assumes all responsibility for the entire system.

# French Built Ship Carries First LNG Brunei To Japan —Six More Ships To Be Built

The first cargo in the multimillion dollar scheme to export liquefied natural gas from Brunei to Japan was loaded on the new LNG carrier Gadinia at Lumut, Brunei, on December 9. Under the scheme, some 95-million tons of pollution-free LNG will be delivered to Japan over the next 20 years. The delivered value of the LNG will total more than (U.S.) \$2.6

The Gadinia, which loaded some 75,000 cubic meters of LNG, is the first of seven such specialized ships to be built. They will be on charter by Shell Tankers (U.K.) Limited to Coldgas Trading Limited, a company jointly owned by Royal Dutch/Shell and Mitsubishi interests. Coldgas Trading purchases the LNG from Brunei LNG Limited, whose shareholders are the Brunei Government, Mitsubishi, and a Royal Dutch/Shell Group company. Brunei LNG owns and operates the liquefaction plant at Lumut, Brunei. The natural gas for the plant is supplied by Brunei Shell Petroleum Company Limited from its offshore fields.

Tokyo Electric, Tokyo Gas, and Osaka Gas contracted in 1970 to purchase 3.7-million tons of LNG per annum by 1976, and agreement in principle was reached early last year for an additional 1.5-million tons per annum from 1975. The first contractual year starts in April, but meanwhile running-in of the system is tak-

ing place. The Gadinia was constructed at Chantiers de l'Atlantique, Saint Nazaire, France, which will also build three more of the ships. The other ships are also being constructed in France, one at Chantiers Navals de la Ciotat, La Ciotat, and two others at Constructions Navales et Industrielles de la Mediterrannee at La Seyne. All of these ships are expected to be in operation by early 1976.

The approximate measurements and principal characteristics of the Gadinia are: length, 843 feet; beam, 115 feet; draft, 31 feet; shaft horsepower. 20,800, and a service speed of 17-18 knots. The dimensions are approximately those of a 100,000-dwt crude carrier.

The first of the five liquefaction "trains" of Brunei LNG's plant at Lumut was brought on stream in October 1972. The construction of the plant and all related facilities is being carried out under Shell's technical direction. The main construction contractors are Japan Gasoline of Tokyo, in association with Procon Incorporated of Des Plaines, U.S.A. The Air Products and Chemicals Inc. cryogenic design was selected for the liquefaction process.

Two 28-inch lines bring the gas ashore from the southwest Ampa gas field some 12 miles out from shore.

After liquefaction, which is carried out by cooling the gas to minus 161 degrees centigrade, the LNG is piped into storage at Lumut and then loaded over the stern of the LNG carrier moored at the end of a 21/2-mile-long jetty, necessary to reach the required depth of

On completion of the 2,500-mile voyage to Japan, the LNG is delivered ex-ship to the three customers at their receiving, storage and regasification terminals. When the system is in full operation, there will be more than 150 cargoes per year delivered to Japan.

When regasified, LNG vaporizes into 600 times its liquid volume. The Brunei natural gas has a calorific value approximately double that of the town gas now used in Japan. One cargo of LNG from Brunei would fulfill the needs of well over 100,000 homes in Japan for one year at today's average domestic rate of consumption.

# Frank Nemec Steps Up To Vice Chairman Of Lykes Bros.; W.J. Amoss Jr. Named President





Frank A. Nemec

W.J. Amoss Jr.

Joseph T. Lykes Jr., chairman of Lykes-Youngstown Corporation, has announced seven executive appointments made by the board of directors at a recent meeting in New Orleans, La

George S. Kimmel, of New Orleans, vice president and comptroller of LYC and vice president-finance of its steel producing subsidiary, Youngstown Sheet and Tube Co., was named to the LYC board of directors to fill the vacancy created by the retirement of Solon

Frank A. Nemec, New Orleans, president of LYC and chairman and chief executive officer of Youngstown Steel, steps up to become vice chairman of Lykes Bros. Steamship Co., Inc., another principal LYC subsidiary.

W.J. Amoss Jr., New Orleans, succeeds Mr. Nemec as president of the Lykes shipping organization. He was formerly executive vice president.

Mac G. Bulloch Jr., also of New Orleans, becomes vice president-operations of Lykes Lines, following the recent death of R.T. Reckling. Mr. Bulloch was assistant vice president of Lykes.

Jennings R. Lambeth, Youngstown, Ohio, becomes the new president of Youngstown Sheet and Tube Co., succeeding Mr. Nemec in this post. Mr. Nemec retains his post as chairman and chief executive officer. Mr. Lambeth was senior vice president-marketing.

R.C. Rieder, Dallas, senior vice presidentmanufacturing of Youngstown Steel and president of its Continental Emsco Division, was one of two executive vice presidents named to Youngstown Sheet and Tuke Co

Youngstown Sheet and Tube Co.

Thomas A. Cleary Jr. of Youngstown, Ohio,
was the other executive vice president of
Youngstown Steel named. He was formerly
senior vice president-operations.

Ocean-Oil International Announces Expansion Plans

Hector V. Pazos, P.E., president of Ocean-Oil International Engineering Corporation, has announced that Ocean-Oil is entering the marine brokerage activity on an international basis in addition to its present services.

For the past two years, this company has been primarily engaged in naval architecture consultation, with emphasis on the application of computers. Its expertise also includes marine salvage operations; marine loss prevention; safety analysis and design for towing operations; stress analysis, as well as vibration analysis.

As marine brokers, Ocean-Oil has compiled an extensive listing of vessels for sale: fishing boats, tugboats, barges, coasters, ferryboats, tankers, etc.

Mr. Pazos emphasizes that Ocean-Oil can assist clients looking for a vessel either as consultants or as brokers. As consultants, they can assist a client by applying their expertise in naval architecture, making an impartial survey of the vessel or vessels under consideration, incorporating any technical recommendations, sketches, drawings or other additions of benefit to the client from an engineering point of view.

The naval architecture firm is moving to larger offices located at 3019 Mercedes Boulevard, New Orleans, La. 70114.

\$1 Million To Western Gear For Motion Control Systems On North Sea Drill Rigs

Western Gear Corporation has received an order in excess of \$1 million from Sphere Overseas Supply, Inc., acting as agent for Waage Drilling A/S and Oslo Drilling A/S, for two shipsets of the firm's Pipemaster line of heave compensators, riser tensioners, and guideline tensioners for use in offshore drilling under severe sea conditions.

The order is the first for the advanced proprietary systems and will be manufactured by the firm's Heavy Machinery Division in Everett, Wash.

The units will be installed on two huge selfpropelled semisubmersible offshore rigs being built by Avondale Shipyards at Morgan City, La., and by the Aker Group in Norway. Both will be completed in 1973 at a cost of about

\$25 million each.

One rig, the Waage Drill II, will be operated by a subsidiary of Santa Fe International Corporation in a joint venture with Waage Drilling A/S & Co. of Oslo, Norway. The other, the Odin, will be owned by Oslo Drilling A/S and will be operated by Bow Valley Industries, Ltd.

The units are among the first to be designed specifically for all-weather year-round use and will operate in rigorous climatic conditions of the North Sea, where activities are now limited by severe weather.

From keel to drilling deck the rigs will measure 152 feet, with another 160 feet for the drilling mast. The vessels will be 320 feet long and 293 feet wide, will house 77 men, and are equipped for drilling to 25,000 feet.

The Western Gear Pipemaster heave compensator, recently introduced to the offshore oil drilling industry, acts somewhat like a giant shock absorber. The device cancels out the relative motion between the ship and the ocean floor caused by wave action, thus maintaining constant drill bit position and pressure.

The riser tensioner system automatically maintains a constant upward pull on the riser pipe, which is unsupported from the drilling platform to the ocean floor wellhead. The guideline tensioners are positioned on the rig floor and regulate tension on the guidelines extending to the base plate on the ocean floor. Both systems automatically compensate for the heave of the vessel and maintain tension within narrow limits, adjustable relative to the depth of the water.


Both rigs will have heave compensators with a 20-foot stroke, riser tensioners with 80,000 pounds of line pull and 50-foot stroke, and guideline tensioners with 16,000 pounds of line pull and 50-foot stroke.

As self-propelled rigs with a draft of 25 feet when under way, the Waage drilling vessels will have an unassisted speed of about seven knots with 8,000 shaft horsepower.

The Waage firm is associated with the Norwegian shipowners, Hagb. Waage, managers of Rederiaktieselskapet Ruch, Waages Tankrederi A/S, and Waages Tankrederi: II A/S. The Waage group owns a large fleet of oil tankers comprising more than 1,200,000 tons.

Oslo Drilling has the following partners: Home Oil Co., Calgary; Bow Valley Industries, Ltd, Calgary; Wilh. Wilhelmsen, Oslo, Norway, and Hagb. Waage, Oslo, Norway. Both rigs will fly the Norwegian flag.

# WE'RE IN HOT WATER!




...and fuel oil
...and lube oil
...and compressed air
...and sea water
...and hydraulic oil

...and you name it
We're specialists in pre-pack-

aged fluid systems.
You wouldn't buy parts to build your own radar system.
Then why buy them to build an auxiliary piping system?

Consult us. We'll show you how we can furnish a system that will cost less, occupy less space and take less time than one you might build yourself.



# MODULAR SYSTEMS, INC.

1259 ROUTE 46 PARSIPPANY, NEW JERSEY 07054 PHONE: 201/335-4154 TELEX: 138562

A subsidiary of Warren Pumps, Inc.



BOSTON YARD

Gen. Supt. J. T. Cohan Gen. Mgr. G. S. Hamilton Chief Est. W. J. Vance Chief Neg. G. H. Jordan

HOBOKEN YARD
Gen. Supt. G. S. Bottino
Chief Est. C. R. Wolfe
Gen. Mgr. J. D. Ingham
Asst. to Gen. Mgr. J. LaRocca
Chief Neg. J. Burrowes





BALTIMORE YARD

Gen Mgr. W. E. Shade Asst. Gen. Mgr. E. F. Adler Asst. to Gen. Mgr. J. B. Platner Gen. Supt. W. F. Murr

NEW YORK
SHIP REPAIR SALES
Mgr., Ship Repair Sales,
C. R. Wise
Asst. to Mgr., Ship Repair
Sales, L. W. Gomlick





BEAUMONT YARD

Gen. Mgr. J. O. Crooke Asst. Mgr. R. A. Leaf Gen. Supt. V. R. Holland Supv., Estm., J. E. Gordon

SAN PEDRO YARD Sales Engr. C. B. Karfs Gen. Mgr. A. J. Maloney Asst. Mgr. J. J. Brangan Sales Engr. D. L. Shortt





SAN FRANCISCO YARD

Gen. Mgr. P. G. Filip Asst. to Gen. Mgr. R. B. Mayhugh Asst. to Gen. Mgr. H. Davidsen Gen. Supt. J. S. Patterson Supt., Ship Repair, W. Hamilton

# Trust your Ship with Bethlehem PEOPLE

It takes good people to make a good yard. At the Bethlehem yards, facilities are secondary... they're significant because we have good people to operate them. It's because of our people—not our docks or machines—that our repair work is so thoroughly professional. It's because of our people that we can fit emergency jobs into tight schedules, and can regularly match deliveries to promises.

The many services offered by the Bethlehem repair yards are services you can trust. They're offered by trustworthy people ... Bethlehem people. Why not get to know us?



# BETHLEHEM STEEL

Shipbuilding

Executive Offices:

Bethlehem, PA 18016 Telephone: (215) 694-2424 Sales Offices: 25 Broadway, New York, NY 10004

Telephone: (212) 344-3300 Cables: BETHSHIP

### Bethlehem Shipyards:

Drydocks in Baltimore, New York, Boston, Los Angeles, and San Francisco Harbors, and at Beaumont, Texas.

Building Ways at Sparrows Point, Md.; Beaumont, Texas; San Francisco, Calif.; and Singapore.

# SNAME Hawaii Section First Meeting Of New Season Gets Report On Floating Cities

The first meeting of a new season for the Hawaii Section of The Society of Naval Architects and Marine Engineers was recently held at the Waikiki Elks Club.

Members, their ladies and guests were presented an up-to-date report on the "Floating Cities" concept by **Guy Rothwell**, chief engineer, Systems Sciences Division, Oceanic Institute. Mr. **Rothwell's** report supplemented a presentation at an earlier date before the Hawaii Section by Dr. **John P. Craven**, dean of marine programs at the University of Hawaii, and Hawaii's executive director for marine affairs. The two-part presentation by Dr. **Craven** and Mr. **Rothwell** dealt with the concept, history and the actual building and launching of a 1/20 scale model of the new design.

Dr. Craven's presentation described how a Japanese architect has been promoting the idea of floating cities in order to alleviate the serious overcrowding of the seashore land areas in Japan, and that Japan may collaborate with the United States on one 100,000-ton module. This module could be ready for the 1975 Okinawa Fair, then used later with similar modules for a proposed 1978 exposition date in Hawaii. The uncertainty is mostly financial—the estimated cost of a module is about \$10 million.

In order to test feasibility, the Oceanic Institute received a grant of \$85,000, which is being used to construct and test the 150-ton, 1/20th scale model. About \$100,000 in labor and materials has already been contributed by local Hawaiian industry and much labor has been contributed by University of Hawaii

The proposed full-size Hawaii Exposition

Floating Platform is expected to support a total population of 50,000—10,000 permanent residents, plus up to 40,000 visitors.



Taking part in the meeting, left to right: Rear Adm. Kenneth E. Wilson, USN, outgoing chairman of the Hawaii Section; Dr. John Craven, dean of marine programs at the University of Hawaii, speaker, and Dr. Manley St. Denis, University of Hawaii, discusser.

Mr. Rothwell described some of the engineering considerations in the design. After analyzing problems and security of a permanent moor, it was decided to use dynamic positioning to maintain a station about three miles offshore from Waikiki, with hydrofoil boats for main passenger service. Individual bottleshaped flotation cells are designed for low wave response and reinforced concrete is proposed as the most practical construction for Hawaiian industry. Assembly and launching of each cell would be from a special semisubmersible barge (or floating drydock).



Also participating, left to right: Ian M. Smith, incoming chairman of the Section; Guy Rothwell, chief engineer, System Sciences Division, Oceanic Institute, Hawaii, speaker, and Comdr. D.F. Hayman Jr., USN, papers chairman.

The submerged portion of the flotation cells can house all power stations, propulsion machinery, waste disposal and service systems, plus ample warehousing space. The dynamic positioning system will present residents with constantly changing vistas as well as sun exposure.

During the discussion period, questions were raised about the total cost for, say 20,000 residents. Mr. Rothwell estimated about \$500 million which, on a cost per resident of about \$25,000, seems economical in comparison with a land city. The cost estimate was based on a 30-module complex; each module consisting of three flotation bottles and structure.

# Singapore Shipyard Seeks Manufacturing Partnerships

Sembawang Shipyard (Pte.) Ltd., Singapore, has issued a brochure titled "Industrial Investment Potential, Singapore". Sembawang is seeking manufacturing partnerships and is offering land, buildings, plants and engineering and administrative facilities.





# TURECAMO COASTAL & HARBOR TOWING CORP.

1752 SHORE PARKWAY, BROOKLYN, N.Y. 11214



BOSTON YARD

Gen. Supt. J. T. Cohan Gen. Mgr. G. S. Hamilton Chief Est. W. J. Vance Chief Neg. G. H. Jordan

HOBOKEN YARD Gen. Supt. G. S. Bottino Chief Est. C. R. Wolfe

Chief Est. C. R. Wolfe Gen. Mgr. J. D. Ingham Asst. to Gen. Mgr. J. LaRocca Chief Neg. J. Burrowes



BALTIMORE YARD

Gen Mgr. W. E. Shade Asst. Gen. Mgr. E. F. Adler Asst. to Gen. Mgr. J. B. Platner Gen. Supt. W. F. Murr

NEW YORK SHIP REPAIR SALES Mgr., Ship Repair Sales, C. R. Wise Asst. to Mgr., Ship Repair Sales, L. W. Gomlick





BEAUMONT YARD

Gen. Mgr. J. O. Crooke Asst. Mgr. R. A. Leaf Gen. Supt. V. R. Holland Supv., Estm., J. E. Gordon

SAN PEDRO YARD Sales Engr. C. B. Karfs Gen. Mgr. A. J. Maloney Asst. Mgr. J. J. Brangan Sales Engr. D. L. Shortt





SAN FRANCISCO YARD

Gen. Mgr. P. G. Filip Asst. to Gen. Mgr. R. B. Mayhugh Asst. to Gen. Mgr. H. Davidsen Gen. Supt. J. S. Patterson Supt., Ship Repair, W. Hamilton

# Trust your Ship with Bethlehem PEOPLE

It takes good people to make a good yard. At the Bethlehem yards, facilities are secondary... they're significant because we have good people to operate them. It's because of our people—not our docks or machines—that our repair work is so thoroughly professional. It's because of our people that we can fit emergency jobs into tight schedules, and can regularly match deliveries to promises.

The many services offered by the Bethlehem repair yards are services you can trust. They're offered by trustworthy people ... Bethlehem people. Why not get to know us?



# BETHLEHEM STEEL

Shipbuilding

Executive Offices:

Bethlehem, PA 18016
Telephone: (215) 694-2424
Sales Offices: 25 Broadway,
New York, NY 10004



Telephone: (212) 344-3300 Cables: BETHSHIP

### Bethlehem Shipyards:

Drydocks in Baltimore, New York, Boston, Los Angeles, and San Francisco Harbors, and at Beaumont, Texas.

Building Ways at Sparrows Point, Md.; Beaumont, Texas; San Francisco, Calif.; and Singapore.

# Do you feel a machine could do your job?

☐ Yes. ☐ No.



We don't think so.

Because you're a decisionmaker. Machines don't make
decisions.

The reason we know you're a decision-maker is because, otherwise, you wouldn't be getting this magazine to read.

The publisher has qualified

you to receive it because he has established that you are in a job and in a business which the editors have in mind when they put the magazine together.

You're important to the advertisers, too. When they, too, have your job in mind, they're better able to design ads to meet your informational needs.

And that's where BPA comes in. BPA audits the circulation records of publications to make sure they are correct and up to date—that you, for example, are qualified and are still on the job.

The BPA symbol on a magazine you're reading means you're *more* than a machine.

# BPA

Business Publications Audit of Circulation 360 Park Avenue So., New York, N.Y. 10010

This symbol means:
edited for businessmen
audited to make sure the records are correct



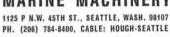
### WAGNER

# **Hydraulic Steering Systems**

for ocean tugs, trawlers, freighters and work boats . . . up to 350 feet

Smooth, shock-free hydraulic steering for careful maneuvering and heavy duty service. Systems include combination manual/power steering gears, hydraulic telemotor systems for nozzle steering, remote two-speed rudder rate control, and wheel, lever and autopilot controls. Thoroughly reliable, proven in 30 years service. Built to ABS and Lloyds standards.

# WM. E. HOUGH COMPANY MARINE MACHINERY





# Fort Schuyler President Reviews Regiment Of Kings Pointers



Reviewing officer Rear Adm. Sheldon H. Kinney, USN (ret.), President, State University Maritime College, Fort Schuyler, N.Y., is shown above (left) with Rear Adm. Arthur B. Engel, USCG (ret.), Superintendent, USMMA. In the rear (left to right), are Capt. Victor E. Tyson, Assistant Superintendent; Capt. Edward W. Knutsen, Commandant, and Capt. Janus Poppe, Dean.

Rear Adm. Sheldon H. Kinney, USN (ret.), who assumed the presidency of State University Maritime College, Bronx, N.Y., on September 1, was the reviewing officer at a November Formal Review at the U.S. Merchant Marine Academy.

Admiral Kinney was invited to review the Kings Pointers by Rear Adm. Arthur B. Engel, USCG (ret.), Kings Point Superintendent. Prior to being President of Fort Schuyler and his retirement from the Navy, Admiral Kinney headed the Pacfleet, Cruiser-Destroyer. He was also Deputy Chief, USN Personnel, and served as Commandant of Midshipmen at Annapolis, 1963-67.

The Fort Schuyler President inspected the Regiment of Midshipmen, accompanied by Regimental Commander David Pasciuti, White Plains, N.Y.

Included among the guests of Admiral Engel were his brother, Vice Adm. Benjamin F. Engel, Commander, Atlantic Area, U.S. Coast Guard, and Maj. Gen. John M. Hightower, Commanding General, Fort Hamilton, N.Y.

Navire Cargo Gear A/B Signs Sales Agreement With Philip C. Speer & Associates

Philip C. Speer & Associates, Inc., Stamford, Conn., has entered into a sales agreement with Navire Cargo Gear A/B of Goteborg, Sweden. Navire products, which include hatch covers of every kind, stern ramps and liquid cargo handling systems, will be offered to American-based shipowners building abroad. Navire, a total service company with a worldwide engineering and manufacturing organization, has pioneered the design and fabrication of very large capacity stern ramps for the innovative roll-on/roll-off vessels.

# Jones Oregon Stevedoring Names Capt. Mansavage

Earl F. Weiss, president of Jones Oregon Stevedoring Company of Portland, Ore., has announced that Capt. Ted Mansavage has been named vice president of operations.

Captain Mansavage joined Jones in 1953, serving in the capacity of gear locker superintendent, and later as superintendent aboard vessels, and became general superintendent of the company in January 1970.

In 1946, Captain Mansavage joined Coastwise Line and rose to the position of master aboard their vessels until he joined Jones Oregon Stevedoring Company.

# OCEANIC ELECTRIC PRODUCTS



"Over A Half Century of Service in the Marine Industry"

Oceanic products are manufactured to meet the requirements of U.S.C.G. Electrical Engineering Regulations.



NON WATERTIGHT
SWITCHES AND RECEPTACLES
Call or Write for Complete Catalog

OCEANIC
ELECTRICAL MFG. CO., INC.
Sole Manufacturers of Oceanic Electric Products
157-159 PERRY ST., NEW YORK, N.Y. 10014 • WA 9-3321

# SHIP PARTS

MARINE EQUIPMENT

# BARGES

SALE OR LEASE

ALMOST ANY SIZE OR TYPE
ALSO BARGE CRANES AVAILABLE

Various Whirley Cranes Available Washington / Americans

### **Now Dismantling**

Victories - Aircraft Carriers
Destroyers - C-3 Cimavis
Winches plus Booms, Engine Parts
Surplus Ship Parts and Supplies Available

# SCHNITZER

4012 N.W. FRONT • PORTLAND, OREGON PHONE: (503) 224-9900

Mailing Address: 3300 N.W. Yeon Ave. W.U. Telex: 36-0144 PTL Cable Schnitzerbro, Portland

# **SNAME Hawaii Section** First Meeting Of New Season **Gets Report On Floating Cities**

The first meeting of a new season for the Hawaii Section of The Society of Naval Architects and Marine Engineers was recently held at the Waikiki Elks Club.

Members, their ladies and guests were presented an up-to-date report on the "Floating Cities" concept by Guy Rothwell, chief engineer, Systems Sciences Division, Oceanic Institute. Mr. Rothwell's report supplemented a presentation at an earlier date before the Hawaii Section by Dr. John P. Craven, dean of marine programs at the University of Hawaii, and Hawaii's executive director for marine affairs. The two-part presentation by Dr. Craven and Mr. Rothwell dealt with the concept, history and the actual building and launching of a 1/20 scale model of the new design.

Dr. Craven's presentation described how a apanese architect has been promoting the idea of floating cities in order to alleviate the serious overcrowding of the seashore land areas in Japan, and that Japan may collaborate with the United States on one 100,000-ton module. This module could be ready for the 1975 Okinawa Fair, then used later with similar modules for a proposed 1978 exposition date in Hawaii. The uncertainty is mostly financial-the estimated cost of a module is about \$10 million.

In order to test feasibility, the Oceanic Institute received a grant of \$85,000, which is being used to construct and test the 150-ton, 1/20th scale model. About \$100,000 in labor and materials has already been contributed by local Hawaiian industry and much labor has been contributed by University of Hawaii students.

The proposed full-size Hawaii Exposition

Floating Platform is expected to support a total population of 50,000—10,000 permanent residents, plus up to 40,000 visitors.



Taking part in the meeting, left to right: Rear Adm. Kenneth E. Wilson, USN, outgoing chairman of the Hawaii Section; Dr. John Craven, dean of marine programs at the University of Hawaii, speaker, and Dr. Manley St. Denis, University of Hawaii, discusser.

Mr. Rothwell described some of the engineering considerations in the design. After analyzing problems and security of a permanent moor, it was decided to use dynamic positioning to maintain a station about three miles offshore from Waikiki, with hydrofoil boats for main passenger service. Individual bottleshaped flotation cells are designed for low wave response and reinforced concrete is proposed as the most practical construction for Hawaiian industry. Assembly and launching of each cell would be from a special semisubmersible barge (or floating drydock).



Also participating, left to right: Ian M. Smith, incoming chairman of the Section; Guy Rothwell, chief engineer, System Sciences Division, Oceanic Institute, Hawaii, speaker, and Comdr. D.F. Hayman Jr., USN, papers

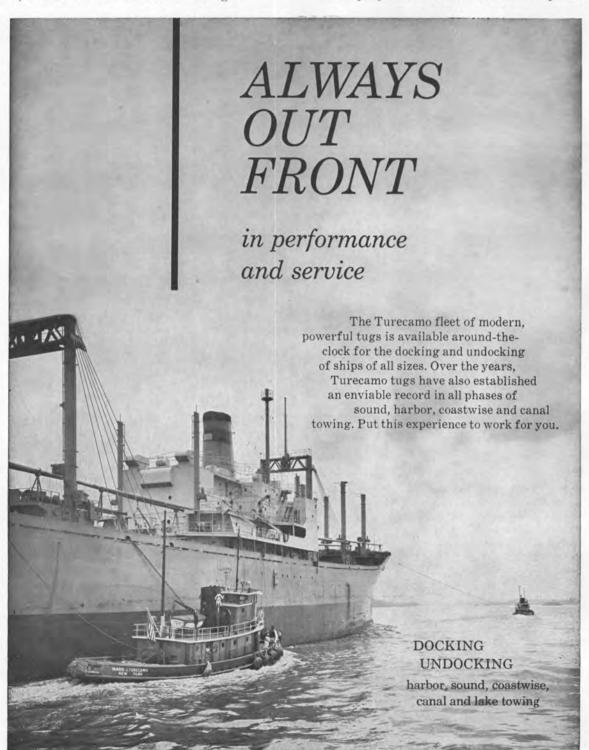
The submerged portion of the flotation cells can house all power stations, propulsion machinery, waste disposal and service systems, plus ample warehousing space. The dynamic positioning system will present residents with constantly changing vistas as well as sun ex-

During the discussion period, questions were raised about the total cost for, say 20,000 residents. Mr. Rothwell estimated about \$500 million which, on a cost per resident of about \$25,-000, seems economical in comparison with a land city. The cost estimate was based on a 30-module complex; each module consisting of three flotation bottles and structure.

# Singapore Shipyard Seeks Manufacturing Partnerships

Sembawang Shipyard (Pte.) Ltd., Singapore, has issued a brochure titled "Industrial Investment Potential, Singapore". Sembawang is seeking manufacturing partnerships and is offering land, buildings, plants and engineering and administrative facilities.

A copy of the brochure may be obtained by contacting the Managing Director, Sembawang P.O. Box 3, Singapore 27.





# TURECAMO COASTAL & HARBOR TOWING CORP.

1752 SHORE PARKWAY, BROOKLYN, N.Y. 11214 TEL: ES 2-5200

TRANSPORTATION CO., \* TRANSPORTATION CORP. \* SHIPPARD CO., INC. \* B. TURECAMO TANKERS, INC.

# ZIDELL Z

EXPLORATIONS, INC.





# MARINE EQUIPMENT

(503) 228-8691 3121 S.W. Moody

Portland, Ore. 97201 Telex: 36-0503

# **VALUES**

# **AXIAL FLOW FANS**



Rebuilt Guaranteed LaDel, STURTE-VANT etc.

In 440 AC, in 115 DC, and in 230 DC, and i nsizes 1 HP through 20 HP. Completely reconditioned.

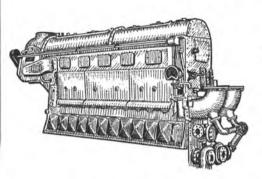
EXAMPLE LISTING:

Size	A1/4	Size	A3	Size	A8
Size	A1/2	Size	A4	Size	A10
Size	AT	Size	A5	Size	A12
Clas	82	Cina	AZ	Cina	ATE

# SPERRY GYRO COMPASSES


SPERRY MARK 14, Model 1 Gyro Compasses, used, good, complete with Master Compass, with Binnacle, Amplifier panel, control panel, carbon pile voltage regulator, motor generator set, alarm panel, and repeaters with mounts.

# MARINE DIESEL ENGINES



MATCHED PAIR . . . FAIRBANKS-MORSE Model 38D8-1/8-1 Port; 1 Starboard. Used condition, 1800 HP, 800 RPM, 2 cycle, 81/2" bore, 10" stroke, Air Start. Complete with Westinghouse Reduction Gears, 2.216:1 ration-with Hydraulic Coupling.

# FIRE PUMPS AIR COMPRESSORS



2-BUDA, Model 6-LD-468, Diesel Engines, 6 cylinders, 100 BHP, Marine, Gardner-Denver. centrifugal Pumps, Bronze, horizontally split case, 100 GPM, 280' head, 6" suction and 5" discharge.

Steel Watertight DOORS

Used, Good Condition, Trimmed

Frames. Many sizes available, priced reason-

able. Some Typical Prices shown below. Please Inquire for other sizes. 26"x48"-4 Dogs-\$60.00 ea. 26"x57"-6 Dogs-\$80.00 ea. 26"x60"-4 Dogs, 6 Dogs-\$86.00 ea. 26"x66"-6 Dogs, 8 Dogs-\$100.00 ea.


**CARGO HOISTER BLOCKS** 

26"x66"-Q.A. Type-\$175.00 ea.

5 fon rated, Steel, as removed from surplus ships. Manufactured by: Young, Draper, etc., 12" & 14" sizes.

\$42.00 ea.

\$49.50 each with pull test certificates



2-GARDNER-DENVER, 150 CFM, 125 PSI, Class WB, Size 7x53/4x5, with Diehl Motors, 45 HP, 230 Volts DC, 870 RPM, 167 Amperes.

3-INGERSOLL-RAND, Size 5x5x4x 4, 50 CFM, 150 PSI, with G.E. Motor, 20 HP, 440/3/60.

1—INGERSOLL-RAND, Size  $4x1\frac{1}{2}x$   $3\frac{1}{2}$ , 10 CFM, 600 PSI, with Diehl Motor,  $7\frac{1}{2}$  HP, 120 Volts DC.

2—WESTINGHOUSE AIR BRAKE Steam, Size 11x11x12, approxi-mately 60 CFM at 100 PSI.

1—INGERSOLL-RAND, Model 40B, 155 CFM, 110 PSI, 870 RPM, with 40 HP Motor, 230 DC.

1-WORTHINGTON, 20 CFH, 3000 PSI, 4 stage, 585 RPM, with Worthington Steam Turbine, 47 HP, 5502

# Electro - Mechanical STEERING GEAR


1—SPERRY No. 2, 5 HP, 230 Volts DC, complete with Steering Winch, Controller Panel, Ballast Resistor, Electro-Mechanical Steering Stand -with Steering Wheel (with Pullout Knob).

# HYDRAULIC




Bore	Overall Stroke	Rod Diameter	retracted length	Action
10"	12"	3.75"	451/2"	double
10"	26"	3.75"	581/2"	single
2"	8"	11/2"	20"	double
2.5"	15"	1.12"	251/2"	double
3"	8"	1.37"	151/2"	double
6"	8'	4"	144"	double

# MARINE DIESEL GENERATORS



4—COOPER-BESSEMER, Marine . . . Model FSN 6, 6 cylinders, 375 HP, 900 RPM with General Electric generators, 250 KW 440/


6-SUPERIOR Diesel Engines . . . Model GBD8 Marine, 150 HP, 1200 RPM, 8 cylinder, with Delco Generators, 100 KW, 120/ 240 DC.



4-GENERAL MOTORS, Model 3-268A, marine, 150 BHP, 1200 RPM, 3 cylinders, with 100 KW Generators, 450/3/60.

3—GENERAL MOTORS, Model 3-268 A, Marine, 150 HP, 1200 RPM, 3 cylinders, with Allis-Chalmers Generators, 100 KW, 120/240 DC.

# TURBINE GENERATORS



4-GENERAL ELECTRIC, 525 PSI, with G.E. Generator, 250 KW, 440/3/60.

1-GENERAL ELECTRIC, with G.E. Generator, 350 KW, 440/3/60.

3-GENERAL ELECTRIC, Type ATB-2, 1250 KW, 440/3/60.

-GENERAL ELECTRIC, Type FN3-FN20, 500 KW, 450/3/60.

-WORTHINGTON, 225 PSI, 397°F, 6510 RPM, with Westinghouse Generator, 150 KW, 120 DC, 1250 Amperes.

6—WESTINGHOUSE, 200 PSI, with Westinghouse Generators, 60 KW, 120 DC.

4-ALLIS-CHALMERS, 440 PSI, 740°, with Allis-Chalmers Generators, 300 KW, 240/ 240 DC.

# SUBMARINE DIESEL GENERATOR **ENGINES**

(Without Generators)

2-GENERAL MOTORS, Model 16-278A, 1600 HP, 750 RPM.

2-FAIRBANKS-MORSE, Model 38-D8-1/8, 16 cylinder, O.P., 1600 HP, 720 RPM.

STERN ANCHOR WINCHES



2-ALMON A. JOHNSON Stern Anchor Winches as removed from LST vessels, line pull rating 100,000 pounds at 10 FPM in low gear, complete with Contactor Panels, Resistors, and Master Switches.

DON'T MISS ZIDELL'S 3-PAGE SPREAD ...in Alternate Issues of the Maritime Reporter!

# Designers • Engineers • Draftsmen MARINE

Leading Naval Architectural and Marine Engineering firm expanding its organization at all levels. Requires Marine Engineers, Naval Architects, Structural, Electrical, Piping, HVAC, Mechanical and Electronic Engineers, Designers and Draftsmen. Shipyard, ship design office, or shipboard experience desirable ence desirable.

Also require 2 engineers experienced in Computer Aided Ship Design specializing in any of above categories.

> Long term programs. Excellent salaries and benefits.

OPENINGS IN OUR OFFICES IN

- . NEW YORK
- WASHINGTON
- SAN FRANCISCO
- · SAN DIEGO

U.S. Citizenship Required

Submit resume indicating geographic preference to:

# M. Rosenblatt & Son, Inc. Naval Architects and Marine Engineers 350 Broadway, New York, N. Y. 10013

Telephone (212) 431-6900 We Are An Equal Opportunity Employer m/f

### PORT ENGINEER WANTED

For inspection of vessels and repair supervision. Experience on oceangoing diesel vessels essential. Please apply with full resume, wages desired to

Maritime Reporter/Engineering News 107 East 31 Street New York, N.Y. 10016

### WANTED MARINE SURVEYOR

with marine engineering experience in addition to some ship construction and repair experience. Salary commensurate with background. Write Box 101 107 East 31 Street Maritime Reporter/Engineering News New York, N.Y. 10016

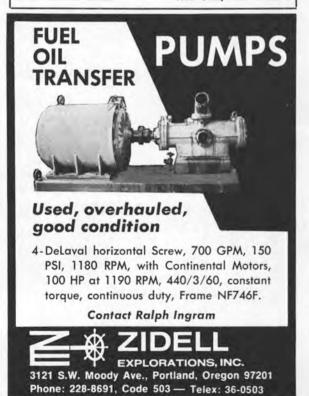
Engineer, European educated, unlimited Chief's license Steam/Diesel, 15 years experience in ship repair, major conversions and ship construction up to 250,000 tons, thoroughly familiar gas turbine and fully automated vessels, container and heavy lift cranes, desires position with well established firm.

Maritime Reporter/Engineering News Box 102 107 East 31 Street New York, N.Y. 10016

# HELP WANTED

West Coast shipbreaker requires salesman for surplus ship parts. Applicants should be familiar with surplus market and ship and marine markets and parts.

Box 103 Maritime Reporter/Engineering News 107 East 31 Street New York, N.Y. 10016



### MARINE EMPLOYMENT SPECIALISTS

If you are a marine professional who desires employment assistance or an employer seeking quali-fied Marine Design Engineers, Naval Architects, Port Engineers, Shipbuilding Supervisors, Ocean Engineers or other shoreside marine personnel, you will get results by contacting:



# NAVAL ARCHITECT

J. Ray McDermott & Co., Inc. is a leading engineering and construction company providing services primarily to the offshore petroleum industry.

We have an immediate opening in the marine section of our design group in New Orleans for a naval architect. Applicants must have a Bachelor's Degree or equivalent in naval architecture, and a minimum of three years' experience, preferably of a varied background.

The work will include stability studies of various types of marine equipment, design work, estimating, and performing installation studies of offshore

Position offers an excellent salary, fringe benefits, and advancement opportunities. All work will be based in New Orleans. Send resume, including salary information to Personnel Department:

# J. RAY McDERMOTT & CO., INC.

P.O. Box 60035

New Orleans, Louisiana 70160

# SHIPS' CO-ORDINATOR

Small Southeast Coast shipyard needs man experienced in all phases of small ship repair to assume responsibility of ships' co-ordinator for 1,000 ton marine railway and repair yard . . . 50 man work force. A permanent position. Salary commensurate with experience and ability.

Send resume to

Box 1219 Maritime Reporter/Engineering News 107 East 31 Street New York, N.Y. 10016

# MARINE SALES REPRESENTATIVES

U.S., East, West, Gulf & Great Lakes, for complete line of equipment & shipboard maintenance chemicals. Includes Tank Washing Machines, Jet Cleaners, Degreasants, Descalents, Evaporator & Boiler Treatments, etc. Replies held confidential. Box 1218 Maritime Reporter/Engineering News

107 East 31 Street

New York, N.Y. 10016

BARGES FOR LEASE ON GULF COAST OF FLORIDA



MISENER BARGE AND BOAT RENTAL, INC. St. Petersburg Beach, Florida 813-360-7033

### FOR SALE: FROM SHRIMP VESSELS TO TANKERS

Ask for our listings on fishing vessels, ferry boats, barges, tugs, tankers and other vessels. Hector V. Pazos, P.E. Marine Brokers & Naval Architects

OCEAN OIL INTERNATIONAL ENGINEERING CORP. 3019 Mercedes Boulevord

504/366-9998

# BARGE SERVICE TO ALL POINTS



P. O. BOX 26206 NEW ORLEANS, LOUISIANA 70126/504-949-7586 BRANCH OFFICE: P. O. BOX 233 CHANNELVIEW, TEXAS 77530 PHONE HOUSTON 713-622-9977

# 1500 KW GENERAL ELECTRIC **TURBO GENERATOR SETS**

**TURBINE:** 420/618 PSI 825/850° Total Temperature Type FN4-FN30 11 Stage 8145 RPM GEI-19320

GEAR: Type S195A 8145/1200 RPM

GENERATOR: 1500 KW 450 V 3 Ph 60 Cy .8 PF 1200 RPM Continuous 2340 KVA 2 Hrs Type ATI-HL

Four Units Available, Complete with Board, Condensers, Air Ejector and Condenser and Condensate Pumps. Re-moved from CRUISER ROANOKE. In Like New Condition.




# Nicolai Joffe Corporation


San Francisco Branch

445 LITTLEFIELD AVENUE (P.O. Box 2445) SOUTH SAN FRANCISCO, CALIFORNIA 94080 Phone (415) 761-0993 TWX: 910-371-7248

# **EXCELLENT STOCK** DOUBLE BITTS



STYLE A



STYLE B

Used, clean, good, suitable for re-use. Predominantly 12" and 14" sizes, 2 styles. Many other sizes in stock, ranging from 6" to 18".

> Specify quantity, size and style required, for fast quotation.

Please Contact: Ralph Ingram



3121 S.W. Moody Ave., Portland, Oregon 97201 Phone: 228-8691, Code 503 — Telex: 36-0503

11 BROADWAY NEWYORK N.Y. 10004 212 BO 9-2515




WORLD WIDE DISTRIBUTION

# **PONTOONS**

32' Long x 71/2' Wide x 12" Thick Fabricated from 3/16" Plate Welded Steel Construction and in Excellent Condition

POLLOCK INDUSTRIES, INC.

> 815 South Street Pottstown, Pa. 19464 A/C 215-323-3706



# T2 "MISSION SANTA CRUZ" TANKER HULL

**Excellent for Grain or Oil Storage** 

141,286 BBL-OAL 523'-Beam 68'-Draft 39' 3". For oil storage, grain storage, drill barge conversion, etc. For details, contact H.B. Chait, V.P.

### THE BOSTON METALS COMPANY

313 E. Baltimore St. 539-1900

(301)

Baltimore, Md. 21202 355-5050

# BERGER FAIRLEADS



For up to 15/8" wire-weight 2680 lbs.-8" shank opening-20" sheave-manufactured with tapered roller bearings. Original equipment still aboard U.S. Na-

# THE BOSTON METALS COMPANY

Baltimore, Md. 21202

539-1900

(301)

355-5050

# SHIPS FOR SALE 6 CIMAVI TYPE VESSELS

# NON-TRANSPORTATION USE

Dimensions: LOA 338' 8" — Beam 50' — Depth 29' — Draft 23' 5"

Tonnage: Gross 3805 — Net 2123 — DWT 6090 — Displ 8370

Main Propulsion: Single Screw, 1700 HP Diesel Auxiliary Generators: 250 KW, 230V D.C. Diesel Complete With All Accessories. Saw Very Little Service Before Government Layup. Extremely Good Condition. Ideal as Self Propelled Drill Ship, Crane Ship, or as Stationary Supply or Quarter Ship.

6 Available - Gulf Location



# Nicolai Joffe Corporation

San Francisco Branch

445 LITTLEFIELD AVENUE SOUTH SAN FRANCISCO, (P.O. Box 2445) CALIFORNIA 94080 Phone (415) 761-0993 TWX: 910-371-7248

# SURPLUS SHIP PARTS

# Ex AOG Tanker M/V Rio Grande

Diesel Electric Power Units For Ship Propulsion, Dredges, Industrial and Marine Applications

4 Each General Motors Diesel Engines, Model 16-278, 1,600 HP, 750 RPM Direct Connected to— Each G.E. Generators, 775 KW, 268/250 Volts, 3,100 Amps, Shunt Wound

4 Each G.E. Main Drive Motors, 950 HP, 650/950 RPM, Form L, 250 Volts, 1,300 Amps, Shunt Wound

2 Each Farrel Reduction Gears, Double Input— Single Output, Ratio: 3.957 to 1, Pinon 850/950 RPM—937 HP, Main Gear 215/240 RPM, 1,875

Auxiliaries:

2 Each General Motors Diesel Engines, Model 8-268A with Delco Generators 200 KW, 250 Volt DC

# GENERAL METALS OF TACOMA, INC.

1919 Canal Street

Tacoma, Washington 98421

FUlton 3-3443

Cable Address: Genmetac Tacoma

# **NEW WATERTIGHT DOORS**



6-Dog right and left hand hinged steel doors—with frames. Built and tested to A.B.S. spe-

SIZE NET WT. PRICE 26"x48" 250 lbs. \$225.00 26"x60" 300 lbs. \$269.50 26"x66" 320 lbs. \$297.50 30"x60" 330 lbs. \$345.00 EACH DOOR

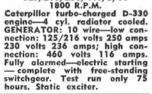
IMMEDIATE DELIVERY

# THE BOSTON METALS COMPANY

Baltimore, Md. 21202 313 E. Baltimore St. 539-1900 (301)

# -75 KW CAT. DIESEL SET

125/216/236/440/3/60 1800 R.P.M.



355-9080

# THE BOSTON METALS COMPANY

313 E. Baltimore St. 539-1900

(301)

Baltimore, Md. 21202

# **TURBINE GENERATORS**

Voltage

- 4-1250 KW, General Electric. Turbines: Type FSN, 525 PSI, 7938 RPM. Generators: 1250 KW, 450/3/60, 3600 RPM, Type ABT2.
- 8-750 KW, General Electric. Turbines: Type FN3-FN24, 525 PSI, 10,033 RPM. Generators: 750 KW, 450/3/60, 1200 RPM, Type ATI.
- -500 KW, General Electric. Turbine: Type FN3-FN20, steam 375/425 PSI, 6 Stage, 9987 RPM. Generators: 500 KW, 450/3/60, 1200 RPM, Type ATI.

Used, Clean, Good Condition Please Contact: Ralph Ingram



3121 S.W. Moody Ave., Portland, Oregon 97201 Phone: 228-8691, Code 503 — Telex: 36-0503



AXIAL FLOW FANS 1000-30,000 CFM-A-A4WJ-440/3/60

THE BOSTON METALS COMPANY

313 E. Baltimore St. 539-1900

Baltimore, Md. 21202 355-5050 (301)



# **NEW 7" RADIUS** PANAMA CHOCKS

(MEET PANAMA REGULATIONS)

With extended legs for welding to deck. IMMEDIATE DELIVERY FROM STOCK.

### THE BOSTON METALS COMPANY

313 E. Baltimore St. (301)

Baltimore, Md. 21202 355-5050

# REVERSIBLE STEAM MOORING WINCHES Suitable for St. Lawrence Seaway



11,000 lb. duty. Capacity: 900' of  $1\frac{1}{6}$ " wire. Built by American Ship 9"x10". Drum dlam. 16"—flange 34"—OA width 63"—OAL 69". Steam inlet  $1\frac{1}{2}$ " located on side of winch so there is no obstruction to reversing. Has handwheel compressor brake. Adaptable for use with air.

# THE BOSTON METALS COMPANY

313 E. Baltimore St. 539-1900 (301)

Baltimore, Md. 21202

355-5050



# **PROPELLERS** TAILSHAFTS RUDDERS

PROPELLERS-Reconditioned A.B.S.

Beaumont, Texas 2-SE-A2 Mission Tanker Beaumont, Tex./Baltimore, Md. -SE-A1 T2 Tanker Jacksonville, Fla. Beaumont, Texas

TAILSHAFTS—Reconditioned A.B.S.
C3 Baltimore, Md. C-1MAV-1 Beaumont, Texas
T2-SE-A2 Mission Tanker
T2-SE-A1 T2 Tanker Baltimore, Md.
Baltimore, Md.

BETHLEHEM Sparrows Point 29,000 Ton Hull 4518, 13600 HP @ 109 RPM. (Unused) Baltimore, Md.

RUDDERS—Reconditioned & Unused RUDDEKS—No.
AP2 Victory
T2-5E-A2 Mission Tanker
T2-5E-1 T2 Tanker
C-1MAV-1 (unused)

AP3 Victory Baltimore, Md. Baltimore, Md.

# THE BOSTON METALS COMPANY

313 E. Baltimore St. 539-1900

(301)

Baltimore, Md. 21202 355-5050

# M.G. SETS

5 KW — 120/1/60 A.C. — UNUSED 10 HP 115 VDC TO 5 KW 120 VOLTS SINGLE PHASE AC



INPUT: 10 HP—115 volts DC—78 amps—1800 RPM.
OUTPUT: 5 KW—115 volts single phase A.C. 4-bearing—with 10 HP 115 volt D.C. magnetic starter.

FIRST TIME IN A LONG TIME THAT 5 KW UNITS ARE ON THE MARKET

### THE BOSTON METALS COMPANY

313 E. Baltimore St. 539-1900

(301)

Baltimore, Md. 21202 355-5050

# FALK IN-LINE MARINE REVERSE REDUCTION GEAR



SUITABLE TO 1600 HP WITH MODIFICATIONS

700 HP @ 750/246 RPM-30" clutch drum-ratio 3.05:1-equal to new. Can be used with up to 1600 HP by modifying with larger clutch drums & tires.

# THE BOSTON METALS COMPANY

313 E. Baltimore St. 539-1900

(301)

Baltimore, Md. 21202 355-5050

# GAS TURBINE DRIVEN

# GENERATOR AVAILABLE IMMEDIATELY

7500 KVA-6000 KW 4160/3/60-3600 RPM

AVAILABLE IMMEDIATELY

ALTERNATOR: Made by Elliott. 7500 KVA—6000 KW 4160/3/60—3600 RPM—0.9 PF—frequency regulation 0.25%—Serial No. 15110103. Excitation 125 volts DC. Unit is self-ventilated and has class B insulation. Since unit is built on 12 megawatt frame, it will easily produce 8000 KW. Conforms to AIEE, NEMA & U.S. Coast Guard. GAS TURBINE: Clark Model 302—MOD—Serial No. 302-0014. Power output 8540 HP—Max, power output 11,650 HP. Power turbine speed 3600 RPM—Compressor turbine speed 5500 RPM. Open cycle—dual shaft—non-regenerative. Fuel type 1—low heat 138,000 BTU. Max. gas temperature at inlet of turbine 1350°. Fuel rate using \$.14 Fuel is \$.0175 per kilowatt hour. Complete with all gas turbine & generator controls. The main frame is made up in two sections. First section has hot gas generator (compressor, combustion chamber, compressor turbine) and weighs 75 tons. Second section has power turbine and generator and sor, combusino chalmoer, compressor turbine and weighs 75 tons. Second section has power turbine and generator and weighs 65 tons. Starting equipment and gas turbine control panels are located on first section. Total length of both sections 59' 11"—width of frame 10'—height approx. 16', Total weight 301,200. UNIT COULD BE USED AS START-UP SUPPLY IN GENERATING STATION AND CAN ALSO BE USED FOR PEAKING.

# THE BOSTON METALS COMPANY

313 E. Baltimore St. 539-1900

(301)

Baltimore, Md. 21202

355-5050

# BUYERS DIRECTORY

AIR CONDITIONING AND REFRIGERATION—REPAIR & INSTALLATION Bailey Refrigeration Co., Inc., 74 Sullivan St., Brooklyn, N.Y. 11231 Carrier Air Conditioning Co., Carrier Parkway, Syracuse, N.Y. 13201

BEARINGS
BJ Marine Bearings, a Borg-Warner Industry, P.O. Box 2709,
Terminal Annex, Los Angeles, Calif. 90054
Johnson Rubber Co., Marine Division, Middlefield, Ohio 44062
Lucian Q. Moffitt, Inc., P.O. Box 1415, Akron, Ohio 44309
Waukesha Bearings Corp., P.O. Box 798, Waukesha, Wis. 53186

BOILERS BOILERS
Babcock & Wilcox Co., 161 E. 42nd Street, New York, N.Y. 10017
Combustion Engineering, Inc., Windsor, Connecticut 06095
BOW THRUSTERS
Bird Johnson Co., 883 Main St., Walpole, Mass. 02081
Murray & Tregurtha, Inc., 2 Hancock St., Quincy, Mass. 02171

Murray & Tregurtha, Inc., 2 Hancock St., Quincy, Mass. 02171
BUNKERING SERVICE
Gulf Oil Trading Co., 1290 Ave. of the Americas, N.Y., N.Y. 10019
Independent Petroleum Supply Co., 1345 Ave. of Americas, New
York, N.Y. 10019
The West Indies Oil Co., Ltd., St. John's Antigua, W. I.
CARGO HANDLING EQUIPMENT
MacGregor International Organization, 49 Gray's Inn Road, London
W.C.L. England

MacGregor International Organization, 49 Gray's Inn Road, London W.C.I., England
CATHODIC PROTECTION
Engelhard Industries, 430 Mountain Ave., Murray Hill, N.J. 07974
CLUTCHES, GEARS & BRAKES
Amarillo Gear Co., 517 No. Polk St., Amarillo, Texas 79105
Wichita Clutch Co., Inc., Wichita Falls, Texas 76307
COATINGS—Protective
Ameron Corrosion Control Div., Brea, Calif. 92621
Corboline Co., 328 Hanley Industrial Court, St. Louis, Mo. 63144
Devoe & Raynolds Co., Inc., Subsidiary Celanese Coatings Co., 414
Wilson Ave., Newark, N.J. 07105
EGD Spee-Flo Co., 4631 Winfield Rd., Houston, Texas 77039
Marine Engineering & Construction Co., Inc., 1664 Tchoupitoulas St.,
New Orleans, Lo. 70130
Potterson-Sargent, P.O. Box 494, New Brunswick, N. J.
CONTAINERS—CONTAINER HANDLING SYSTEMS
Ameron Corrosion Control Div., Brea, Calif. 92621
Lighter Aboard Ship, Inc., 225 Baronne St., New Oreans, Lo. 70112
Paceco, Div. Fruehauf Corp., 2350 Blanding Ave., Alameda, Calif. 94501
Star Iron & Steel Co., 326 Alexander Ave., Tacoma, Wash. 98421

Star Iron & Steel Co., 326 Alexander Ave., Tacoma, Wash. 98421

CONTAINER LASHINGS & COMPONENTS
W. W. Patterson Co., 830 Brocket St., Pittsburgh, Pa. 15233
CONTROL SYSTEMS
Galbraith-Pilot Marine Corp., 600 Fourth Ave., Brooklyn, N.Y. 11215
Henschel Corporation, 14 Cedar St., Amesbury, Mass. 01913
Sperry Marine Systems Div., Charlottesville, Va., 22901, Division of Sperry Rand Corp.
COLLEGE KEEL Engine

COOLERS, KEEL—Engine
Johnson Rubber Co., Marine Division, Middlefield, Ohio 44062
CORROSION CONTROL
Ameron Corrosion Control Div., Brea, Calif. 92621
Corboline Co., 328 Hanley Industrial Court, St. Louis, Mo. 63144
Radiator Specialty Co., 1400 Independence Blvd., Charlotte, N.C.

28205
CRANES—HOISTS—DERRICKS—WHIRLEYS
ASEA Marine, Rep. in U.S.A. by Stal-Laval, Inc., 400 Executive
Blvd., Elmsford, N.Y. 10523
Conrad-Stork, Div. Stork-Werkspoor, P.O. Box 134, Haarlem, Holland
Hoffmon Rigging & Crane Service, 560 Cortland Street, Belleville,
N.J. 07109
Rocks Pittsburgh Corp. Faur Gateway Center, Pittsburgh, Pa. 15222

N.J. 07109 Kocks Pittsburgh Corp., Four Gateway Center, Pittsburgh, Pa. 15222 M.A.N. Maschinenfabrik Augsburg-Nurnberg AG, Werk Augsburg, West Germany Paceco, Div. Fruehauf Corp.. 2350 Blanding Ave., Alameda, Calif.

Paceco, Div. Fruehauf Corp.. 2350 Blanding Ave., Alameda, Calif. 94501
Star Iron & Steel Co., 326 Alexander Ave., Tacoma, Wash. 98401
CRANE LOAD INDICATORS
Trans-Sonics, Inc., P.O. Box 326, Lexington, Mass. 02173
DECK COVERS (METAL)
Marine Moisture Control Co., 449 Sheridan Blvd., Inwood, N.Y. 11696
DECK MACHINERY
Appleton Machine Co., P.O. Box 2265, Iron Mountain, Mich. 49801.
ASEA Marine, Rep. in U.S.A. by Stal-Laval, Inc., 400 Executive
Blvd., Elmsford, N.Y. 10523
Markey Machinery Co., Inc., 79 S. Horton St., Seattle, Wash. 98134
Nashville Bridge Co., P.O. Box 239, Nashville, Tenn. 37202
Pacific Pipe Co., 49 Fremont St., San Francisco, Calif. 94080
Pine Tree Engineering, subsidiary of Rice Barton Corp., P.O. Box
654, Brunswick, Me. 04011.
A. G. Weser, Seebeckwerft, 2850 Bremerhaven 1, Germany
DIESEL ACCESSORIES
A.G. Schoonmaker, Box 757, Sausalito, Calif. 95965
DIESEL ENGINES
Alco Engine Div., White Industrial Power, Inc., 100 Orchard St.,

Alco Engine Div., White Industrial Power, Inc., 100 Orchard St., Auburn, N.Y. 13021 Bruce GM Diesel, Inc., 180 Route #17 S. at Interstate 80, Lodi, N.J. 07644 Caterpillar Tractor Co., Industrial Div., 100 N.E. Adams St., Peoria, III. 61602

Caterpillar Tractor Co., Industrial Div., 100 N.E. Adams St., Peoria, III. 61602
Colt Industries Inc., Power Systems Div., Beloit, Wisc. 53511
De Laval Turbine Inc., Engine & Compressor Div., 550 85th Ave., Oakland, Calif. 94621
Electro-Motive Division General Motors, La Grange, Illinois 60525
George Engine Co., Inc., P.O. Box 8, Harvey, La. 70038
M.A.N. Maschinenfabrik Augsburg-Nurnberg AG, Werk Augsburg, West Germany.
Sulzer Brothers, Ltd., Winterthur, Switzerland
DIESEL ENGINE MUFFLERS
Marine Products & Engrg. Co., 20 Vesey St., New York, N.Y. 10007
DORS-Watertight-Bulkhead
Overbeke-Koin Co., 20905 Aurora Rd., Cleveland, Ohio 44146
Walz & Krenzer, Inc., 20 Vesey St., New York, N.Y. 10007
ELECTRICAL EQUIPMENT
Arnessen Electric Co., Inc., 335 Bond St., Brooklyn, N.Y.
Galbraith-Pilot Marine Corp., 600 4th Ave., Brooklyn, N.Y. 11215
Merrin Electric, 162 Chambers St., New York, N.Y. 10007
Oceanic Electrical Mfg. Co., Inc., 159 Perry Street, N.Y. 10014
EVAPORATORS
AMF Beaird, Inc., Maxim Evaporator Profit Center, P.O. Box 1115, Shreveport, Louisiana 71130
Aquo-Chem, Inc., Water Technologies Div., Box 421, Milwaukee, Wis. 53201.
Bethlehem Steel Corp., Shipbuilding, 25 B'way, N.Y., N.Y. 10004
FAIRLEADS
Appleten Machine Co., P.O. Box 2265 Iron Mountain, Mich. 49801

FAIRLEADS
Appleton Machine Co., P.O. Box 2265, Iron Mountain, Mich. 49801.
FENDERING SYSTEMS—Dock & Vessel
BJ Marine Products, subsidiary of Borg-Warner, P.O. Box 2709,
Terminal Annex, Los Angeles, Calif. 90054
Hughes Bros., Inc., 17 Battery Place, New York, N.Y. 10004
Johnson Rubber Co., Marine Division, Middlefield, Ohio 44062

Johnson Rubber Co., Marine Division, Middlettera, Onto Trock FITTINGS & HARDWARE Robyon Backing Ring Co., 675 Garden St., Elizabeth, N.J. 07207 FLOATING EQUIPMENT—Steel—Aluminum Pontoons Drayo Corporation, Neville Island, Pittsburgh 25, Pa.

Dravo Corporation, Neville Island, Pittsburgh 25, Pa.

GASKETS—Hatch Cover
Johnson Rubber Co., Marine Division, Middlefield, Ohio 44062

HYDRAULICS

Bird Johnson Co., 883 Main St., Walpole, Mass. 02081 Universal Hydraulics, Div. of Ohio Brass Co., 4500 Beidler Roaa, Willoughby, Ohio 44094

INSULATION—Marine
Bailey Carpenter & Insulation Co., Inc., 74 Sullivan St., Brooklyn,
N.Y. 11231

LIGHTS—Emergency, Search & Navigation
Elco Corp./Safecraft Div., Maryland Road & Computer Avenue,
Willow Grove, Pa. 19090
Snelson Oilfield Lighting Co., 1201 E. Doggett St., Fort Worth,
Texas 76104.

LNG TANKAGE
Gazocean U.S.A. Inc., 125 High St., Boston, Mass. 02110

LININGS

LININGS
Ameron Corrosion Control Div., Brea, Calif. 92621
Carboline Co., 328 Hanley Industrial Court, St. Louis, Mo. 63144
MACHINERY MONITORS
Bently Nevada Corp., P.O. Box 157, Minden, Nevada 89423
IRD Mechanalysis, Inc., 6150 Huntley Rd., Columbus, Ohio 43229
MARINE DRIVES—GEARS
Hoffert-Lowe, Inc., 108 Ridge Road, North Arlington, N.J. 07032
Philadelphia Gear Corp., Schuylkill Expressway, King of Prussia, Pa. 19406
Western Gear Corp., Industrial Products Div., P.O. Box 126, Belmon

Western Gear Corp., Industrial Products Div., P.O. Box 126, Belmont, Calif. 94003

Calif. 94003

MARINE EQUIPMENT

Comet Marine Supply Corp., 157 Perry St., New York, N.Y. 10014
Nicolai Joffe Corp., P.O. Box 2445, 445 Littlefield Ave., So. San
Francisco, Calif. 94080

Merrin Electric, 162 Chambers St., New York, N.Y. 10007

Metritape, Inc., 77 Commonwealth Ave., West Concord, Mass. 01742
Peltz Brothers, Inc., 3499 Inventors Road, Norfolk, Va. 23502
Stow Mfg. Co., 225 Shear St., Binghamton, N.Y. 13902
Vokes Filter Div., (Cardwell Machine Co.), Cardwell and Castlewood Rd., Richmond, Va. 23221

Waukesha Bearings Corp., P.O. Box 798, Waukesha, Wis. 53186

MARINE FURNITURE Bailey Joiner Co., 115 King Street, Brooklyn, N.Y. 11231

MARINE INSURANCE
Adams & Porter, Cotton Exchange Bldg., Houston, Texas
Midland Insurance Co., One State St. Plaza, New York, N.Y. 10004

Midland Insurance Co., One State St. Plaza, New York, N.Y. 10004
MARINE OIL BURNERS
John Zink Co., 4401 So. Peoria, Tulsa, Okla. 74105
MARINE PROPULSION
Babcock & Wilcox Co., 161 East 42nd Street, New York, N.Y. 10017
Combustion Engineering, Inc., Windsor, Connecticut 06095
Jacuzzi Bros., Inc., 11511 New Benton Highway, Little Rock, Ark.
72204
Murray & Tregurtha, Inc., 2 Hancock St., Quincy, Mass. 02171
Port Electric Turbine Div., 155-157 Perry St., New York, N.Y. 10014
Stal-Laval, Inc., 400 Executive Blvd., Elmsford, N.Y. 10523
Tech Systems, Inc., 405 Watertown Rd., Thomaston, Conn. 06787
Terry/Whitan, P.O. Box 350, New London, Conn. 06320
Turbo Power & Marine Systems, Subsidiary of United Aircraft Corp.,
1690 New Britain Ave., Farmington, Conn. 06032

MARINE SURVEYORS
Schmahl and Schmahl, Inc., 1209 S.E. Third Ave., Fort Lauderdale,
Fla. 33316

Fig. 33316

NAVAL ARCHITECTS AND MARINE ENGINEERS

J. L. Bludworth, 4030 Wynne St., Houston, Texas
Breit Engrg. Inc., 441 Gravier St., New Orleans, La. 70130

Coast Engineering Co., 711 W. 21st St., Norfolk, Va. 23517

Crandall Dry Dock Engrs., Inc., 238 Main St., Cambridge, Mass. 02142

C.R. Cushing & Co., Inc., One World Trade Center, New York, N.Y.

10048

Arthur D. Dock

C.R. Cushing & Co., Inc., One World Trade Center, New York, N.Y. 10048
Arthur D. Darden, Inc., 1040 International Trade Mart, New Orleans, La. 70130
Sharp DeLong, 29 Broadway, New York, N.Y. 10006
Design Associates, Inc., 3308 Tulane Ave., New Orleans, La. 70119
Designers & Planners, Inc., 114 Fifth Ave., New York, N.Y. 10011
M. Mack Earle, 103 Mellor Ave., Baltimore, Md. 21228
Christopher J. Foster, 14 Vanderventer Ave., Port Washington, N.Y. 11050
Friede and Goldman, Inc., 225 Baronne St., New Orleans, La. 70112
Gibbs & Cox, Inc., 21 West St., New York, N.Y. 10006
John W. Gilbert Associates, Inc., 58 Commercial Wharf, Boston, Mass. 02110
Morris Gurainick, Associates, Inc., 583 Market St., San Francisco, Calif. 94105
J. J. Henry Co., Inc., 90 West St., New York, 10006
Hydranautics, 6338 Lindmar Dr., P.O. Box 1068, Goleta, Calif. 93017
Jantes Engineering Co., 15 Charles Plaza, Baltimore, Md. 21201
James S. Krogen, 1460 Brickwell Ave., Miami, Fla. 33131
Littleton Research and Engrg. Corp., 95 Russell St., Littleton, Mass. 01460
Robert H. Macy, P.O. Box 758, Pascagoula, Miss. 39567

O1460
Robert H. Macy, P.O. Box 758, Pascagoula, Miss. 39567
Marine Consultants & Designers, Inc., 308 Investment Insurance Bldg.,
Corner E. 6th St. & Rockwell Ave., Cleveland, Ohio 44114
Marine Design Inc., 1180 Ave. of Americas, N.Y., N.Y. 10036
Marine Design Associates, P.O. Box 2674, Palm Beach, Florida
Maritech, Inc., 38 Union Sq., Somerville, Mass. 02143
Rudolph F. Motzer & Associates, Inc., 13891 Atlantic Blvd., Jacksonville, Flo. 3225
John J. McMullen Associates, Inc., 1 World Trade Center, New York,
N.Y. 10048
George E. Meese, 194 Acton Rd., Annapolis, Md. 21403
Metritape, Inc., 77 Commanwealth Ave., West Concord, Mass. 01742
Robert Moore Corp., 350 Main St., Port Washington, N.Y. 11050
Nickum & Spaulding Associates, Inc., 71 Columbia St., Seattle,
Wash. 98104
Ocean-Oil International Engrg. Corp., P.O. Box 6173, New Orleans,

Ocean-Oil International Engrg. Corp., P.O. Box 6173, New Orleans, La. 70114 Pearlson Engineering Co., Inc., 8970 S.W. 87th Ct., Miami, Florida 33156

S.L. Petchul, Inc., 8-D So. New River Drive East, Ft. Lauderdole, Fla. 33301 Sidney Merritt Polhemus, Bollouville Rd., RFD 2, Dayville, Conn. 06241

O6241
Potter & McArthur, Inc., 253 Northern Ave., Boston, Mass.
M. Rosenblatt & Son, Inc., 350 Broadway, New York, N.Y. 10013
and 657 Mission St., San Francisco, Calif.
George G. Sharp, Inc., 100 Church St., New York, N.Y. 10007
T. W. Spaetgens, 156 West 8th Ave., Vancouver 10, Canada
R. A. Stearn, Inc., 100 Iowa St., Sturgeon Bay, Wisc. 54235
Richard R. Taubler, 44 Court St., Brooklyn, N.Y. 11201
H. M. Tiedemann & Co., Inc., 74 Trinity Pl., New York, N.Y. 10006
Whitman, Requardt & Associates, 1304 St. Paul St., Baltimore, Md.
21202

NAVIGATION & COMMUNICATIONS EQUIPMENT
American Hydromath Co., 55 Brixton Rd., Garden City, N.Y. 11530
Collins Radio Co., M/S 407-321, Dallas, Texas 75207
Communication Associates, Inc., 200 McKay Road, Huntington Station, N.Y. 11746
ELCO Corp./Safecraft Division, Maryland Road & Computer Ave., Willow Grove, Pa. 19090
Electro-Nav, Inc., 501 Fifth Ave., New York, N.Y. 10017
F&M Systems Co., P.O. Box 20778, 2525 Walnut Hill Lane, Dallas, Texas 75220
Henschel Corp., 14 Cedar St., Amesbury, Mass. 01913
Hose McCann Telephone Co., Inc., 524 W. 23rd St., N.Y. 10011
1TT Decca Marine, Inc., 386 Park Ave. South, New York, N.Y. 10016
ITT Mackay Marine, 2912 Wake Forest Road, Raleigh, N.C. 27611
Lorain Electronics Corp., 2307 Leavitt Road, Lorain, Ohio 44052
Magnavox Navigation Systems, 2829 Maricopa St., Torrance, Cal. 90503
National Marine Service, 1750 So. Brentwood Blvd., St. Louis, Mo.

90503
National Marine Service, 1750 So. Brentwood Blvd., St. Louis, Mo. Radiomarine Corp., 20 Bridge Avenue, Red Bank, N.J. 07701
Raytheon Co. Marine Products, 676 Island Pond Rd., Manchester, N.H. 03103
Sperry Marine Systems Div., Charlottesville, Va. 22901, Division of Sperry Rand Corp.

Star Lifeline, Ltd., 1148 W. 15th St., No. Vancouver, B.C., Canada Teledyne Hastings Raydist, P.O. Box 1275, Hampton, Va. 23361 Tracor, Inc., 6500 Tracor Lane, Austin, Texas 78721

OILS—Marine—Additives
ESSO International, Inc., 1251 Avenue of the Americas, New York, N.Y. 10020

Gulf Oil Trading Co., 1290 Ave. of Americas, New York, N.Y. 10019

Mobil Oil Corp., 26 Broadway, New York, N.Y. 10004

Shell Oil Corp., 26 Broadway, New York, N.Y. 10017

PAINT—Marine—Protective Coatings

Ameron Corrosion Control Div., Brea, Calif. 92621

Carboline Co., 328 Hanley Industrial Court, St. Louis, Mo. 63144

Devoe & Raynolds Co., Inc., Subsidiary Celanese Coatings Co., 414

Wilson Ave., Newark, N.J. 07105

Hempel's Marine Paints, Inc., 25 Broadway, New York, N.Y. 10004

International Paint Co., 21 West St., New York, N.Y. 10006

Marine Engineering & Construction Co., Inc., 1664 Tchoupitoulas St., New Orleans, La. 70130

Mobil Chemical Company, Metuchen, N.J. 08840

Patterson-Sargent, P.O. Box 494, New Brunswick, N. J.

Porter Point Company, 400 South 13th Street, Louisville, Ky. 40203

PETROLEUM SUPPLIES

Independent Petroleum Supply Co., 1345 Ave. of Americas, New York, N.Y. 10019

Shell Oil Co., 1 Shell Plaza, Houston, Texas 77002

Independent Petroleum Supply Co., 1349 Ave. of Americas, New 1019, N.Y. 10019
Shell Oil Co., 1 Shell Plaza, Houston, Texos 77002
Texoco, Inc., 135 E. 42nd St., New York, N.Y. 10017
The West Indies Oil Co., Ltd., St. John's, Antigua, W. I.
PLASTICS—Marine Applications
Ameron Corrosion Control Div., Brea, Calif. 92621
Hubeva Marine Plastics, Inc., 390 Hamilton Ave., Bklyn, N.Y. 11231
Philadelphia Resins Co., 20 Commerce Dr., Montgomeryville, Pa. 18936

Philadelphia Resins Co., 20 Commerce Dr., Montgomeryville, Pa. 18936
PORTS
Port of Galveston, P.O. Box 328, Galveston, Texas
Jacksonville Port Authority, 2701 Tallyrond Ave., Jacksonville, Fla.
PROPELLERS: NEW AND RECONDITIONED
Avandale Shipyards, Inc., P.O. Box 52080, New Orleans La. 70150
Bird-Johnson Co., 883 Main Street, Walpole, Mass. 02081
Coolidge Propellers, 1601 Fairview Ave. East, Seattle, Wash. 98102
Escher Wyss Gmbh, P.O. Box 798, Ravensburg, Germany
Federal Propellers, 1501 Buchanan Ave. S.W., Grand Rapids, Mich.
49502
Ferguson Propeller, 1132 Clinton St., Hoboken, N.J. 07030
PUMPS

PUMPS
Colt Industries, Inc., Fairbanks Morse Pump & Electric Div., 3601
Kansas Ave., Kansas City, Kansas 66110
Goulds Pumps, Seneca Falls, N.Y. 13148
Houttuin-Pompen N. V. Sophialaan 4, Utrecht, Holland
Jacuzzi Bros., Inc., 11511 New Benton Highway, Little Rock,
Arkansas 72204
Worthington Corporation, Harrison, New Jersey 07029
RATCHETS

RATCHETS
W. W. Patterson Co., 830 Brocket St., Pittsburgh, Pa. 15233

W. W. Patterson Co., 830 Brocket St., Pittsburgh, Pa. 15233

REFRIGERATION—Refrigerant Valves
Bailey Refrigeration Co., Inc., 74 Sullivan St., Brooklyn, N.Y. 11231

ROPE—Manila—Nylan—Hawsers—Wire
American Mfg. Co., Inc., Noble & West Sts., Brooklyn, N.Y. 11222

Cating Rope Co., 309 Genessee St., Auburn, N.Y. 13022

Columbian Rope Co., 309 Genessee St., Auburn, N.Y. 13022

Du Pont Co., Room 31H1, Wilmington, Delaware 19898

Jackson Rope Corp., 9th & Oley, Reading, Pa. 19604

Wall Rope Works, Inc., Beverly, N. J. 08010

RUDDER ANGLE INDICATORS

Golbraith-Pilot Marine Corp., 600 Fourth Ave., Brooklyn, N.Y. 11215

Henschel Corp., 14 Cedar St., Amesbury, Mass. 01913

Hose McCann Telephone Co., Inc., 524 W. 23rd St., N.Y. 10011

Sperry Marine Systems Div., Charlottesville, Va., 22901, Division of Sperry Rand Corp.

SANDBLASTING EQUIPMENT

Paul & Griffin Co., 826 Folsom St., San Francisco, Calif. 94107

SCAFFOLD BOARDS

Howmet Corporaton, Southern Extrusions Division, P.O. Box 40, Magnolia, Arkansas 71753

SEWAGE DISPOSAL

Magnolio, Arkonsos 71753

SEWAGE DISPOSAL

Babcock & Wilcox Co., 161 East 42nd Street, New York, N.Y. 10017

SHAFT REVOLUTION INDICATOR EQUIP.
Electric Tachometer Corp., 68th & Upland Sts., Phila., Pa. 19142
Henschel Corp., 14 Cedar St., Amesbury, Mass. 01913

SHIPBOARD VENTILATION
Coppus Engineering Corp., P.O. Box 457, Worcester, Mass. 01613

SHIPBREAKING—Salvage
The Boston Metals Co., 313 E. Boltimore St., Baltimore, Md. 21202
Levin Metals Corp., P.O. Box 398, Point Station, Richmond, Cal. 94807
National Metal & Steel Corp., 1251 New Dock St., Terminal Island,
Cal. 90731

Zidell Explorations, Inc., 3121 S. W. Moody St., Portland, Ore. 97201

SHIP BROKERS

Hughes Bros., Inc., 17 Bottery Pl., New York, N.Y. 10004
Mowbray's Tug and Barge Sales Corp., 21 West St., N.Y., N.Y. 10006
Oaksmith Boot Sales, Inc., Fisherman's Terminal, Seattle,
Wash, 98119 SHIP BROKERS

Mowbray's Tug and Barge Sales Corp., 21 West St., N.Y., N.Y. 10006
Oaksmith Boot Sales, Inc., Fisherman's Terminal, Seattle,
Wash. 98119
SHIPBUILDING STEEL
Armco Steel Corp., 703 Curtls St., Middletown, Ohlo 45042
Bethlehem Steel Corp., 25 Broadway, New York, N.Y. 10004
Huntington Alloy Products, Div. International Nickel Co., Inc.,
Huntington N. Va. 25720
Huntington, W. V. V. 10004
Huntington, M. Va. 25720
Huntington, M. V. V. 10004
Huntington, M. V. V. 10005
Huntington, M. V. V. 10006
Huntington, M. V. V. 10005
Huntington, M. V. V. 10006
Huntington, M. V. V. 10005
Huntington, M. V. V. 10005
Huntington, M. V. V. 10005
Huntington, M. V. V. 1000

New York, N.Y. 10005

Jacksonville Shipyards, 644 E. Bay St., Jacksonville, Fla. 32203

Jeffboat, Inc., Jeffersonville, Ind. 47130

Kawasaki Dockyard Co., 8 Kaigan-dori, Ikuta-ku, Kobe, Japan

Kelso Marine, Inc., P.O. Box 268, Golveston, Texas 77550

Kockums Malmo, Fack, Malmo, Sweden

Litton Industries, 9920 W. Jefferson Blvd., Culver City, Calif. 90230

Lockheed Shipbuilding and Construction Co., 2929 16th Avenue,

S.W., Seattle, Wash, 98134

Marathon Manufacturing Company
Marathon LeTourneau Offshore Company, 1700 Marathon Building,
600 Jefferson, Houston, Texas 77002

Marathon LeTourneau Gulf Marine Division, P.O. Box 3189, Browns-ville, Texas 78520
Marathon LeTourneau Marine Division, LeTourneau Rural Station, Vicksburg, Mississippi 39180
Marathon LeTourneau Offshore Pte., Ltd., P.O. Box 83, Taman Jurong Post Office, Singapore 22, Singapore
Marathon Shipbuilding Company, P.O. Box 870, Vicksburg, Miss. 39180

Marathon Shipbuilding Company (U.K.) Ltd., Clydebank Bunbarton-shire, G81–17B, Scotland Marine Engineering & Construction Co., Inc., 1664 Tchoupitoulas St., New Orleans, La. 70130

Maryland Shipbuilding & Drydock, P.O. Box 537, Baltimore, Md. 21203
Maryland Shipbuilding & Drydock, P.O. Box 537, Baltimore, Md. 21203
Matton Shipyard Co., Inc., P.O. Box 428, Cofioes, New York 12047
Mitsui Shipbuilding & Engrg. Co. Ltd., 6-4, Tsukiji 5-chome, Chuoku, Tokyo, Japan
Mitsubishi Heavy Industries, Ltd., 5-1 Marunouchi 2-chome, Chiyodaku, Tokyo, Japan
Monark Boat Co., P.O. Box 210, Monticello, Ark. 71655
National Steel & Shipbuilding Corp., San Diego, Calif. 92112
Newport News Shipbuilding and Dry Dock Co., Newport News, Va.
Newport Ship Yard, Inc., 379 Thames St., Newport, R.I. 02840.
Northwest Marine Iron Works., P.O. Box 3109, Swan Island, Portland, Oregon 97208
Nuclear Service & Construction Co., Inc., 9296 Warwick Blvd.,
Newport News, Va. 23607
O.A.R.N. (officine Allestimento e Riparazioni Navi) Genoa, Italy
Odense Steel Shipyard Ltd., P.O. Box 176, DK-5100 Odense, Denmark
Paceco, Div. Fruehauf Corp., 2350 Blanding Ave., Alameda, Calif.
94501
Pearlson Engineering Co., P.O. Box 8, Kendall Branch, Miomi, Fla.

Pearlson Engineering Co., P.O. Box 8, Kendall Branch, Miami, Fla. 33156

33156
Perth Amboy Dry Dock Co., Perth Amboy, N.J. 08862
St. Louis Shipbuilding—Federal Barge, Inc.,
611 East Marcau, St. Louis, Mo. 63111
Sasebo Heavy Industries Co., Ltd., New Ohtemachi Bldg., Chiyodaku, Tokyo, Japan
Savannah Machine & Shipyard Co., P.O. Box 787, Savannah, Ga.
31402

31402

31402
Sembawang Shipyard (Pte) Ltd., P.O. Box 3, Sembawang, P.O. Singapore, 27
Star Shipyards, Ltd., 61 Duncan St., New Westminster, Vancouver, B.C., Canada
Sumitomo Shipbuilding & Machy. Co., Ltd. 2-1 Ohtemachi 2-chome, Chiyoda-ku, Tokyo, Japan
Swedish Shipbuilding Association, Fack S-40270, Gothenburg 8, Sweden
Teledyne Sewart Seacraft, P.O. Box 108, Berwick, La. 70342
Todd Shipyards Corp., 1 State St. Plazo, New York, N.Y. 10004
Tracoc/Mas, Inc., P.O. Box 13107, Port Everglades, Fla. 33316
SHIP MODEL BASIN

SHIP MODEL BASIN
Hydronautics, Incorporated, Laurel, Maryland 20810
SHIP ROUTING

Weather Routing, Inc., 90 Broad Street, New York, N.Y. 10004

Weather Routing, Inc., 90 Broad Street, Nov. 1981.

SHIP STABILIZERS
Maritech, Inc., 38 Union Sq., Somerville, Mass. 02143
John J. McMullen Associates, Inc., 1 World Trade Center, New York, N.Y. 10048
Sperry Marine Systems Div., Charlottesville, Va. 22901, Division of Sperry Rand Corp.

STEAM GENERATING EQUIPMENT
Babcock & Wilcox Co., 161 East 42nd Street, New York, N.Y. 10017
Combustion Engineering, Inc., Windsor, Connecticut 06095

STEERING SYSTEMS Wm. E. Hough Co., 1125 P N.W. 45th St.. Seattle, Wash. 98107 STUFFING BOXES
Johnson Rubber Co., Marine Division, Middlefield, Ohio 44062

Johnson Rubber Co., Marine Division, Middlefield, Ohio 44062
SWITCHBOARDS
Hose McCann Telephone Co., Inc., 524 West 23 St., N.Y., N.Y. 10011
TOWING—Salvage, Lighterage, Barge Chartering
Bay-Houston Towing Co., 805 World Trade Bldg., Houston,
Texas 77002
Bouchard Transportation Co., Inc., 25 West Barclay St., Hicksville,
L.I., N.Y. 11801
Curtis Bay Towing Co., Mercantile Bldg., Baltimore, Md. 21202
Henry Gillen's Sons Lighterage, West End Ave., Oyster Bay, N.Y. 11771
James Hughes, Inc., 17 Battery Pl., New York, N.Y. 10004
Interstate Oil Transport Co., 214 Transportation Center, Six Penn
Center Plaza, Philodelphia, Pa. 19103
McAllister Bros., Inc., 17 Battery Pl., New York, N.Y. 10004
McDonough Marine Service, P.O. Box 26206, New Orleans, La.
Moran Towing & Transportation Co., Inc., One World Trade Center,
Suite 5335, New York, N.Y. 10048
L. Smit & Co., 11 Broadway, New York, N.Y. 10004
Suderman & Young Towing Co., 329 World Trade Center, Houston,
Texas 77002
Turecomo Coastal and Harber Towing Corp., 1752 Shore Parkway,

Turecamo Coastal and Harbor Towing Corp., 1752 Shore Parkway, Brooklyn, N.Y. 11214

Brooklyn, N.Y. 11214

VALVES AND FITTINGS—Hydraulic—Safety Flanges
Dover Corp. / Norris Division, P.O. Box 1739, Tulsa, Okla. 74101.
Hubeva Marine Plastics-Lining, 435 Hamilton Ave., Brooklyn, N.Y.
11231

Marine Moisture Control Co., 449 Sheridan Blvd., Inwood, N.Y. 11696
Mesco Tectonics, Inc., 5 Centrol Ave., Clifton, N.J. 07011

WELDING EQUIPMENT
Tweco Products, Inc., P.O. Box 666, Wichita, Kan. 67201

WIRE ROPE

WIRE ROPE Armco Steel Corp., 703 Curtis St., Middletown, Ohio 45042 Bethlehem Steel Corp., Bethlehem, Pa. 18016 Macwhyte Wire Rope Co., 2959 14th Ave., Kenosha, Wis. 53140 United States Steel Corp., P.O. Box 86, Pittsburgh, Pa. 15230

ZINC Smith & McCrorken, 153 Franklin St., New York, N.Y. 10013

### 1000 GPM-125 LB BRONZE FAIRBANKS-MORSE FIRE & GENERAL SERVICE PUMP



PUMP: Mfg by Fairbanks-Morse. Horizontally split case - 1000 GPM-281' head -3545 RPM. Suction pressure flooded—6" suction—5" discharge, Steelflex coupling, MO-TOR: Fairbanks-Morse - 440-

/3/60—squirrel cage—3600 RPM—class A insulation, Type KZK-continuous duty-dripproofambient temp. 50°C. Complete with Cutler-Hammer controller (reduced voltage magnetic starter). DIMENSIONS: 5' 5" OAL - 23" OAW - 2' 11" OAH, UNIT HAS HAD VERY LITTLE USE

### THE BOSTON METALS COMPANY

Baltimore, Md. 21202 313 E. Baltimore St. 539-1900 (301)355-5050

# SKAGIT DOUBLE DRUM WINCH Model 160-G.M. Type 2M

Serial No. 160AS—2-drum waterfall winch equipped with G.M. 6-71 radiator cooled engine and TRA-76R torque converter transmission. DRUM DIMENSIONS: Flange diameter 60"—Barrel diameter 24"—Barrel length 30". DRUM CAPACITY: 5000" of 1" cable with 2" of free flange or 5,938" of 1" cable using full drum capacity. flange or 5,938' of 1" cable using tull arum capacity. LINE PULL RATING: 30,000 lb. line pull on both drums simultaneously at a line speed of 60 FPM on the outer layer of the cable and 25 FPM on the first wrop. Built 1960 for USN. OAL—1881/2"—OAW 123"—OAH 104". Foundation centers 63" wide, Equipped with 2 gypsy heads—foot pedal brakes—ratchets & pawls. Still aboard U.S. Navy Ship "Mission Capistrano".

# THE BOSTON METALS COMPANY

313 E. Baltimore St. 539-1900

Baltimore, Md. 21202 (301)355-5050

# 10 KW-120/1/60 M.G. SET



INPUT: Motor 25 HP — 120 VDC — 156 amps — 1800 RPM —flange-coupled to output gen-erator.

OUTPUT: 10 KW generator —
120 volts 60 cycle single phase
—108 amps — 0.80 PF — with
direct-connected 125 volt 8 amp
exciter. Motor starter by Cutler-Hammer. AC generator
has voltmeter and ammeter. Bassler voltage regulator.

# 3.7 KW Reconditioned M.G. SET 115 VDC Input — 115/1/60 Output

Manufactured by Century, Reconditioned—4 bearing ball bearing, MOTOR: 5 H.P.—115 volts DC—38 amps—1800 RPM—60°C continuous, GENERATOR: 3.7 KW—4 KVA— 115 volts—60 cycle—single phase—0.85 PF—1800 RPM 10.4 amps

### THE BOSTON METALS COMPANY

313 E. Baltimore St. 539-1900

Baltimore, Md. 21202 355-5050 (301)



# UNUSED 30,000 CFM

# AXIAL FANS

Made by Joy Manufacturing Co.-A30A4W6. MOTOR: 25/ 14 HP-440/3/60-36-20.4 amps-1200/1900 RPM.

### THE BOSTON METALS COMPANY

313 E. Baltimore St. 539-1900

(301)

Baltimore, Md. 21202

# Attention: Offshore Contractors, Dredgers! 1200 KW-525 Volt DC DIESEL SET

Completely Self-Contained on Railroad Flat Car-Ex-Navy Emergency Unit

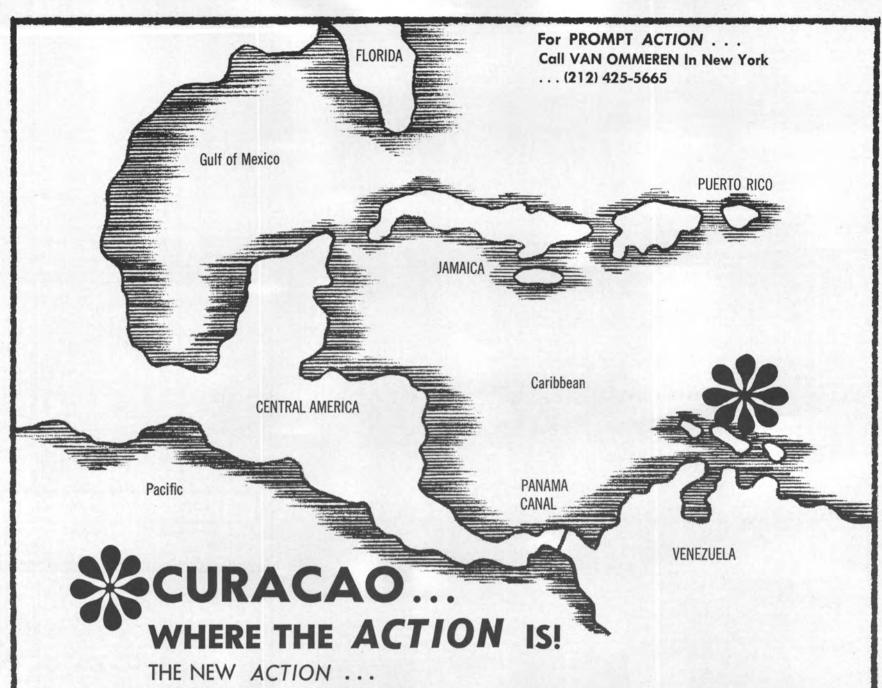
GENERATOR: Allis-Chalmers - 525 VDC - 2290 GENERATOR: Allis-Chalmers — 525 VDC — 2290 amps—750 RPM—self-ventilating—horizontally split casing. DIESEL: G.M. 16-278A—8¾ x 10½—1700 BHP-—720 RPM. Unit includes control panel & switches—excitation sets—aux. lighting generator driven by GM 2-71 2-cyl. 4½ x 5 engine at 1200 RPM. Generator is 120 VDC. Also included are silencers and mufflers.

# ALL MOUNTED ON FLATCAR WITH STANDARD TRUCKS AND WHEELS-561/2" GAUGE

Has air, water and oil tanks — starting air compressor—all on same car and interconnected. Entire unit was fabricated by Navy for Navy Yard use. Total weight 120,000 lbs. Shipping Dimensions: 40' long—9'4" wide—15' high. Car has steel wheels and can be certified to go over the road. UNIT CAN BE EASILY REMOVED FROM FLATCAR AND PLACED ON VESSE! ON VESSEL

## THE BOSTON METALS COMPANY

313 E. Baltimore St. (301)



New 120,000 DWT Graving Dock just completed and in operation

THE NOW ACTION ...

3,500 Ton Floating Dock 28,000 DWT Graving Dock THE COMPLETE ACTION ...

Complete Shipyard Services, including Ship Repair, Underwater Cleaning, Engineering Accomplished by Skilled Dutch Craftmanship



# CURACAO DRYDOCK COMPANY INC.

P.O. Box 153

Curacao, Netherlands Antilles—Cables: SHIPYARD CURACAO

Phone 37200



U.S. General Agents

PHS VAN OMMEREN SHIPPING (U.S.A.) INC.


11 Broadway

N. Y., N. Y. 10004

(212) 425-5665



# The most modern and practical drydocking and transfer system in the world



With more than **70 Syncrolifts** in **32 countries**, Pearlson Engineering Co. in twelve years has become the world's foremost designer and builder of marine elevator drydocks. For you, that means maximum experience.

The fastest, most economical method to drydock and transfer vessels known, Syncrolift produces significant savings in man-hours of operation and maintenance. Many shipyards report drydocking as many as 500 vessels per year with one Syncrolift elevator

and transfer system. For you, that means maximum efficiency and economy.

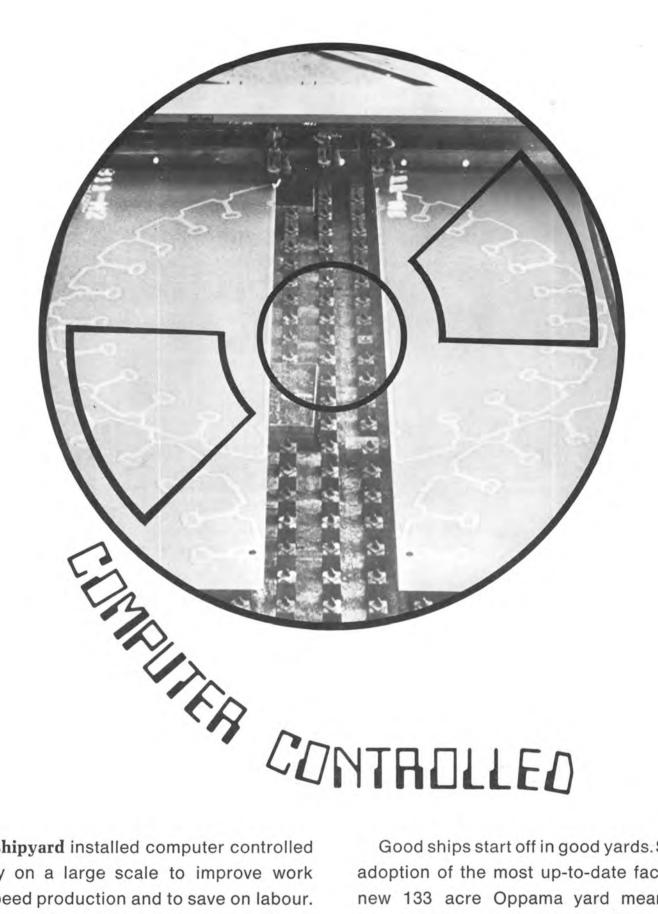
The shape of your shipyard doesn't matter to Syncrolift, which has been installed in yards of virtually every size

LLOYD'S AND AMERICAN BUREAU OF SHIPPING CERTIFICATION AVAILABLE

For more facts, a proposal or cost estimate, contact:

# PEARLSON ENGINEERING CO. INC.

P. O. BOX 8 / MIAMI, FLORIDA 33156 PHONE (305) 271-5721 / TELEX 051-9340 CABLE SYNCROLIFT and configuration. Lifting and transfer capacity is up to 60,000 tons deadweight, and vessels can be end- or side-transferred. Syncrolift sectional platforms have been made to allow for operation of part or the entire platform. Most Syncrolifts are designed for expansion and many have already been increased in size and capacity. Further, Syncrolift offers unlimited vertical travel, adapting to any tidal situation. For you, that means maximum versatility.



Oppama shipyard installed computer controlled machinery on a large scale to improve work quality, speed production and to save on labour.

This NC cutting machine, for example, is equipped with four torch blocks that cut round or angular shapes in one stroke. A multiple plate-cutting machine with ten cutting torches cuts or bores holes in ten different workpieces at one time.

These and other NC machines reduce manhours in mold-loft work and produce highly precise material for use in the subassembly shops.

Good ships start off in good yards. Sumitomo's adoption of the most up-to-date facilities in its new 133 acre Oppama yard means you get workmanship, performance and scheduling that's better than ever before.



**Head Office:** 

2-1, Ohtemachi 2-chome, Chiyoda-ku, Tokyo, Japan Telex: J22264 Cable: SUMIJUKI TOKYO

Oppama Shipyard: 19, Natsushima-cho, Yokosuka-shi, Kanagawa, Japan Telex: 3852-408 Cable: SUMIJUKI OPPAMA

London Office:

35, New Broad Street, London, EC2M 1NH, England Telex: 886450 Cable: SUMIJUKI LONDON EC2M 1NH New York Office: 17 Battery Place, New York, N.Y. 10004, U.S.A.

Telex: 232699, 422145 Cable: SUMIJUKI NEWYORK